# Fundamental Symmetries and Symmetry Violations from High-resolution Spectroscopy

## **Martin Quack**

Laboratorium für Physikalische Chemie, ETH Zürich, Zürich, Switzerland, martin@quack.ch

#### 1 INTRODUCTION

Where is the wisdom lost in knowledge, where is the knowledge, lost in information? T. S. Eliot in "The Rock" (as cited in Quack 2010)

Modern high-resolution molecular spectroscopy is often characterized by a large amount of information contained in line positions and intensities, often many thousands of lines in the spectrum of a single molecule. Even though summarized in tables of "spectroscopic constants" of a relevant effective molecular hamiltonian, such tables often have a repelling effect on the reader interested in the fundamental physics of molecules.

However, in the history of spectroscopy, there have been times where it contributed in basic simplicity to our fundamental understanding of chemistry and physics. Relating spectral lines to the chemical elements as done by Bunsen and Kirchhoff (1860) provides one example, leading also to the astrophysical discovery of Helium in the sun by Lockyer and Janssen; the analysis of the spectrum of the blackbody by Planck (1900) and of the spectrum of hydrogen in terms of the "old" quantum theory by Bohr (1913) are further examples. (see Merkt and Quack 2011: Molecular Quantum Mechanics and Molecular Spectra, Molecular Symmetry, and Interaction of Matter with Radiation, this handbook for some of the history).

More recently, the spectroscopic discovery of the Lamb shift has contributed importantly to the development of quantum electrodynamics after about the 1940s. The discovery of the spectrum of the cosmic background radiation in the microwave region corresponding to a blackbody emission at 2.7 K has led to an important clue on the origin of the universe in the big bang.

During the last five decades, it would appear, however, that new advances in fundamental physics resulted mostly from work in high-energy physics (with energies MeV and GeV, TeV, and beyond). The knowledge gained has been encoded in the famous "Standard Model of Particle Physics" (SMPP).

Today, "low-energy physics" such as molecular spectroscopy (with energies eV, meV, and below) would mostly help to fill in details into the grand picture or be useful in various applications. As we discuss in this article, however, when the fundamental symmetries of physics and their violations are considered, spectroscopy may take its place in fundamental science again. We argue in Section 2 that the most profound insights and expansion of knowledge arises, indeed, from such symmetry violations, which open a completely new window on the previously fundamentally unknown. In that sense, the study of such symmetry violations contributes to the "wisdom" of physics in concordance with the motto of the article.

We concentrate on the discrete symmetries relating to the fundamental structure of space, time, and matter, and we illustrate many of the fundamental concepts with the example of space inversion symmetry related to parity conservation (parity symmetry P) and its violation, as it is one aspect of these symmetry violations that is easily grasped with the concepts of molecular spectroscopy and where currently great advances are being made in this context (Sections 3 and 4). However, we also discuss other concepts such as time-reversal symmetry (T) and beyond, even CPT symmetry (Sections 2 and 8).

*Handbook of High-resolution Spectroscopy*. Edited by Martin Quack and Frédéric Merkt. © 2011 John Wiley & Sons, Ltd. ISBN: 978-0-470-74959-3.

**Table 1** Summary of currently known elementary (pointlike) particles with their approximate masses and their charges Q in multiples of the elementary charge (Groom *et al.* 2000, Perkins 2000).

	Standard mo	odel of particle physics:	particles	
	Le	eptons ( $S = \hbar/2$ , fermion	ns)	
Mass $m/(\text{GeVc}^{-2})$	$<2 \times 10^{-9}$	$^{\nu_{\mu}}$ $^{<2} \times 10^{-4}$	$<2\times10^{-2}$	Q = 0 e
Mass $m/(\text{GeVc}^{-2})$	$e^{-}$ 5 × 10 <sup>-4</sup>	$\mu^-$ 0.1	τ <sup>-</sup> 1.8	Q = -1 e
	Q	uarks ( $S = \hbar/2$ , fermior	ns)	
Mass $m/(\text{GeVc}^{-2})$	$u_1, u_2, u_3$ $5 \times 10^{-3}$	$c_1, c_2, c_3$ 1.3	$t_1, t_2, t_3$ 174	Q = (2/3) e
Mass $m/(\text{GeVc}^{-2})$	$\begin{array}{c} d_1, d_2, d_3 \\ 10^{-2} \end{array}$	$s_1, s_2, s_3$ 0.2	$b_1, b_2, b_3$ 4.3	Q = -(1/3) e

The essence of experimental data from high-energy physics can be accounted for by these particles. To each particle, one has an antiparticle of opposite charge (not listed here (Schopper 1999), after Quack and Stohner (2005), see also Quack (2006) and CERN reference cited therein). The recent observations of neutrino oscillations indicate that also  $m(\nu_{\tau}, \nu_{\mu})c^2 < 2eV$ .

#### 1.1 General Aspects

This article deals with the fundamental symmetries and symmetry violations as studied by high-resolution spectroscopy, in particular, molecular spectroscopy, with some brief remarks also on atomic and nuclear spectroscopy. Indeed, this may be one of the most fundamental applications of spectroscopy. It is an area of atomic and molecular spectroscopy, where results from high-energy and low-energy physics and molecular spectroscopy meet. We stress, on the one hand, the conceptual foundations and, on the other hand, the current status of the field, which has recently gained much momentum from new developments in theory and experimental spectroscopy.

Our article is largely based on two previous publications, which resulted from lectures, and are not easily accessible

(Quack 1999, 2006). We also draw attention to some earlier reviews (Quack 1983a, 1989b, 1993a,b, 1995d) and three recent reviews of the particular aspect of parity violation in chiral molecules, which is of current interest (Quack 2002, Quack and Stohner 2005, Quack *et al.* 2008).

To start with, it may be useful to consider fundamental forces as they are dealt with in the current "Standard Model" of physics. Tables 1 and 2 summarize the modern view of the elementary particles and the origin of the fundamental interactions (Amsler *et al.* 2008; Quack and Stohner 2005; Quack 2006). According to this, all forces are mediated by certain field particles. For instance, the electromagnetic force, which is included in the "Dirac–Schrödinger-like" ordinary quantum chemistry, leads to the Coulomb repulsion, say, between two electrons in a molecule by exchange of virtual photons. If we do not

Table 2 Summary of interactions and field particles (after Quack and Stohner (2005), see also Quack (2006)).

		Interactions and field	particles			
	Strong	Electromagnetic	Weak	Gravitation		
	SU(3)	SU(2	SU(2) ⊗ U(1)			
Relative Strength	1	1/137	≈10 <sup>-5</sup>	≈10 <sup>-38</sup>		
Range	0.1-1  fm	$(\infty)$	<0.1 fm	$(\infty)$		
Gauge bosons $(S = 1\hbar)$ (except graviton)	Gluons $g_1 - g_8$	Photon γ	$W^\pm,Z^0$	(Still hypothetical), (graviton $G, S = 2\hbar$ )		
Mass $m/(\text{GeVc}^{-2})$	$< 10^{-2}$	$<10^{-24}$	≈80, ≈91			
Acting on particles	Hadrons	Charged	Hadrons, leptons	All		
Important in	Atomic nucleus	Atoms and molecules	Radioactive $\beta$ -decay (neutrons), chiral molecules	Sun, planets, space craft, etc.		

"see" the exchange of the field particles, we will observe only the motion of the electrons resulting from the transfer of momentum in "throwing" the field particles, and we could interpret this as resulting from a repulsive "force" between the two electrons (see the graphical representation in Quack (2006), adapted from the CERN Website). The Coulomb force with the 1/r potential energy law is of long range. The other forces arise similarly. The strong force with very short range (0.1-1 fm) mediated by the gluons is important in nuclear physics but has only indirect influence in chemistry, for which it provides the properties of the nuclei, which enter as parameters in chemistry; otherwise, there is usually no need to retain the strong force explicitly in chemistry. The weak force, on the other hand, is mediated by the  $W^{\pm}$  and  $Z^{0}$  bosons of very high mass (80–90 Da, of the order of the mass of a bromine nucleus) and short lifetime (0.26 ys =  $0.26 \times 10^{-24}$  s). This force is thus very weak and of very short range (<0.1 fm) and one might, therefore, think that similar to the even weaker gravitational force (mediated by the still hypothetical graviton of spin 2), it should not contribute significantly to the forces between the particles in molecules (nuclei and electrons). Nevertheless, the weak force, in spite of its short range, becomes effective in molecules, when the electrons penetrate the nucleus, and then it leads only to a very small perturbation on the molecular dynamics, which ordinarily might be neglected completely. However, symmetry violations now become important and we illustrate this again with the weak force in molecular physics and spectroscopy.

## 1.2 The Example of Parity Violation in Molecular Physics

It turns out that because of the different symmetry groups of the electromagnetic and the electroweak hamiltonians, a fundamentally important new aspect arises in the dynamics of chiral molecules, which we, therefore, have added in Table 2 as compared to the similar table from CERN website, where this was not originally included (see Quack 2006). Indeed, the electromagnetic hamiltonian commutes with the space inversion or parity operator  $\hat{P}$ :

$$\hat{P}\hat{H} = \hat{H}\hat{P} \tag{1}$$

which leads to the consequence that in chiral molecules the delocalized energy eigenstates  $\chi_+$  and  $\chi_-$  have a well-defined parity and the localized handed states  $\lambda$  and  $\rho$  of chiral molecules have exactly the same energy by symmetry (Section 2). Therefore, one can also say that the reaction enthalpy  $\Delta_R H_0^{\bullet}$  for the stereomutation reaction (2) between R- and S-enantiomers of a chiral molecule would be exactly zero by symmetry ( $\Delta_R H_0^{\bullet} \equiv 0$ ), a fact already

noted originally by van't Hoff (1887):

$$R \stackrel{\longrightarrow}{\longleftarrow} S$$

$$\Delta_{\rm R} H_0^{\circ} = 0$$
 (van't Hoff) or  $\Delta_{\rm R} H_0^{\circ} = \Delta_{\rm pv} E \cdot N_{\rm A}$  (today)

Today, we know that the electroweak hamiltonian does not commute with  $\hat{P}$ 

$$\hat{P}\hat{H}_{\text{ew}} \neq \hat{H}_{\text{ew}}\hat{P} \tag{3}$$

and therefore parity is violated, leading to a small, but nonzero, parity-violating energy difference  $\Delta_{\rm pv}E$  between enantiomers and thus  $\Delta_{\rm R}H_0^{\rm ep}\neq 0$  (for example, about  $10^{-11}\,{\rm J\,mol^{-1}}$  for a molecule like CHFClBr (Quack and Stohner 2000b)). We discuss in Section 2 in more detail, the circumstances under which such small effects lead to observable results dominating the quantum dynamics of chiral molecules.

This symmetry violation in chiral molecules is, indeed, the key concept, which leads to an interesting interaction between high-energy physics and molecular physics and chemistry, and also biochemistry (Quack 1989b, 2002). It results in the following three statements, which may at first perhaps seem surprising:

- 1. The new physics arising from the discovery of parity violation (Lee and Yang 1956, Wu *et al.* 1957, Garwin *et al.* 1957, Friedman and Telegdi 1957) and the consequent electroweak theory in the SMPP (Glashow 1961, Weinberg 1967, Salam 1968, Veltman 2000, 't Hooft 2000) leads to the prediction of fundamental new effects in the dynamics of chiral molecules and thus in the realm of chemistry and molecular spectroscopy.
- Molecular parity violation as encoded in equations (2) and (3) has possibly (but not necessarily) important consequences for the evolution of biomolecular homochirality in the evolution of life (Quack 1989b, 2002, 2006, Yamagata 1966, Rein 1974).
- 3. Possible experiments on molecular parity violation open a new window to look at fundamental aspects of the standard model of high-energy physics, and thus molecular physics might contribute to our understanding of the fundamental laws relevant to high-energy physics. Indeed, going beyond parity violation and the standard model, molecular chirality may provide a new look at time-reversal symmetry and its violation, in fact the nature of time as well as *CPT* symmetry (Quack 1993a, 1994b, 1995b,c,d, 1999, 2002, 2003).

While successful experiments are not yet available, there has been substantial recent progress in theory, which makes experiments promising.

#### 1.3 Recent Developments in Electroweak Quantum Chemistry with Parity Violation

It turns out that new developments in electroweak quantum chemistry have interesting lessons to tell. A brief history of electroweak quantum chemistry is quickly outlined. After the discovery of parity violation in 1956-1957 (Lee and Yang 1956, Wu et al. 1957, Garwin et al. 1957, Friedman and Telegdi 1957), it took about a decade until the possible consequences for chemistry and biology were pointed out by Yamagata (1966). While his numerical estimates were wrong by many orders of magnitude (as also a later estimate (Garay and Hrasko 1975)) and even some of Yamagata's qualitative reasonings were flawed (see Quack 2002), the relationship between parity violation in high-energy physics and the molecular physics of chirality was thus established and repeatedly discussed qualitatively in the 1970s (Rein 1974, Letokhov 1975, Kompanets et al. 1976, Arimondo et al. 1977, Keszthelyi 1977a,b, Zeldovich et al. 1977, Harris and Stodolsky 1978).

The first quantitative calculations on molecular parity violation were carried out following the work of Hegström, Rein and Sandars (Rein et al. 1979, Hegström et al. 1980) and Mason and Tranter in the 1980s (Mason and Tranter 1983a,b, 1984, Mason 1984, Tranter 1985a,b,c,d, Barra et al. 1986, 1987, 1988, Kondepudi 1987, MacDermott et al. 1987, Wiesenfeld 1988, Jungwirth et al. 1989, MacDermott and Tranter 1989a,b, Kikuchi and Wang 1990, Kikuchi et al. 1990, Chela-Flores 1991, Salam 1991, 1992, Kikuchi and Kiyonaga 1994). Some far reaching conclusions about consequences for biomolecular homochirality were drawn from some of these early calculations, but we know now that none of these early calculations prior to 1995

can be relied on (nor can one retain their conclusions), as they were often incorrect even by orders of magnitude.

Indeed, in 1995 we carefully reinvestigated the calculations of parity-violating energies in molecules and discovered, surprising to many at the time, that an improved theoretical treatment leads to an increase in calculated parity-violating energies by about 2 orders of magnitude in the benchmark molecules H<sub>2</sub>O<sub>2</sub> and H<sub>2</sub>S<sub>2</sub> (Bakasov et al. 1996, 1998a). This discovery triggered substantial further theoretical (Quack and Stohner 2000a,b, Quack 1999, 2002, Bakasov et al. 1997, Bakasov and Quack 1999, Berger and Quack 2000a,b, Lazzeretti and Zanasi 1997, Zanasi and Lazzeretti 1998, Laerdahl and Schwerdtfeger 1999, Gottselig et al. 2001, Berger et al. 2000, 2001, Laerdahl et al. 2000a,b, Hennum et al. 2002, Quack and Stohner 2001) and experimental activity and suggestions (Beil et al. 1994, Bauder et al. 1997, Hollenstein et al. 1997, Daussy 1999, Daussy et al. 1999, Crassous and Collet 2000, Pepper et al. 1995, Quack 1994a, Berger 2003, Lahamer et al. 2000, Buschmann et al. 2000, Frank et al. 2001). The new theoretical results from Bakasov et al. (1996) were rather quickly confirmed in independent calculations from several research groups as summarized in Table 3. While the earlier overoptimistic conclusions on the selection of biomolecular homochirality had to be revised (Quack 2002), our work has led to a completely new and much more optimistic outlook on the possibility of doing successful spectroscopic experiments, which are now underway in our own group as well as in other groups (Beil et al. 1994, Bauder et al. 1997, Hollenstein et al. 1997, Daussy 1999, Daussy et al. 1999, Crassous and Collet 2000, Pepper et al. 1995, Quack 1994a, Berger 2003, Lahamer et al. 2000). Although no

**Table 3** Parity-violating energy differences  $\Delta_{pv}H_0^{e} = \Delta_t H_0^{e}(M) - \Delta_t H_0^{e}(P)$  for  $H_2O_2$ ,  $H_2S_2$ , and  $Cl_2S_2$  at the geometries of the P and M enantiomers indicated (close to but not exactly equilibrium geometries, chosen for intercomparison of different results).

Molecule	Method	References	$\Delta_{\rm pv} H_0^{\circ} / (10^{-12} \ { m J  mol^{-1}})$
H <sub>2</sub> O <sub>2</sub>	SDE-RHF 6-31G	Mason and Tranter (1984)	-0.0036
2 2	CIS-RHF 6-31G	Bakasov <i>et al.</i> (1996, 1998a, 1999), Bakasov and Quack (1999)	-0.60
	TDA 6-31G	Lazzeretti and Zanasi (1997), Zanasi and Lazzeretti (1998)	-0.84
	DHF	Laerdahl and Schwerdtfeger (1999)	-0.44
	CASSF-LR/cc-pVTZ	Berger and Quack (2000b)	-0.41
$H_2S_2$	SDE-RHF 6-31G	Mason (1984)	0.24
	TDA 4.31G	Lazzeretti and Zanasi (1997), Zanasi and Lazzeretti (1998) (scaled 75%, (Bakasov and Quack 1999))	14.4
	CIS-RHF 6-31G	Bakasov et al. (1998a, 1999), Bakasov and Quack (1999)	22.5
	MC-LR RPA/aug-cc-pVTZ	Gottselig et al. (2001)	22.4
	DHF	Laerdahl and Schwerdtfeger (1999)	33.5
$Cl_2S_2$	MC-LR RPA/aug-cc-pVTZ	Berger et al. (2001)	-15.4

The geometry parameters used were  $r_{\rm OO}=149\,\mathrm{pm}$ ,  $r_{\rm OH}=97\,\mathrm{pm}$ ,  $\alpha_{\rm OOH}=100^\circ$ ,  $\tau_{\rm HOOH}=90^\circ$  for  $\rm H_2O_2$ ;  $r_{\rm SS}=205.5\,\mathrm{pm}$ ,  $r_{\rm SH}=135.2\,\mathrm{pm}$ ,  $\alpha_{\rm SSH}=92^\circ$ ,  $\tau_{\rm HSSH}=92^\circ$  for  $\rm H_2S_2$ ; and  $r_{\rm SS}=194.7\,\mathrm{pm}$ ,  $r_{\rm SCI}=205.2\,\mathrm{pm}$ ,  $\alpha_{\rm SSCI}=107.55^\circ$ ,  $\tau_{\rm CISSCI}=85.12^\circ$  for  $\rm Cl_2S_2$  (see also Quack and Stohner (2005) and references cited therein).

successful experiment has as yet been reported, one can expect such results in the relatively near future.

#### 1.4 Outline of the Article

The outline of the remainder of this article is as follows. In section 2 fundamental symmetries of physics leading to the conceptual foundations of various types of symmetry breaking are discussed. We discuss the related opinions or "communities of belief" for the physical-chemical dynamics of chirality, for the selection of biomolecular homochirality, and for irreversibility, which are conceptually closely related because of the relationship between parity symmetry P and time-reversal symmetry T. We then introduce the foundations of electroweak quantum chemistry in Section 3, allowing us to calculate  $\Delta_{pv}E$ in chiral molecules. This leads to the concepts for current experiments discussed in Section 4. In section 5, we discuss time-dependent processes and the hierarchy of timescales resulting from breaking approximate symmetries. Section 6 deals with approximate conservation and breaking of nuclear spin symmetry in molecules, relating this to densities of states as discussed in Section 7. We conclude in Section 8 with an outlook on time-reversal symmetry breaking and the role of stereochemistry for future experiments on the foundations of CPT symmetry and the ultimate nature of irreversibility. In part of this, we follow an earlier review (in German (Quack 1999), see also Quack (1989b, 1995b, 2002, 2004a,b, 2006). We also draw attention to recent reviews (Quack and Stohner 2005, Berger 2004) as well as to a publication by Bakasov et al. (1998a) and an earlier review by Janoschek (1991) with many further references (see Quack 2001, 2003). We do not aim to be encyclopedic here, but rather to provide a conceptual summary.

## 2 FUNDAMENTAL SYMMETRIES OF PHYSICS AND THE VIOLATION OF PARITY AND TIME-REVERSAL SYMMETRY IN MOLECULES

## 2.1 Fundamental Symmetries in Molecular Physics

There are thus two types of Cartesian coordinate systems, which are called "right-handed" and "left-handed" systems. The difference between the two is familiar to every physicist and engineer. It is interesting that an absolute geometric definition of the right or left handedness is impossible, only the relationship of opposition between the two can be defined.

(Einstein 1922)<sup>a</sup>

We address here the fundamental symmetries of physics and how they can be investigated by molecular physics, in particular, molecular spectroscopy (Quack 2001, 2003, 2006). The following symmetry operations leave a molecular hamiltonian invariant within the framework of traditional quantum chemical dynamics including only the electromagnetic interaction and considering the isolated system (Quack 1977, 1983a, 1995b, 1999, 2006):

- 1. translation in space;
- 2. translation in time;
- 3. rotation in space;
- 4. inversion of all particle coordinates at the origin (parity operation P or  $E^*$ );
- 5. "time reversal" or the reversal of all particle momenta and spins (operation *T* for time reversal);
- 6. permutation of indices of identical particles (for instance, identical nuclei and electrons); and
- 7. the replacement of all particles by their corresponding antiparticles (operation *C* for "charge conjugation", for instance, replacing electrons by positrons, protons by antiprotons, etc.).

These symmetry operations form the symmetry group of the molecular hamiltonian. They are our "seven pillars of wisdom". It is well known following the early work of Noether (1918) and even earlier work of Jacobi (1866) that in connection to an exact symmetry we have a corresponding exact conservation law. For instance, 1. leads to momentum conservation, 2. to energy conservation, 3. to angular momentum conservation (Zare 1988), and 4. to parity conservation, that is, the conservation of the quantum number parity, which describes the symmetry (even or odd; positive or negative) of the wavefunction under reflection at the origin (Wigner 1959). Another interesting observation is that an exact symmetry and conservation law leads to a fundamentally nonobservable property of nature (see the discussion in Lee (1988) and Quack (1989b, 1993a, 1999, 2002)). For example, P corresponds to the fundamentally nonobservable property of the left- or right-handedness of space. This implies that it would be fundamentally impossible to say what is a left- or a right-handed coordinate system or an R or S enantiomeric molecular structure, only the opposition of "left" and "right" would have a meaning.

While the relationship between symmetries and conservation laws is a common textbook subject, the resulting "nonobservability" is less widely appreciated. This consequence of an exact symmetry and conservation law is mentioned in an early citation at beginning of this section (Einstein 1922), when it was believed that the space inversion symmetry was an exact (and unquestioned) property of nature, similar to the other symmetries. It implies that in the presence of such a symmetry, there is a fundamental property of nature that we cannot know for fundamental

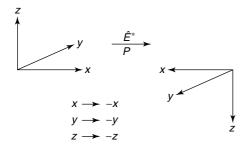


Figure 1 Right-handed (left) and left-handed coordinate systems (right) connected by space inversion symmetry. [Reproduced after Figure 1 of Quack (2002) by permission.]

reasons: it is hidden to us by a veil because of the conservation law. This makes it very important to find an experimental violation of that exact symmetry: The veil is removed and we then find an experimental window to observe this property of nature, which was completely hidden to us before we observed the symmetry violation. In this sense, observations of symmetry violations and violations of conservation laws are among the most fundamental observations in the natural sciences. The basic concepts have a long history and can be traced back to Kant (1783), Einstein (1922), Lee (1988), and our discussion of molecular chirality and the violation of parity conservation and time-reversal symmetries in that context (Quack 1989b, 1993a, 1995d, 1999, 2003). However, it has not become widely appreciated textbook knowledge yet (see also Oka 2011: Orders of Magnitude and Symmetry in Molecular Spectroscopy, this handbook). Much historical material can be found in the books by Mainzer (1988, 2005).

Before continuing the basic discussions of the concepts, we illustrate here the simple group operations and corresponding invariances. Figure 1 shows the left- and righthanded coordinate systems as referred to in the citation of Einstein. The symmetry operation (4) of space inversion corresponds to replacing the coordinates  $x \to -x$ ,  $y \rightarrow -y$ ,  $z \rightarrow -z$  for every particle (electrons and nuclei) in the molecule (or other quantum system); this transformation is shown in the figure. The two coordinate systems are also called left-handed and right-handed coordinate systems, this nomenclature being subject to some criticism, left or right handedness being usually a property attributed to human beings according to their preference of using their left or right hands in their actions, say handwriting, and obviously this is not a property of coordinate systems. We use "handedness" of coordinate systems following common usage without paying attention to such subtleties, but being aware of them. (The original citation from Einstein using German was of "left system" and "right system", avoiding the word "handed".) When one rotates the inverted axis system on the right-hand side of Figure 1 by 180° around the x-axis, such that z again points to the top, one gets a

**Table 4** Character table for the inversion (reflection) group  $S^*$ .

Species $(\Gamma(S^*))$	Cla	$\operatorname{ass}(Q)$
	E	$E^*(P)$
$\overline{A^+}$	1	1
$A^-$	1	-1

picture of the original "right-handed" coordinate system on the left as it would appear in a mirror. Thus, mirror reflection also transforms the "handedness" of an object and this is the most commonly used representation for enantiomers of chiral molecules as "mirror image isomers". Since the rotation in space by 180° is just one of the infinitely many symmetry operations under item (3) at the start of this section, the combined operation obviously also leads to a corresponding invariance. We make use only of operation (4) at present.

The symmetry group  $S^*$  of space inversion is extremely simple and has just two operations  $(E, E^* \text{ or } E, P)$ with two irreducible representations A<sup>+</sup> and A<sup>-</sup> shown in Table 4 (see also Merkt and Quack 2011: Molecular Quantum Mechanics and Molecular Spectra, Molecular Symmetry, and Interaction of Matter with Radiation, this handbook).

The conserved quantity under time evolution is the quantum number parity corresponding to the irreducible representation A+ or A-, which we label here as + and - as to whether the eigenvalue under the "parity" or space inversion operation  $\hat{P}$  (or in different nomenclature  $\hat{E}^*$ (see also Stohner and Quack 2011: Conventions, Symbols, Quantities, Units and Constants for High-resolution **Molecular Spectroscopy**, this handbook)) is +1 or -1, i.e.,

$$\hat{P}\Psi_k = (+1)\Psi_k \tag{4}$$

for states of positive parity  $(A^+)$  and

$$\hat{P}\Psi_i = (-1)\Psi_i \tag{5}$$

for states of negative parity (A<sup>-</sup>). "Parity conservation" implies that a state of initial parity +1 (species A<sup>+</sup>) will retain this parity under time evolution of the isolated system, even if the system is not in an energy eigenstate (i.e., the time evolution can be nontrivial). Parity is a constant of the motion, if the symmetry is exact.

Yet another way to look at this aspect of an exact symmetry is that it would be impossible to communicate by a coded message (without sending a chiral example) to a distant civilization that we as human beings are made (mostly) of S (or L)-amino acids and not of their R (or D) enantiomers; see Section 2.4 and Quack (1999, 2002). This impossibility of such a communication is removed, if the exact symmetry is invalid, "broken de lege" as we shall see below.

This again has found discussion, sometimes under the name *Ozma problem* (Gardner and Mackey 1964). With parity violation, this communication problem could, in principle, be solved by simply communicating to the distant extraterrestrials that we are made of the amino acid with the lower ground-state energy, if we have determined a particular L-amino acid to be in fact the more stable enantiomer, experimentally.

Today, we know from nuclear and high-energy physics that P, C, and T are individually all violated, as is also the combination CP. Only the combined operation CPT remains an exact symmetry in the current "standard model" (Quack 1977, 1983a, 1999, 2001, 2003, 2006, Lee 1988, Gabrielse et al. 1995, Zimmermann and Hänsch 1993, Amoretti et al. 2002, Kobayashi and Maskawa 1973, Abe et al. 2001). Parity violation is in fact abundant in a variety of contexts in nuclear and atomic physics (Wu et al. 1957, Garwin et al. 1957, Friedman and Telegdi 1957, Bouchiat and Bouchiat 1974, Bennett and Wieman 1999). CP violation was originally observed only in the K-meson decays (Christenson et al. 1964), but is now also found in the B-Meson system (Abe et al. 2001) and direct T-violation has been established in 1995 after it had already been inferred from the earlier CP violation experiments (Adler et al. 1995). We have speculated on several occasions that, in principle, all the discrete symmetries might be violated ultimately in molecular physics (see Quack (1993b, 1994b, 1995b, 1999, 2003, 2004a,b), where also some tests for such symmetry violations are cited). We shall, however, now discuss first in more detail the fundamental concepts of symmetry violations and symmetry breakings, starting out with the easy-to-grasp concepts for parity violation. We return to the fundamental *CPT* symmetry and the remaining fundamentally unknown properties of nature at the end of this article.

# 2.2 Concepts of Symmetry Breaking—Spontaneous, De facto, De lege—in Relation to Molecular Chirality

Having emphasized the importance of symmetry breaking for our understanding of nature, it is important to define and distinguish different types of such symmetry breaking.

Three basic concepts of symmetry breaking should be distinguished (Quack 1989b) and we illustrate this again with space inversion symmetry and chirality, indeed with a chiral molecular example such as  $H_2O_2$  (Figure 2). This molecule is nonplanar, bent, in its equilibrium geometry, and an accurate full dimensional potential hypersurface has been formulated for its spectroscopy and reaction dynamics (Kuhn *et al.* 1999).

In a simplified manner, the stereomutation reaction (2) interconverting the two enantiomers can be considered as a one-dimensional torsional internal rotation about an angle  $\alpha$  indicated in the figure. One has two barriers to this motion,

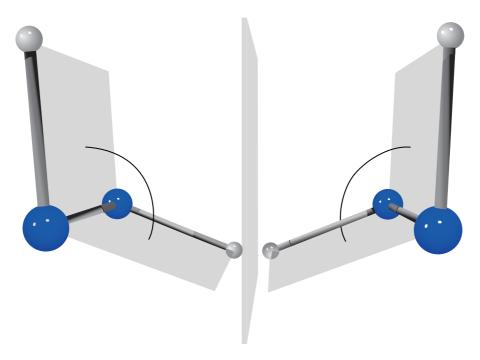
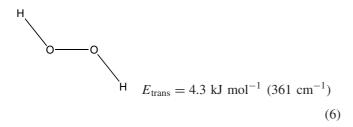
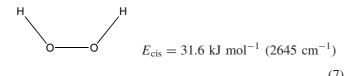


Figure 2 The  $H_2O_2$  molecule in its enantiomeric mirror image forms at the equilibrium geometry. The angle between the two planes indicated is  $\alpha$ . [Reproduced from Quack (1999) by permission.]

a low one in the planar trans form



and a much higher one in the planar cis structure



Thus, we represent the dynamics of stereomutation in a simplified manner as the motion of a reduced mass point in a one-dimensional double-minimum potential considering here only the lower barrier explicitly (Figure 3a), even though the true dynamics correspond to a six-dimensional motion. Indeed, Figure 3(a) corresponds to a standard text-book representation of this type of tunneling stereomutation dynamics. In principle, with parity conservation (equation 1), the eigenstates are delocalized states of positive  $(\chi_+)$  and negative parity  $(-\chi_-)$ , which show the symmetry of the quantum mechanical problem (Figure 3c). In classical dynamics, there is also a symmetric state at the maximum of the potential in unstable equilibrium (Figure 3a).

In practice, in the chemistry of stable chiral molecules and similar problems in physics, one finds states that are

### Symmetry breaking and symmetry violation

Spontaneous: classical  $\rightarrow$  quantum

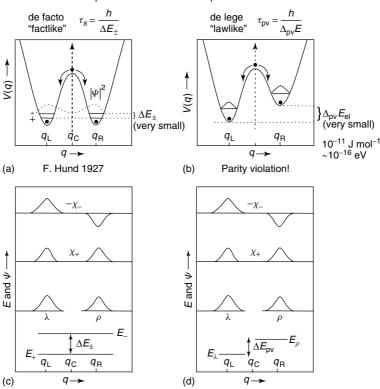


Figure 3 Scheme illustrating de facto and de lege symmetry breaking using the example of potentials V(q) including parity violation in chiral molecules. The eigenstates of positive (subscript plus signs) and negative (subscript minus signs) parity in the symmetric potential (a) result in a delocalized probability density  $|\Psi|^2$  as a function of the inversion coordinate q but with a possibility of de facto localization near the left-hand  $(q_L)$  and right-hand  $(q_R)$  minima. With parity violation, the potential is asymmetric (b) with localized eigenstates (at L or R). (c, d) Localized wavefunctions  $\lambda$  and  $\rho$  and delocalized wavefunctions of well-defined parity  $\chi_+$  and  $-\chi_-$ . In the symmetric case (c), the wavefunctions of well-defined parity  $\chi_+$  and  $-\chi_-$  are the eigenfunctions for the energies  $E_+$  and  $E_-$  (separated by  $\Delta E_\pm$ ). Time-dependent wavefunctions  $\lambda$  and  $\rho$  can be generated by superposition of  $\chi_+$  and  $-\chi_-$ . In the asymmetric case (d), the localized wavefunctions  $\lambda$  and  $\rho$  are eigenfunctions for the energies  $E_\lambda$  and  $E_\rho$  separated by  $\Delta_{\rm pv}E$ . Then the time-dependent wavefunctions of well-defined parity can be generated by superposition (see also Hund (1927a,b), Quack (1986, 1993a), Gottselig et al. (2001), and Quack (1999, 2006)). [After Quack et al. (2008) by permission.]

either left  $(\lambda, q_L)$  or right  $(\rho, q_R)$ , localized classically or quantum mechanically, which do not show the symmetries of the hamiltonian. The symmetry is said to be broken spontaneously in classical dynamics, where at low energy only one (either left or right) solution to the dynamics is possible. The symmetrical state would be impossible at any energy below the barrier maximum. This kind of spontaneous symmetry breaking is essentially a classical concept, which can, however, be extended to quantum mechanical systems with an infinite number of degrees of freedom (Primas 1981, Pfeifer 1983, Amann 1991). At low energies, below the barrier for interconversion, the symmetrical state showing the underlying symmetry of the dynamics is impossible in classical mechanics. This impossibility is the key aspect of spontaneous symmetry breaking as opposed to the other kinds of symmetry breaking.

In molecular quantum mechanics, however, the superposition principle guarantees that we also have the symmetric state of positive parity

$$\chi_{+} = \frac{1}{\sqrt{2}}(\lambda + \rho) \tag{8}$$

and the antisymmetric state of negative parity

$$-\chi_{-} = \frac{1}{\sqrt{2}}(\lambda - \rho) \tag{9}$$

These states are delocalized, right and left structures simultaneously. They correspond to the eigenstates of both the hamiltonian  $\hat{H}$  and parity  $\hat{P}$  operators in equation (1) for a parity-conserving hamiltonian. According to Hund (1926, 1927a,b), from the eigenstates, one can generate the initial condition of a localized state by superposition, either left

$$\lambda = \frac{1}{\sqrt{2}}(\chi_+ - \chi_-) \tag{10}$$

or right

$$\rho = \frac{1}{\sqrt{2}} (\chi_{+} + \chi_{-}) \tag{11}$$

The symmetry is now broken de facto by the chosen initial condition and these states show a time evolution following the time-dependent Schrödinger equation (Schrödinger 1926)

$$i\frac{h}{2\pi}\frac{\partial\Psi(q,t)}{\partial t} = \hat{H}\Psi(q,t) \tag{12}$$

with the solution

$$\Psi(q,t) = \sum_{k} c_k \varphi_k(q) \exp(-2\pi i E_k t/h)$$
 (13)

 $c_k$  are complex coefficients,  $\varphi_k(q)$  are coordinate-dependent eigenfunctions of  $\hat{H}$ , if  $\hat{H}$  is time independent, and the  $E_k$  are the energy eigenvalues in this special case.

For just two levels with energies  $E_+$  and  $E_-$  and  $\Delta E_\pm = E_- - E_+$  (Figure 3), the evolution reduces to

$$\Psi(q,t) = \frac{1}{\sqrt{2}} \exp(-2\pi i E_+ t)$$

$$\times \left[ \chi_+ + \chi_- \exp(-2\pi i \Delta E_\pm t/h) \right]$$
 (14)

The observable probability density

$$P(q,t) = \Psi(q,t)\Psi^*(q,t) = |\Psi|^2$$
  
=  $\frac{1}{2} |[\chi_+ + \chi_- \exp(-2\pi i \Delta E_{\pm} t/h)]|^2$  (15)

shows a period of motion

$$\tau_{\rm T} = \frac{h}{\Delta E_{+}} \tag{16}$$

and a stereomutation tunneling time from left to right (or the reverse), which is just half of this value:

$$\tau_{\lambda \longrightarrow \rho} = \frac{h}{2\Delta E_{\pm}} = \frac{1}{2c\Delta\tilde{\nu}} \tag{17}$$

With this kind of de facto *symmetry* breaking, the underlying symmetry of the problem is either visible from the time-averaged motion or in the symmetrical, delocalized, eigenstates, which are possible (even quite natural) states in quantum mechanics, in contrast to classical mechanics, where neither tunneling nor delocalization phenomena exist.

Table 5 shows stereomutation times for H<sub>2</sub>O<sub>2</sub> for different degrees of excitation (Fehrensen *et al.* 1999b, 2007) in various modes. It should be made clear that the times shown in Table 5 correspond to the full six-dimensional wavepacket motion, not to the simple one-dimensional textbook model (Fehrensen *et al.* 1999b, 2007, Luckhaus and Quack 2001). Full-dimensional quantum wavepackets have been derived by Fehrensen *et al.* (2007) and are reviewed in relation to the potential hypersurface by Marquardt and Quack 2011: Global Analytical Potential Energy Surfaces for High-resolution Molecular Spectroscopy and Reaction Dynamics, this handbook.

The times for stereomutation in  $H_2O_2$  are so short that one would not normally consider  $H_2O_2$  as an ordinary chiral molecule, although for short times it would be chiral.

If we now add to the hamiltonian the electroweak parity-violating part, this will add a small antisymmetric effective potential, as shown in Figure 4, for the cases of  $H_2O_2$  and  $H_2S_2$ . While these extra potentials should not naively be considered as Born–Oppenheimer-like potentials, it is true that, without these extra potentials, the molecular

**Table 5** Tunneling splittings  $\Delta \tilde{\nu}_T$  and stereomutation times  $\tau_{\lambda \to \rho}$  in H<sub>2</sub>O<sub>2</sub> in the ground state  $\nu_0$  and as a function of excitation of different fundamental vibrations  $\nu_1 - \nu_6$  (after Quack (1999), Fehrensen *et al.* (1999b, 2007), Luckhaus and Quack (2001)). The experimental result (column Exp.) is uncertain for  $\nu_2$  as indicated by the question mark. The column 6D gives the full-dimensional quantum result and the column RPH the result from a quasi-adiabatic channel reaction path hamiltonian approximation (Fehrensen *et al.* 1999a,b, 2007).

$\tilde{v}/(\mathrm{cm}^{-1})$	Fundamental mode	Exp.	$\frac{6D}{\Delta \tilde{\nu}_{\rm T}/({\rm cm}^{-1})}$	RPH	$ au_{\lambda  o  ho}(6D)/(\mathrm{ps})$
0	$\nu_0$	11.4	11.0	11.1	1.5
3609	$v_1$	8.2	7.4	7.4	2.0
1396	$\nu_2$	(2.4?)	6.1	5.0	2.7
866	$\nu_3$	12.0	11.1	10.8	1.5
255	$v_4$	116	118	120.0	0.14
3610	ν <sub>5</sub>	8.2	7.6	8.4	2.2
1265	$\nu_6$	20.5	20.8	21.8	0.8

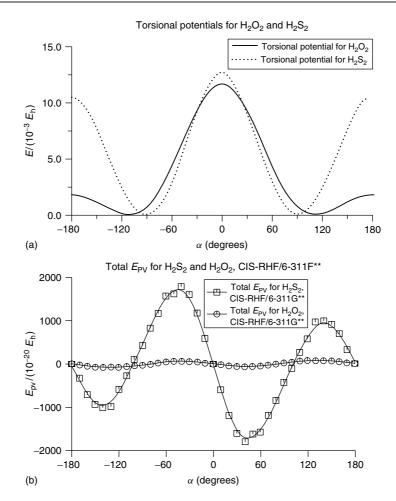


Figure 4 Parity-conserving and parity-violating potentials for  $H_2O_2$  and  $H_2S_2$ . [Reproduced after Bakasov and Quack (1999) by permission.]

hamiltonian (beyond the Born-Oppenheimer approximation and exact to all orders) shows exact inversion symmetry (effectively about the planar structures at  $180^{\circ}$  and  $0^{\circ}$  in Figure 4), whereas with the additional potentials the symmetry is broken de lege (from the Latin word "lex",

which means law), as in the fundamental natural law now there appears an asymmetry (we prefer de lege in the nomenclature for a law of nature, as the alternative de iure would refer to the man made conventional law, which is "ius" in Latin). Obviously, one of the minima will be slightly preferred and the explanation of the localized states as arising from a de lege symmetry breaking is fundamentally different from a situation with a de facto symmetry breaking. It turns out that the distinction has a quantitative aspect, related to the relative size of the tunneling splittings  $\Delta E_{\pm}$  within the hypothetical symmetrical potential and the parity-violating energy difference  $\Delta_{\rm pv} E$ , which is about twice the parity-violating potential at the left or right equilibrium geometry (in absolute magnitudes):

$$|\Delta_{pv}E| \simeq |E_{pv}(R) - E_{pv}(L)| = 2|E_{pv}(R)| = 2|E_{pv}(L)|$$
(18)

If one has

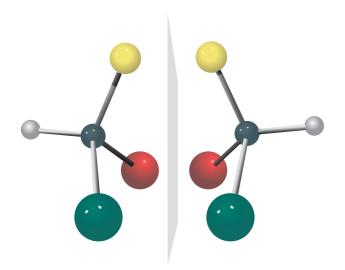
$$|\Delta E_{\pm}| \gg |\Delta_{\rm pv} E| \tag{19}$$

then the "de facto" symmetry breaking provides the proper explanation for the chiral molecule dynamics, whereas in the case with

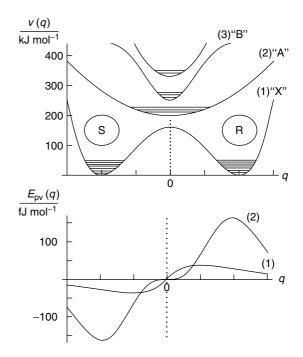
$$|\Delta_{\rm pv}E| \gg |\Delta E_{\pm}|$$
 (20)

the "de lege" symmetry breaking prevails. Comparing the numerical results for  $H_2O_2$  as shown in Table 3 and Figure 4 with the results in Table 5, it is obvious that the de facto symmetry breaking is a proper explanation for  $H_2O_2$  and parity violation is effectively irrelevant for the tunneling dynamics of  $H_2O_2$ . However,  $H_2O_2$  is also not a normal chiral molecule that has stable enantiomers. Indeed, the lifetime of enantiomers even at low energy is only about 1 ps, because of the very fast tunneling process.

If we consider the substituted methane derivatives, shown in Figure 5, as typical examples for stable chiral molecules,



**Figure 5** The enantiomeric mirror image isomers of CHFClBr.



**Figure 6** Schematic representation of parity-conserving and parity-violating potentials for ground and excited states. [Reproduced after Bakasov *et al.* (1998a) by permission.]

the situation is quite different. The corresponding parityconserving and parity-violating potentials are shown in Figure 6 schematically for chiral ground and some achiral excited electronic states. It turns out that in molecules such as CHFClBr with barriers to stereomutation of the order of 100-400 kJ mol<sup>-1</sup>, the tunneling would be completely suppressed by the parity-violating asymmetry and thus the de lege symmetry breaking is the correct explanation in this case. This is only an illustration of the conceptual subtleties arising in such a basic chemical question such as to the origin of molecular chirality. Indeed, the three cases of symmetry breaking, spontaneous, de facto, and de lege, are only three examples of several explanations put forward to interpret the physical chemical origin of chirality and summarized in our review of the topic in 1989 (Quack 1989b). Before this critical discussion, there existed essentially noninteracting "communities of belief" for explaining chirality, each of which had a selfconsistent set of explanations. We summarize these here in Section 2.3, as very similar situations arise in the discussion of biomolecular homochirality and irreversibility, which we discuss in turn thereafter.

A further subtlety may deserve discussion. Here, we have carefully distinguished the three concepts of symmetry breaking: spontaneous, de facto, and de lege, as was done by us before (Quack 1989b). Frequently, spontaneous symmetry breaking and de facto symmetry breaking are not distinguished, but lumped together under the single concept

of spontaneous symmetry breaking. This is, however, not quite correct as in fact they lead to observable, different consequences. In the classical concept of spontaneous symmetry breaking, it is *impossible* to generate a symmetrical (delocalized) state at energies below the barrier and this consequence has been proposed also with the quantum mechanical extension of spontaneous symmetry breaking (Pfeifer 1983, Amann 1991, Primas 1981). On the other hand, the quantum mechanical concept of de facto symmetry breaking allows for the generation of the symmetrical state even at low energies (below the barrier of the potential (Hund 1927a,b, Quack 1986).

This important difference again is well understood, but does not seem to be widely appreciated. Indeed, the three types of symmetry breaking lead to *three* fundamental hypotheses of the physical-chemical origin of molecular chirality, which are experimentally distinguishable: We discuss these (and others) in the following section.

## 2.3 Communities of Belief and Hypotheses for Molecular Chirality

As discussed in detail by Quack (1989b), we find in the scientific literature the following fundamental hypotheses for molecular chirality (or dissymmetry):

- 1. the classical structural hypothesis according to van't Hoff (1887) and Cahn *et al.* (1956, 1966) (a type of spontaneous symmetry breaking);
- 2. the hypothesis of quantum mechanical de facto symmetry breaking following Hund (1927a,b);
- 3. the hypothesis of chirality induced by the environment (collisions or other perturbations) (Simonius 1978, Harris and Stodolsky 1981);
- 4. the hypothesis of a superselection rule (another type of spontaneous symmetry breaking) (Primas 1981, Pfeifer 1983, Amann 1991); and
- the hypothesis of dominant de lege symmetry breaking because of molecular parity violation (Quack 1989b, 2002, Yamagata 1966, Rein 1974, Letokhov 1975).

We do not discuss details here but refer to Quack (1989b, 1999) for further discussion. The short summary of the current theoretical status would be, that, for molecules such as H<sub>2</sub>O<sub>2</sub> in the gas phase, hypothesis (2) is appropriate, whereas for CHFClBr, alanine, and similar stable chiral molecules parity violation according to hypothesis (5) dominates over the tunneling relevant in hypothesis (2) (see the explicit calculations on Cl<sub>2</sub>S<sub>2</sub> by Berger *et al.* (2001)). It is still not entirely clear under which circumstances hypotheses (3) and (4) might perhaps provide the most appropriate explanation. We have, however, pointed out that the questions can, in principle, be decided

by carefully designed experiments (Quack 1989b, 1993a, 1995b, 1999, 2004a), although the experiments are non-trivial and predict sometimes striking outcomes depending upon the hypothesis chosen, for instance, when unusual superposition states of enantiomers are considered (Quack 1995b).

Therefore, there remain some open questions, although we think that some of the questions have been resolved by now, at least theoretically, following the quantitative approaches described in Section 3. Today, one can find in larger audiences, almost always, a few proponents of every one of the "communities of belief"; thus, there remains cause for controversy, although the controversies are not usually made the subject of open debate. It is of historical interest that until our critical discussion in 1989 (Quack 1989b), the ambiguities in our understanding of the basis of molecular chirality were hardly appreciated and it remains of scientific interest that fundamental experiments for chiral molecules can be formulated, for which the outcome remains open even until today (Quack 1995b).

We describe this conceptually slightly complex situation, because very similar situations arise for the questions of biomolecular homochirality and irreversibility, which we discuss now.

## 2.4 Communities of Belief and Hypotheses on the Origin of Biomolecular Homochirality

The origin of biomolecular homochirality is one of the fundamental unsolved problems in the evolution of life, but hardly considered to be a topic of high-resolution spectroscopy. However, high-resolution spectroscopy of chiral molecules may help solving the problem and it is because of this that we discuss homochirality here.

The close relationship between chirality and the biochemistry of life was addressed by Pasteur, who discovered biomolecular homochirality (today expressed as the dominance of L-amino acids and D-sugars in the biopolymers of life). Indeed, Pasteur (1861) considered "dissymmetry" (today called *chirality*) to be the chemical signature of life. Since then, the selection of the actually observed enantiomers (e.g., L-amino acids) in living matter has been the subject of controversy (Frank et al. 2001). One has essentially the following main groups, which can be further subdivided in many variants (Quack 1999, 2002, 2006). We briefly mention here the several nomenclature systems that exist for enantiomers (older literature D and L, modern nomenclature R and S or P and M, the latter for axially chiral systems, and in physics often R and L; see Cahn et al. (1956, 1966), Mislow (1965), Nicolaou et al. (2001) for discussions of nomenclature problems).

- 1. The first hypothesis is the stochastic "all or nothing" selection of one enantiomer (D or L) in an appropriate nonlinear biochemical selection mechanism (Frank 1953, Eigen 1971, 1982, 1987, Eigen and Winkler 1975, Kuhn 1972, Bolli et al. 1997, Siegel 1998) or by an abiotic mechanism (for instance, crystallization) (Calvin 1969, Nicolis and Prigogine 1981, Bonner 1995). According to this (de facto or chance selection) hypothesis, only one enantiomer (either D or L) is selected in a given "evolution experiment", whereas in many different experiments both D and L appear with equal statistical probability.
- 2. There may be an external chiral influence inducing one type of chirality in a singular initial evolution step, which is later always propagated. There have been numerous different suggestions of this type, starting with the work of Pasteur and many later discussions (for instance, life could have been formed under the influence of circularly polarized light or on the surface of an L-quartz mineral). We refer to Quack (1999), Kavasmaneck and Bonner (1977), Kuhn and Waser (1983), Bonner (1988), Vester et al. (1959), Kleindienst and Wagnière (1998) for such hypotheses. These can be not only "de facto" but also "de lege", if one has the external influence, say, of parity-violating β-radioactivity.
- One might have abiotic selection of an enantiomer de lege in a low-temperature phase transition under the influence of parity violation (Chela-Flores 1991, Salam 1991, 1992, 1995).
- 4. One might have preferred thermodynamic or kinetic selection in a mechanism that is asymmetric under the influence of parity violation de lege. In such a selection in many separate evolution experiments, one would obtain preferentially one type (say L-amino acids) (Yamagata 1966, Rein 1974, Janoschek 1991, Kondepudi and Nelson 1984a,b, 1985, Mason 1991a,b, MacDermott and Tranter 1989a,b).

Roughly speaking, all these can be classified in the two large classes of de facto ("chance") and de lege ("necessity") selection processes. There have been numerous heated debates, but very little firm evidence—theoretical or experimental. In our opinion, the question is completely open (Quack 1999, 2002) and not likely to be answered definitively in the near future. There have been claims of abiotic de lege selection in crystallization experiments (Szabo-Nagy and Keszthelyi 1999). It is not clear how plausible these are. In our opinion, two necessary conditions would have to be met in order to provide adequate scientific experimental proof for any of these proposals.

- 1. All possible counter-experiments to disprove the given hypothesis must be made in addition to the "positive" observation of a given outcome.
- 2. The detailed mechanism of the observed selection must be understood theoretically.

It will be difficult to meet these conditions, but it is true that, in principle, the question of which hypothesis applies could be resolved experimentally—it is not mere convention or "philosophy" (see Quack (1999, 2002) for more discussion on this). It might be, by the way, that under different quantitative conditions, different hypotheses might be applicable, similar to the discussion of molecular chirality in the previous section, but much more complex.

We should draw specific attention to the possible experimental tests of the de facto versus the de lege explanations of homochirality. Provided that some day we can, in a reproducible way, generate life in the test tube, then the de lege hypothesis predicts preferential generation of "Lamino acid life" (perhaps with close to 100% probability), whereas the de facto hypothesis predicts 50% L: 50% D in many separate evolution experiments, apart from statistical fluctuations. This important simple distinction is missed in many discussions of the topic. Short of being able to repeat evolution at present, one can also turn to astrobiological observation: If we were to find simple life forms on Mars (or elsewhere), which were made of p-amino acid proteins, then this would be strong evidence against the "de lege hypothesis". If we were to find L-amino acid life on Mars, this would be weaker evidence, as life could have possibly migrated among the planets, and also ambiguous, because two observations even without migration of life or chiral substances would be hardly significant statistically.

Finally, we also address the separate questions of maintaining L-amino acid life over billions of years in evolution: this could be explained easily by the laws of inheritance and mechanisms of biological "repair", which we know from traditional biology: It is *not* difficult to explain.

The question of the selection of biological homochirality has generated considerable activity (and literature) in the communities of chemists and biologists and we cannot give adequate review of this in this article, which has different goals. Some remarks might be useful to conclude this section

First, it should be understood that biological homochirality does not imply the absence of the "nonnatural" D-amino acids in living beings. These arise, in fact, abundantly at several levels either by partial racemization (for instance, of aspartic acid in the teeth) or by use in different functions (e.g., D-alanine in cell membranes). "Homochirality" implies preference of L-amino acids (and D-sugars) only concerning their use for a particular function in the biopolymers (for instance, in proteins or in DNA).

As a second remark, we might quote from Vladimir Prelog's Nobel Lecture (12 December 1975):

The time at my disposition also does not permit me to deal with the manifold biochemical and biological aspects of molecular chirality. Two of these must be mentioned, however, briefly. The first is the fact that although most compounds involved in fundamental life processes, such as sugars and amino acids, are chiral and although the energy of both enantiomers and the probability of their formation in an achiral environment are equal, only one enantiomer occurs in Nature; the enantiomers involved in life processes are the same in men, animals, plants and microorganisms, independent on their place and time on Earth. Many hypotheses have been conceived about this subject, which can be regarded as one of the first problems of molecular theology. One possible explanation is that the creation of living matter was an extremely improbable event, which occurred only once.

(Prelog 1975)

We can say today, in contrast to this statement, that an external bias need not be involved, it can be an internal bias (from parity violation) although it need not be.

Finally, we conclude with a slightly less serious observation, which has entered the "newspaper literature", even rather widely (Leopold 1997, Quack 1999). There have been apparently well-confirmed findings that, on the Dutch coast, one finds an excess of left shoes and, on the Scottish coast, more of right shoes, presumably by selection in the streams of the sea. If one assumes following Quack (1999) that a similar selection applies to swimming L-amino acid living (human) beings and to R-amino acid (human) beings, then the clearly better feeding on the French and Dutch coast as compared to the Scottish coast provides a de facto hypothesis for L-amino acids (human beings) selection (of the general class 2 above).

# 2.5 Communities of Belief or Hypotheses on Irreversibility and the Origin of the Second Law

After our discussion of the comparatively simple concepts of P-symmetry breaking related to molecular chirality, we can now, by analogy, discuss the kind of T-symmetry breaking (of time-reversal symmetry), which ultimately is at the origin of irreversibility and the second law of thermodynamics (Quack 1999, 1995b, 2004a, 2006). Again, we find several hypotheses that might be broadly classified as de facto (1,3) or de lege (2,4,5,6) symmetry breakings.

1. Irreversibility as de facto symmetry breaking is the standard statistical interpretation of the origin of the second law of thermodynamics following Boltzmann (1896a,b, 1897, Lebowitz 1999, Peierls 1979).

There have been a number of detailed illustrations of this hypothesis (Ehrenfest and Ehrenfest 1907, 1911, Kohlrausch and Schrödinger 1926, Orban and Bellemans 1967, Eigen and Winkler 1975, Quack 1981, 1982) and a special variant of this hypothesis uses information theory, which might also be classified as a separate hypothesis ("subjective" interpretation of statistical mechanics).

- 2. One might rigorously adhere to the second law as an observed empirical, macroscopic law (Clausius 1865, Planck 1910).
- 3. One can introduce irreversibility through interaction with the environment similar to hypothesis (3) on chirality. In connection with introducing a reduced density matrix description of the dynamics of a subsystem, this is a common textbook trick to get the desired results on irreversibility.
- 4. One might add irreversible damping terms in the equations for the mechanical laws (Prigogine 1980, Prigogine and Stengers 1981). Sometimes, a connection with the quantum mechanical measurement process (Grigolini 1993) or with gravitation (Hawking and Penrose 1996) is made.
- 5. One possibility is also to invoke de lege violation of time-reversal symmetry as observed in K-meson decay (Adler 1995).
- 6. Finally, in a generalized sense, one might speculate about a possible *CPT* symmetry violation as the most fundamental source of irreversibility (Quack 1993b, 1994b, 1995b,c, 1999, 2003, 2004a,b).

Debates between proponents of these various hypotheses have sometimes been rather spiteful (Lebowitz 1999, Pagels 1985, Prigogine 1980, Prigogine and Stengers 1981, 1984), probably because of the metaphysical touch that the "arrow of time" has for all human beings, connected to the inevitable transitoriness of human existence. In this context, Prigogine and Stengers (1981) cite a letter of Einstein as a proponent of hypothesis (1) (Quack 1999). We can summarize again that while various hypotheses can provide self-consistent "explanations" of the observed irreversibility in chemistry and physics, some of the explanations contradict each other and the question which one applies remains open. One key question is whether the second law of thermodynamics finds its origin in a de facto or de lege symmetry breaking (Quack 1995b,c,d, 1999). Similar to the question of molecular chirality, this might be a quantitative question. In molecular chirality, the relative magnitudes of tunneling splittings and electroweak parity-violating potentials were shown to be important (Section 2.2). For irreversibility, the quantitative importance of de lege Tviolation (due to the electroweak interaction) in molecules could be considered relative to de facto symmetry-breaking

dynamics. However, unlike in the case of parity violation, there is no quantitative theory of de lege *T*-violation for molecules yet.

## 2.6 Violation of the Pauli Principle and the Indistinguishability of Identical Particles

For reasons of completeness, we mention this point here, although it is quite speculative and there is really very little evidence in favor of a possible de lege symmetry breaking in this case (de facto symmetry breakings are common). We refer to Quack (1999) and the references cited there for further discussion and provide just a brief conceptual summary here.

The Pauli principle was originally formulated by Pauli (1925) as an exclusion principle for two electrons not to occupy the same "spin-orbital" in modern quantum chemical language. This was necessary to explain certain properties of atomic spectra. From a more general point of view, it is related to invariance (6) at the beginning of this section concerning the invariance of the hamiltonian under permutation of the indices of "identical" particles.

This invariance results in the corresponding permutation group, the "symmetric group"  $S_n$  of permutations of n identical particles in the molecule to be a part of the symmetry group of the hamiltonian (Wigner 1959, Hamermesh 1962, Longuet-Higgins 1963, Quack 1977, 1983a). As there are, in general, more than one kind of identical particles (electrons and nuclei in the case of molecules), the direct product group represents the corresponding group for all kinds of particles:

$$S_{n_1, n_2, n_3...} = \prod_{i=1}^{N} S_{n_i}$$
 (21)

Here N is the total number of different particles in the molecule (for instance, N=3 for methane  $^{12}\mathrm{CH_4}$  or benzene  $^{12}\mathrm{C_6H_6}$ , i.e., electrons, e<sup>-</sup>, protons H<sup>+</sup>, and carbon nuclei  $^{12}_6\mathrm{C^{6+}}$ ) and  $n_1, n_2, n_3$ , etc. are the numbers of identical particles in each class (10 electrons, 4 protons, 1 carbon nucleus for CH<sub>4</sub>, etc.).

The generalized form of the Pauli principle, which in this form seems to have been formulated by Heisenberg, but is generally also called either simply *Pauli principle* (without "exclusion") or *generalized Pauli principle*, states that the total wavefunction of the system under consideration (the molecule) must transform under the group operations  $Q_j$  as the irreducible representation whose characters  $\chi_{Q_j}$  under  $Q_j$  are given by equation (22).

$$\chi_{Q_j} = \prod_{i=1}^{N_F} (-1)^{P_{iQ_j}}$$
 (22)

 $P_{iQ_i}$  is the parity of the permutation of the ith kind of fermions (particles with half-odd-integer spin, with total number  $N_{\rm F}$ ) in the group operation  $Q_i$ . Obviously one has  $N = N_{\rm F} + N_{\rm B}$ , where  $N_{\rm B}$  is the total number of bosons (particles with integer spin). If  $Q_j$  permutes only bosons, one has  $\chi_{O_i} = +1$ . The equation makes use of the "parity of a permutation" (not related to space inversion parity), being uniquely defined for every permutation  $Q_j$ . The parity is "even" if  $Q_i$  can be written as an even number of "transpositions" (nm) exchanging indices n and m of just two identical particles and "odd" if  $Q_i$  is represented by an odd number of such transpositions. Thus,  $\chi_{O_i}$  = +1 if the permutation of fermions has even parity and  $\chi_{O_i} = -1$  if the permutation of fermions has odd parity (for one type of particles and similarly generalized to more kinds). For instance for methane <sup>12</sup>CH<sub>4</sub>, one has  $N_{\rm F}=2$  fermion types (electrons and protons) and one boson  $N_{\rm B} = 1({}_{6}^{12}{\rm C}^{6+})$ . Thus, one would have to consider the parity of the permutation of the four protons in CH<sub>4</sub>, for instance. One disregards here the individual protons within the carbon nucleus, as the nucleus is considered as "elementary" in this context, not exchanging any subnuclear particles with the external world, because of the high energy needed for such processes (hence "not feasible").

It may be useful to note here the particular nature of the generalized Pauli principle as a fundamental (empirical) natural law beyond the symmetry and conservation law defined by the invariance number (6) of the hamiltonian. This invariance can be stated as

$$\hat{H}\hat{Q}_i = \hat{Q}_i\hat{H} \tag{23}$$

and the general quantum mechanical result is then that the quantum mechanical states of the system may be assigned, under certain conditions, a good quantum number corresponding to the irreducible representation  $\Gamma_k$  of the group  $S_{n_1,n_2,n_3,\ldots}$  and, if so, this quantum number is a conserved quantity, a constant of the motion, very similar to parity conservation under space inversion. The conservation law is related to the exchange of two identical particles being fundamentally nonobservable (the state after exchange cannot be distinguished from the state before exchange). The quantum mechanics of identical particles, however, would be perfectly consistent with each of the many irreducible representations  $\Gamma_k$  being allowed for a given state  $|\Psi\rangle$ , the only constraint being the conservation law for  $\Gamma_k$  in the course of evolution

The generalized Pauli principle, thus, is a statement that goes beyond this, in that only *one*  $\Gamma_k$  of the many existing for the group  $S_{n_1,n_2,n_3...}$  occurs in nature, the "Pauliallowed"  $\Gamma_k$  defined by the  $\chi_{O_i}$  in equation (22). This can

be taken as an additional empirical natural law *beyond* the conservation law resulting from the symmetry. This additional law is consistent with the conservation law: transitions from "Pauli-allowed" states to "Pauli disallowed" states are not observed, i.e., the initial  $\Gamma_k$  is conserved. One says figuratively that the wavefunction always remains "totally antisymmetric under exchange of fermions" and "totally symmetric under exchange of bosons" (this property being defined by equation (22) for  $\chi_{Q_j}$  ( $\Gamma_k$ ) for the Pauli-allowed  $\Gamma_k$ ).

After this introductory discussion, we now address the question of the hypothetical violation of the generalized Pauli principle. This would result in the transition to Pauli-forbidden states, in one version of the symmetry breaking. We should stress here that, in contrast to parity violation, there is currently no serious theoretical or empirical basis for such a possibility, which remains purely speculative (and perhaps simply nonsensical).

However, from a purely empirical point of view one might, for instance, assume that some primordial electrons or nuclei either initially or after some time of aging are "distinguishable" from the others. This would result in spectroscopic consequences, for instance, a carbon atom could hold this extra "distinguishable" electron in a 1s orbital (with corresponding changes for total energy and spectroscopic transitions) or in a  $\binom{12}{6}$ C  $\binom{16}{6}$ O<sub>2</sub>) molecule, the two oxygen nuclei would be distinguishable, and they would behave as two different isotopes of identical mass, say <sup>16A</sup>O and <sup>16B</sup>O, with the consequence that the rotational states with odd J would appear in the electronic and vibrational ground state of CO2, where they are normally forbidden by the generalized Pauli principle. Particles would, thus, exist as Pauli-type P particles and non-Pauli-type Q-particles. Actually, there is no evidence for such Qparticles, but, on the other hand, not too many stringent tests have been made. For electrons, observations indicate that the possible number of Q-atoms must be exceedingly small considering the small noise level in many atomic spectra.

For heavier particles, there are fewer stringent tests, but we have reported a limit of ca  $10^{-7}$  for the fraction for "Pauli-contradicting"  $^{16}$ O nuclei in  $CO_2$  (Quack 1993b) and there have been a few subsequent reports (Mazzotti *et al.* 2001). This would imply a limit of de lege violation of the Pauli principle for those tests somewhere below  $10^{-8}-10^{-11}$ . It may be noted that one could advance some theoretical arguments against such speculative de lege violations of the Pauli principle, but we do not discuss this rather speculative topic.

We should note that the "de facto" breaking of the exchange symmetry is common. Labeling two molecules with different internal quantum states distinguishes the molecules (even their mass would be slightly different by

 $\Delta m = \Delta E_{jk}/c^2$ ). In the language of particle physics, two such quantum states are different "particles". In a macroscopic sample of larger polyatomic molecules at higher temperatures, the total number of thermally populated quantum states can greatly exceed the total number of particles, which thus could become "distinguishable". The same is true for mesoscopic clusters or macroscopic bodies, which in this sense are all distinguishable. However, this distinguishability disappears for molecular beams at very low T or in the field of very cold samples with "Bose–Einstein" condensation.

We may conclude here that the ideal experiment in molecular spectroscopy would be on molecules in selected, identical quantum states. Such experiments correspond to the ideal quantum mechanical experiment on a sample of "single" identical molecules in the quantum mechanical sense (this is different from the field of "single-molecule spectroscopy" in condensed samples, which should be better called *single chromophores in different environments*).

In summary, while one can formulate the phenomenon of hypothetical de lege violation of Pauli symmetry, there is no experimental or theoretical basis whatsoever for this including, in particular, a large body of spectroscopic evidence. On the other hand, de facto breaking of this symmetry is common.

#### 2.7 Summary

We have shown that the situation of our understanding of molecular chirality, biomolecular homochirality, and irreversibility has close parallels for all three cases, the understanding of molecular chirality being presumably most advanced. There is also the related symmetry C (number (7) of the invariances in Section 2.1) to which we return in Section 8 on CP and CPT symmetry breakings.

In all cases, one key question concerns the opposition of the hypotheses of de facto symmetry breaking versus de lege symmetry breaking. This question is not simply a qualitative one, but may depend on quantitative aspects of the problem or the relative magnitude of various parameters governing the dynamics. Its investigation is thus open to quantitative theory and experiment. As we have discussed in some detail for the case of molecular chirality and parity violation, the open questions concerning de facto and de lege symmetry breakings can be answered for a given molecule, in principle; in general, it is a quantitative question relating to the magnitude of certain molecular properties. We now address the theory of this particularly important example of molecular parity violation in some more quantitative detail.

## 3 THE QUANTITATIVE THEORY OF PARITY VIOLATION IN ELECTROWEAK QUANTUM CHEMISTRY

Si les principes immédiats de la vie immédiate sont dissymétriques, c'est que, à leur élaboration, président des forces cosmiques dissymétriques, c'est là, suivant moi, un des liens entre la vie à la surface de la terre et le cosmos, c'est-à-dire l'ensemble des forces répandues dans l'univers. (Pasteur 1861)

Free English translation as cited by Quack (1989b):

If the principles of life are chiral, then because of chiral cosmic forces at their origin; this I think, is one of the links between life on earth and the cosmos or the totality of forces in the universe.

## 3.1 Introductory Observations and a Change of Order of Magnitude

The theory of molecular parity violation provides an excellent example to illustrate both the conceptual foundations and one of the most active current areas of fundamental symmetry violations in relation to molecular spectroscopy. Early quantitative calculations were carried out by Hegström *et al.* (1980). As we have pointed out in the introduction, there was a significant change in our quantitative understanding of parity-violating potentials calculated from electroweak quantum chemistry in 1995 (Bakasov *et al.* 1996, 1998a). One starting point for this was our observation (Bakasov *et al.* 1996) that there were surprisingly large deviations of the older theoretical calculations from simple estimates following an equation proposed by Zel'dovich and coworkers:

$$\frac{\Delta_{\rm pv}E}{h} \simeq 10^4 \frac{Z^5}{100^5} \text{ Hz}$$
 (24)

This by itself was yet not such a strong argument against the older results, given the complexity of the problem and the many possibilities for the compensation of contributions leading to lower values of parity violation than expected from simple estimates. Indeed, we could rationalize such compensations in part by analyzing the calculated parity-violating potentials in terms of a trace of a tensor (Bakasov *et al.* 1996, 1998a) under certain conditions; thus,

$$E_{pv} = E_{pv}^{XX} + E_{pv}^{YY} + E_{pv}^{ZZ}$$
 (25)

As the three components frequently differ in sign, this explains a certain lowering below the maximum possible

values that might be realized for the individual components. However, a more serious observation is related to the restricted Hartree-Fock (RHF) wave functions used in the older calculation being really quite inappropriate. Indeed, the simplest improvement of using excited state configuration interaction singles (CIS) wavefunctions already introduced an increase in parity, violating potentials by about 2 orders of magnitude for H<sub>2</sub>O<sub>2</sub> and similar prototypical molecules (Bakasov et al. 1996, 1998a, 1999), a result later corroborated by our much improved multiconfiguration linear response approach (MC-LR) approach (Berger and Quack 2000b) and further confirmed independently by several other groups as well as in further calculations by our group (Lazzeretti and Zanasi 1997, Zanasi and Lazzeretti 1998, Laerdahl and Schwerdtfeger 1999, Gottselig et al. 2001, Berger et al. 2001, Quack and Stohner 2000a, Berger and Quack 2000a, Berger et al. 2000, Laerdahl et al. 2000a,b, Hennum et al. 2002, Quack and Stohner 2001).

Here, we provide a brief outline of the new theory following Bakasov *et al.* (1996, 1998a), Bakasov and Quack (1999), and Berger and Quack (2000b), in order to also provide a basic understanding of the limitations and omissions in current approaches (see also Quack and Stohner (2005) and further references cited therein).

#### 3.2 Basic Theory

In the framework of the standard model, the relevant parity-violating interaction is mediated by the electrically neutral  $Z^0$  bosons (Table 2). At molecular energies, which are much lower than the energy corresponding to  $mc^2$  of the  $Z^0$ -boson (91.19 GeV), the contribution of  $Z^0$  becomes virtual (Bogoljubov and Shirkov 1983, 1980). This leads at low energies to the hamiltonian density of the fully relativistic parity-violating electron-neutron interaction of the following form (we set  $\hbar \equiv c \equiv 1$  to simplify the notation here):

$$\hat{H}^{(e-n)}(x) = \frac{G_{\rm F}}{2\sqrt{2}} g_A(1 - 4\sin^2\Theta_{\rm w}) j_\mu[\psi^{(el)}(x)]$$

$$\times j^\mu_{\rm (ax)}[\psi^{(n)}(x)] + \frac{G_{\rm F}}{2\sqrt{2}} j_\mu[\psi^{(n)}(x)]$$

$$\times j^\mu_{\rm (ax)}[\psi^{(el)}(x)]$$
(26)

with  $j^{\mu}_{(ax)}[\psi(x)]$  involving the familiar  $\gamma$ -matrices (Bogoljubov and Shirkov 1980).

$$j_{(ax)}^{\mu}[\psi(x)] \stackrel{\text{def}}{=} : \Psi^{+}(x)\gamma^{0}\gamma^{\mu}\gamma^{5}\Psi(x)$$
 (27)

The  $\gamma^5$  matrix converts the four-vector  $j^{\mu}[\psi(x)]$  into the axial vector  $j^{\mu}_{(ax)}[\psi(x)]$ . Similar expressions are obtained

for the electron–proton and the electron–electron interaction (Bakasov *et al.* 1998a,b). The electron–neutron and electron–proton interactions could be further derived from the fundamental electron–quark interactions.

In principle, as pointed out by Bakasov *et al.* (1998a) and Bakasov and Quack (1999), one can use these relativistic equations as a starting point for the theory. Relativistic theories of this type have been worked out at different levels of approximation, for instance, by the group of Barra *et al.* (Hückel-type) (Barra *et al.* 1986, 1987, 1988, Wiesenfeld 1988) and four-component relativistic theory by Schwerdtfeger and coworkers (Laerdahl and Schwerdtfeger 1999, Laerdahl *et al.* 2000a,b). Omitting the two small components of the bispinors  $\Psi^n(x)$  and  $\Psi^{el}(x)$  and thus converting from four-component bispinors to two-component spinors following Bakasov *et al.* (1998a,b) and Bouchiat and Bouchiat (1974, 1975), one obtains

$$\hat{H}^{(e-n)}(\mathbf{x}) = \frac{G_{\mathrm{F}}}{4\sqrt{2}\mu c} [-\psi^{\dagger(n)}(\mathbf{x})\psi^{(n)}(\mathbf{x})\{\psi^{\dagger(el)}(\mathbf{x})\} \times \sigma(\mathbf{P}\psi^{(el)}(\mathbf{x})) + (\mathbf{P}^*\psi^{\dagger(el)}(\mathbf{x}))\sigma\psi^{(el)}(\mathbf{x})\} + \mathrm{i}g_A(1 - 4\sin^2\Theta_w)\mathbf{P}(\psi^{\dagger(el)}(\mathbf{x})\sigma\psi^{(el)}(\mathbf{x}) \times \psi^{\dagger(n)}(\mathbf{x}))\sigma\psi^{(n)}(\mathbf{x})]$$
(28)

 $G_{\rm F}$  is the Fermi constant, P the momentum operator,  $\sigma$  the doubled spin operator that has as components the familiar  $2 \times 2$  Pauli matrices, x the spatial coordinate set, and  $\mu$  the reduced mass of the electron. The last term in equation (28) is taken to be small because of the factor  $(1-4\sin^2\Theta_{\rm w})\simeq 0.08$  and because of the dependence on neutron (and similarly proton) spin with the tendency of spin compensation in nuclei. The form factor  $g_A$  (from the strong interaction of the neutron) can be taken as 1.25 (Bakasov *et al.* 1998a).

Finally, replacing the neutron density by a delta function because of the contact-like nature of the very short-range weak interaction

$$\psi^{\dagger(n)}(x)\psi^{(n)}(x) \simeq \delta^3(x - x^{(n)})$$
(29)

one obtains a Hamilton operator for the electron-neutron interaction

$$\hat{H}^{(e-n)} = -\frac{G_{\mathrm{F}}}{4\mu c\sqrt{2}} (\mathbf{P}\boldsymbol{\sigma}\delta^{3}(\mathbf{x} - \mathbf{x}^{n}) + \delta^{3}(\mathbf{x} - \mathbf{x}^{n})\mathbf{P}\boldsymbol{\sigma})$$
(30)

For the electron-proton interaction, the hamiltonian is similarly

$$\hat{H}^{(e-p)} = -\frac{G_{\mathrm{F}}}{4\mu c\sqrt{2}} (1 - 4\sin^2\Theta_{\mathrm{W}}) \cdot (\boldsymbol{P}\boldsymbol{\sigma}\delta^3(\boldsymbol{x} - \boldsymbol{x}^{(p)}) + \delta^3(\boldsymbol{x} - \boldsymbol{x}^{(p)})\boldsymbol{P}\boldsymbol{\sigma})$$
(31)

Collecting the terms for neutrons and protons together and defining an electroweak charge  $Q_a$  of the nucleus a with charge number  $Z_a$  and neutron number  $N_a$ 

$$Q_a = Z_a (1 - 4\sin^2 \Theta_{W}) - N_a$$
 (32)

one obtains an effective electron-nucleus interaction:

$$\hat{H}_{a}^{(e-\text{nucleus})} = -\frac{G_{\text{F}}}{4\mu c\sqrt{2}} Q_{a} (\mathbf{P}\boldsymbol{\sigma}\delta^{3}(\mathbf{x} - \mathbf{x}^{(\text{nucleus})}) + \delta^{3}(\mathbf{x} - \mathbf{x}^{(\text{nucleus})}) \mathbf{P}\boldsymbol{\sigma})$$
(33)

This further approximation of representing the whole nucleus as a point particle with position  $x^{(\text{nucleus})}$  can be avoided, if one knows and inserts explicitly the proton and neutron positions and distributions in the ground state of the nucleus considered. In addition to the electron–nucleus interaction, one should consider also the electron–electron interaction

$$\hat{H}^{(e-e)} = -\frac{G_{\rm F}}{2\mu c\sqrt{2}} (1 - 4\sin^2 \Theta_{\rm W})$$

$$\cdot \left( \left\{ \delta^3(\boldsymbol{x}^{(1)} - \boldsymbol{x}^{(2)}), (\boldsymbol{\sigma}^{(1)} - \boldsymbol{\sigma}^{(2)}) \cdot (\boldsymbol{P}^{(1)} - \boldsymbol{P}^{(2)}) \right\}_+ + i[\delta^3(\boldsymbol{x}^{(1)} - \boldsymbol{x}^{(2)}), (\boldsymbol{\sigma}^{(1)} \times \boldsymbol{\sigma}^{(2)}) \cdot (\boldsymbol{P}^{(1)} - \boldsymbol{P}^{(2)})]_- \right)$$
(34)

with obvious notation for the two electrons 1 and 2 in a pair and  $\{,\}_+$  for the anticommutator and  $[,]_-$  for the commutator.

The electron–electron contribution to the effective parity-violating potential is considered to be small (Bakasov *et al.* 1998a), below 1% of the other contributions, because of the small prefactor and the lack of a corresponding enhancement with  $Q_a$ . Thus, this term is usually neglected, although one must remember that it really consists of a sum over many electron pairs and not much is known about the actual compensation, which is usually taken for granted. Assembling all terms together and introducing the electron spin  $\hat{s}$  (with dimension) together with linear momentum  $\hat{p}$ , the electron mass  $m_e$ , and consistent SI units throughout, finally one obtains for the electron–nucleus part of the hamiltonian the approximation:

$$\hat{H}_{pv}^{(e-\text{nucl})} = \frac{\pi G_{F}}{m_{e}hc\sqrt{2}} \sum_{i=1}^{n} \sum_{a=1}^{N} Q_{a} \{\hat{s}_{i}\hat{p}_{i}\delta^{3}(r_{i} - r_{a}) + \delta^{3}(r_{i} - r_{a})\hat{s}_{i}\hat{p}_{i}\}$$
(35)

The sums extend over n electrons and N nuclei. This operator can be evaluated in different ways. The simple perturbative sum-over-states expression in the Breit-Pauli approximation for the spin-orbit interaction reads for the parity-violating potential:

$$E_{pv} = 2\text{Re}\left\{\sum_{n} \frac{\langle \psi_0 | \hat{H}_{pv}^{e-\text{nucleus}} | \psi_n \rangle \langle \psi_n | \hat{H}_{SO} | \psi_0 \rangle}{E_0 - E_n}\right\} (36)$$

The Breit-Pauli spin orbit hamiltonian  $\hat{H}_{SO}$  is as usual

$$\hat{H}_{SO} = \frac{\alpha^2}{2} \left[ \sum_{i=1}^n \sum_{a=1}^N Z_a \frac{\hat{l}_{i,a} \hat{s}_i}{|\mathbf{r}_a - \mathbf{r}_i|^3} + \sum_{i=1}^n \sum_{j \neq i}^n \frac{\hat{l}_{i,j} (\hat{s}_i + 2\hat{s}_j)}{|\mathbf{r}_i - \mathbf{r}_j|^3} \right]$$
(37)

where  $\hat{l}_{i,k}$  refers to the orbital angular momentum vector of electron i with respect to particle number k (we omit the vector symbols on top of the corresponding operators to simplify the notation).

The sum-over-states expression (36) essentially mixes the electronic ground-state singlet function with excited-state triplets in order to obtain a parity-violating energy expectation value for the true (mixed singlet—triplet) ground state (for a pure singlet state this would vanish). However, the sum-over-states expression, when used explicitly, converges slowly for larger molecules. It is well known in the framework of propagator methods (Linderberg and Öhrn 1973, Vahtras *et al.* 1992) that the expression in equation (36) is equivalent to the expression from response theory in equation (38) (Berger and Quack 2000b)

$$E_{\rm pv} = \langle \langle \hat{H}_{\rm pv}; \, \hat{H}_{\rm SO} \rangle \rangle_{\omega=0} = \langle \langle \hat{H}_{\rm SO}; \, \hat{H}_{\rm pv} \rangle \rangle_{\omega=0}$$
 (38)

One can say that the parity-violating potential  $E_{\rm pv}$  is the response of  $\langle \psi_0 | \hat{H}_{\rm pv} | \psi_0 \rangle$  to the static ( $\omega=0$ ) perturbation  $\hat{H}_{\rm SO}$  or vice versa. This MC-LR approach to molecular parity violation was derived by Berger and Quack (2000b), to which we refer for details. It shows much better convergence properties than when evaluating equation (36) directly.

We have given this brief summary of the theory developed in more detail in Bakasov *et al.* (1996, 1998a) and Berger and Quack (2000b) in order to show all the steps of the many successive approximations made. Each of these approximations can be removed, when the necessity arises. For instance, if one wishes to describe explicitly hyperfine structure components or NMR experiments, one must not

neglect the spin-dependent terms and therefore one has to add to the operator of equation (35) a further operator given by equation (39) (Berger and Quack 2000b):

$$\hat{H}_{\text{pv2}}^{(e-\text{nucl})} = \frac{\pi G_{\text{F}}}{m_{\text{e}} h c \sqrt{2}} \sum_{i=1}^{n} \left[ \sum_{a=1}^{N} (-\lambda_{a}) (1 - 4 \sin^{2} \Theta_{\text{W}}) \right]$$

$$\times \{ \hat{\boldsymbol{p}}_{i} \hat{I}_{a}, \delta^{3} (\boldsymbol{r}_{i} - \boldsymbol{r}_{a}) \}_{+} + (2i\lambda_{a}) (1 - 4 \sin^{2} \Theta_{\text{W}})$$

$$\times (\hat{s}_{i} \times \hat{I}_{a}) [\hat{\boldsymbol{p}}_{i}, \delta^{3} (\boldsymbol{r}_{i} - \boldsymbol{r}_{a})]$$

$$(39)$$

In addition, sometimes the approximate "theoretical" value of the Weinberg parameter  $\sin^2 \Theta_W = 0.25$  is taken, which simplifies the expressions with  $(1 - 4 \sin^2 \Theta_W) =$ 0.0. However, more generally, the accurate experimental parameter will be used with  $(1 - 4\sin^2\Theta_W) = 0.07$ , which may further depend on the energy range considered;  $\lambda_a$  is a parameter close to unity. Furthermore, one might use the semirelativistic expressions using the Breit-Pauli spin-orbit operator (37) and the operators for parity violation in equations (35) and (39). This should be an excellent approximation for nuclei with maximum charge number  $Z_a = 20$  and acceptable up to  $Z_a = 40$ . However, for more highly charged nuclei, one must return to the relativistic equation (26) and from there derive various approximate relativistic expressions, for instance, in the four-component Dirac-Fock framework (Laerdahl and Schwerdtfeger 1999) or within two-component relativistic approximations (Berger and van Wüllen 2005). On the other hand, one might also use more approximate treatments such as density functional theory (Schwerdtfeger et al. 2005). For general aspects of relativistic quantum chemistry see Mastalerz and Reiher 2011: Relativistic Electronic Structure Theory for Molecular Spectroscopy, this handbook and Reiher and Wolf (2009).

One might also consider investigating explicit "nonvirtual" couplings going beyond the use of equation (26) as starting point or one might include the electron-electron parity-violating interaction in equation (34) in the calculations. Another obvious improvement would result from replacing the point nucleus approximation of equation (30) by an extended nucleus with nucleon distributions from accurate nuclear structure theory and experiment. Where one wishes to invest effort in removing some of the approximations used depends upon one's intuition whether large improvements are to be expected. At present, it seems unlikely that the order of magnitude improvements will again be found in the future, although only experiment can give a definitive answer. Currently, we feel that the largest chance for improvement resides in appropriate electronic wavefunctions that are highly accurate, in particular, near the nuclei and in further effects from molecular structure and motion to be discussed now.

## 3.3 Parity-violating Potential Hypersurfaces and Vibrational Effects

Two qualitative aspects of the structure of parity-violating potentials deserve mention. First, similar to the parity-conserving electronic potential, the parity-violating potentials are a function of all 3N-6 internal nuclear degrees of freedom in the molecule. Thus, the parity-violating potentials  $E_{\rm pv}$  defined by equation (36) or (38) define a parity-violating potential hypersurface:

$$E_{pv} = V_{pv}(q_1, q_2, q_3, \dots, q_{3N-6})$$
 (40)

While isolated distortions or individual coordinate displacements have been considered for some time in such calculations (see Figure 4 for instance), the true multidimensional aspects have been considered only more recently (Quack and Stohner 2000a,b, 2001, 2003, Bakasov et al. 2004). The spectroscopically observable parity-violating energy differences  $\Delta_{pv}E$  have to be computed as appropriate expectation values of the parity-violating potential in equation (40) for the multidimensional rovibrational state with anharmonically coupled vibrations. This leads to sizable effects as was shown recently (Quack and Stohner 2003). However, we know from our work in rovibrational spectroscopy and dynamics of polyatomic molecules (Quack 1990) that this problem can be handled accurately for not too complex molecules (Beil et al. 1994, Bauder et al. 1997, Hollenstein et al. 1997, Quack 1995b, Kuhn et al. 1999, Fehrensen et al. 1999b, Luckhaus and Quack 2001) and a similar statement applies to the other important dynamical problem—tunneling (Section 3.4).

The second general aspect of the parity-violating potential arises from the structure of the hamiltonian in equation (35). Because of the contact-like interaction between electrons and nuclei, the parity-violating potential can be written as a sum of contributions from the individual nuclei:

$$V_{\text{pv}}(q_1, q_2, q_3 \cdots q_{3N-6}) = \sum_{a=1}^{N} V_{\text{pv}}^a(q_1, q_2, q_3 \cdots q_{3N-6})$$
(4)

Because of the approximate  $Z^5$  scaling (Bakasov *et al.* 2004), this allows for an easy analysis of calculations and also some rough estimates. Because the electronic wavefunction generally depends upon the coordinates  $(q_1, q_2, q_3 \cdots q_{3N-6})$  in a very complex manner, there are, however, no really simple and generally accurate estimates to be expected. However, one can derive certain sets of rules for special cases (Berger *et al.* 2003b). One can also derive simplified approximate expressions of the scaling,

with an effective nuclear charge  $Z_{\rm eff}$  of  $\Delta_{\rm pv}E$ 

$$\frac{\Delta_{\rm pv}E}{h} = f_{\rm geo}(10^4) \left(\frac{Z_{\rm eff}}{100}\right)^5 \text{ Hz}$$
 (42)

with a geometry dependent of  $f_{geo}$  (M. Quack unpublished, cited in Quack *et al.* (2008)).

## 3.4 The Interplay of Tunneling Dynamics and Parity Violation

From our discussion in Section 2.2, the important role of tunneling dynamics for parity violation is obvious. Indeed, in spite of being a benchmark molecule for calculations on parity violation, H<sub>2</sub>O<sub>2</sub> is not a useful molecule for its experimental observation in the electronic ground state because of the very large tunneling splittings, satisfying equation (19). Only if condition (20) is satisfied can, we speak of a directly measurable, observable parityviolating energy difference  $\Delta_{pv}E$  between enantiomers. It is, thus, necessary to at least calculate tunneling with sufficient accuracy to guarantee the inequality (20). More generally, accurate calculations for the multidimensional tunneling dynamics are desirable. Methods for this have been developed by our group including light- and heavyatom tunneling (Fehrensen et al. 1999b, Berger et al. 2001). Table 6 provides a summary of results for simple H<sub>2</sub>O<sub>2</sub>-like molecules X-Y-Y'-X'. One can clearly see the transition from molecules like H<sub>2</sub>O<sub>2</sub>, where tunneling dominates over parity violation (equation 19), to molecules such as CISSCI, where parity violation dominates completely (equation 20) with interesting intermediate cases (Gottselig et al. 2001, 2003, 2004) While accurate full dimensional tunneling calculations for larger polyatomic molecules are difficult, approximate treatments exist (Fehrensen et al. 1999a), which at least would allow us to verify the validity of equation (20), if applicable.

#### 3.5 Isotopic Chirality and a New Isotope Effect

Recent investigations from our group have dealt with molecules that are chiral only by isotopic substitution, thus "isotopically chiral" (Berger *et al.* 2003a,b, 2005). Examples are the methanol isotopomers CHDTOH and molecules such as PF<sup>35</sup>Cl<sup>37</sup>Cl. While such molecules have been considered and even synthesized for some time (Quack 1989b, Arigoni and Eliel 1969), our work has provided insight into a fundamentally new isotope effect arising from the weak nuclear interaction.

Molecular isotope effects can arise from the following basic mechanisms (*see also* Hippler *et al.* 2011: **Mass and Isotope-selective Infrared Spectroscopy**, this handbook):

Molecule	$ \Delta E_{\mathrm{pv}}^{\mathrm{el}} (hc) \ (\mathrm{cm}^{-1})$	$ \Delta E_{\pm} (hc) \text{ (cm}^{-1})$	Reference
$H_2O_2$	$4 \times 10^{-14}$	11	Berger and Quack 2000b <sup>(a)-(c)</sup>
$D_2O_2$	$4 \times 10^{-14}$	2	Berger and Quack 2000b(b)
$T_2O_2$	$4 \times 10^{-14}$	0.5	Quack and Willeke 2003
$Cl_2O_2$	$6 \times 10^{-13}$	$7 \times 10^{-25}$	Quack and Willeke 2006
HSOH	$4 \times 10^{-13}$	$2 \times 10^{-3}$	Quack and Willeke 2003
DSOD	$4 \times 10^{-13}$	$1 \times 10^{-5}$	Quack and Willeke 2003
TSOT	$4 \times 10^{-13}$	$3 \times 10^{-7}$	Quack and Willeke 2003
HClOH <sup>+</sup>	$8 \times 10^{-13}$	$2 \times 10^{-2}$	Gottselig et al. 2004
$DCIOD^+$	(d)	$2 \times 10^{-4}$	Gottselig et al. 2004
TClOT <sup>+</sup>	(d)	$7 \times 10^{-6}$	Gottselig et al. 2004
$H_2S_2$	$1 \times 10^{-12}$	$2 \times 10^{-6}$	Gottselig et al. 2001
$D_2S_2$	$1 \times 10^{-12}$	$5 \times 10^{-10}$	Gottselig et al. 2001
$T_2S_2$	$1 \times 10^{-12}$	$1 \times 10^{-12}$	Gottselig et al. 2001
$Cl_2S_2$	$1 \times 10^{-12}$	$\approx 10^{-76(e)}$	Berger et al. 2001
$H_2Se_2$	$2 \times 10^{-10(f)}$	$1 \times 10^{-6}$	Gottselig et al. 2003
$D_2Se_2$	(d)	$3 \times 10^{-10}$	Gottselig et al. 2003
$T_2Se_2$	(d)	$4 \times 10^{-13}$	Gottselig et al. 2003
$H_2Te_2$	$3 \times 10^{-9(g)}$	$3 \times 10^{-8}$	Gottselig et al. 2004
$D_2Te_2$	(d)	$1 \times 10^{-12}$	Gottselig et al. 2004
$T_2Te_2$	(d)	$3 \times 10^{-16}$	Gottselig et al. 2004

**Table 6** Tuning tunneling splittings  $|\Delta E_{\pm}|$  and parity violation  $(\Delta E_{\rm pv}^{\rm el})$  in a series of molecules (after Gottselig *et al.* (2004) and Quack *et al.* (2008)).

- Mass differences of the isotopes generating different rovibrational energy levels and also different translational motion, for instance, in effusion. This is very common (Quack 1990).
- Different spins of different isotopes again provide a very common origin for isotope effects including isotopic NMR spectra such as in <sup>13</sup>C NMR spectroscopy (Ernst 1992).
- 3. Different symmetry properties of the molecular wave function for different isotopomers lead to different "Pauli principle" selection rules for spectroscopic levels and reaction dynamics (Quack 1977, 1983a). This type of isotope effect would exist without difference of spin and mass, for instance, for certain pairs of nuclear isomers of almost the same mass (or for exactly the same mass with the Pauli-contradicting Q-particles, see Section 2.6). While predicted some time ago (Quack 1977, 1983a), this isotope effect is certainly less commonly studied.

4. A new isotope effect arises from the different electroweak charge  $Q_a$  of different isotopes following equation (27). We have discussed that this leads to parity-violating energy difference  $\Delta_{\rm pv}E$  in molecules such as PF<sup>35</sup>Cl<sup>37</sup>Cl, which are expected to be on the order of about 10% of "normal" values and this is also borne out by quantitative calculations (Berger *et al.* 2005). This opens the route to the use of isotopically chiral molecules for experiments, as clearly the conditions for a measurable  $\Delta_{\rm pv}E$  will be frequently met.

Besides the potential application of this isotope effect (4) to measurements of molecular parity violation (Quack 1986, Gottselig and Quack 2005), the addition of a new molecular isotope effect to the ones already known and applied in spectroscopy and reaction dynamics (Hippler and Quack 2005, Hippler *et al.* 2011: **Mass and Isotope-selective Infrared Spectroscopy**, this handbook) is of quite general, fundamental interest (Berger *et al.* 2005). The molecular spectroscopy of this isotope effect follows the

<sup>(</sup>a) Kuhn et al. 1999.

<sup>(</sup>b) Fehrensen et al. 1999b.

<sup>(</sup>c)Olson et al. 1988.

<sup>(</sup>d) Expected to be very similar to the corresponding hydrogen isotopomers.

<sup>(</sup>e) Extrapolated value.

<sup>&</sup>lt;sup>(f)</sup>Calculated in Laerdahl and Schwerdtfeger (1999) for the *P*-structure ( $r_{HSe} = 145 \,\mathrm{pm}$ ,  $\alpha_{HSeSe} = 92^{\circ}$ , and  $\tau_{HSeSeH} = 90^{\circ}$ ) and the corresponding *M*-structure.

<sup>(</sup>g) Calculated in Laerdahl and Schwerdtfeger (1999) for the *P*-structure ( $r_{\text{Te-Te}} = 284 \, \text{pm}$ ,  $r_{\text{HTe}} = 164 \, \text{pm}$ ,  $\alpha_{\text{HTe-Te}} = 92^{\circ}$ , and  $\tau_{\text{HTe-TeH}} = 90^{\circ}$ ) and the corresponding *M*-structure. An earlier very approximate result by Wiesenfeld (1988) should be cited as well, giving  $\Delta E_{\text{pv}} = 8 \times 10^{-10} \, \text{cm}^{-1}$  for the following structure ( $r_{\text{Te-Te}} = 271.2 \, \text{pm}$ ,  $r_{\text{HTe}} = 165.8 \, \text{pm}$ ,  $\alpha_{\text{HTe-Te}} = 90^{\circ}$ , and  $\tau_{\text{HTe-Te}} = 90^{\circ}$ ).

same lines as other spectroscopic experiments on molecular parity violation, which we discuss in the following section.

## SPECTROSCOPIC EXPERIMENTS ON THE DYNAMICS OF PARITY VIOLATION IN CHIRAL MOLECULES

The greatest inspiration is a challenge to attempt the impossible.

Albert A. Michelson

#### **Summary of Experimental Schemes**

Three basic types of spectroscopic experiments have been proposed in the past as realistic possibilities to detect molecular parity violation. In the first proposal by Letokhov and coworkers in 1975–1976 (Letokhov 1975, Kompanets et al. 1976), one tries to measure parity-violating frequency shifts  $\Delta \nu_{pv} = \nu_R - \nu_S$  in spectra of R- and S-enantiomers (or in the physicist's notation R- and L-) molecules, as can be seen in Figure 7. Several experimental tests have been made according to this scheme in the infrared (IR) and microwave ranges (Letokhov 1975, Kompanets et al. 1976, Arimondo et al. 1977, Beil et al. 1994, Bauder et al. 1997, Daussy et al. 1999), but in agreement with theoretical predictions for the relative shifts  $\Delta v_{\rm pv}/v \simeq 10^{-16}$  for the fairly typical case of CHFClBr (Quack and Stohner 2000b),

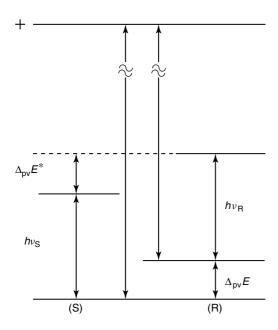


Figure 7 Scheme for energy levels and spectroscopic experiments for parity-violating energy differences  $\Delta_{pv}E$ . One notes that  $\Delta v_{pv} = v_R - v_S = (\Delta_{pv} E^* - \Delta_{pv} E)/h$  in this scheme.

no positive results were obtained so far. In Doppler-limited experiments, one has

$$\frac{\Delta \nu_{\rm D}}{\nu} \cong 7 \times 10^{-7} \sqrt{\frac{T/K}{m/u}} \tag{43}$$

which defines the accuracy that can be achieved, if the maximum of the Doppler line is being determined, say, at the level of 1% of the linewidth. Effective temperatures T can be reduced in molecular beam or supersonic jet experiments (Bauder et al. 1997), as demonstrated by the Zürich group in IR and microwave spectra of CHFClBr. If one uses a practical lower limit of 1K and a typical mass of 100 Da, one can achieve about  $\Delta v/v \simeq 10^{-9}$ by this technique. Doppler-free experiments on bulk samples achieved an accuracy of 10<sup>-8</sup> already decades ago (Arimondo et al. 1977), but not much better. Ultraprecise experiments on CHFClBr based on the first high-resolution analysis of the IR spectrum of this molecule by the Zürich group and following our proposal (Bauder et al. 1997) were able to do much better today on the order of  $\Delta v/v \simeq 10^{-14}$ (Daussy 1999, Daussy et al. 1999, Crassous et al. 2003), thus going far beyond the Doppler limit, but it remains true that this approach is unable, even in principle, to provide the value of the ground-state energy difference  $\Delta_{pv}E$  (see scheme in Figure 7); rather a difference of such differences  $|\Delta_{pv}E^* - \Delta_{pv}E|$  is measured, if successful. Efforts along these lines continue currently in Paris in the IR range and in Zürich in the microwave range. It has been proposed to use NMR spectroscopy with this scheme (Barra et al. 1988), but such NMR experiments should be carried out in molecular beams in order to avoid ambiguities arising from environmental effects (Quack 2002).

The second approach proposes measuring time-dependent optical activity in molecules, where  $\Delta_{pv}E$  and  $\Delta E_{\pm}$  are of the same order of magnitude (Harris and Stodolsky 1978). Such experiments would provide parity-violating couplings by reference to tunneling splittings  $\Delta E_{\pm}$  and thus would have to rely on a precise analysis of both tunneling and parity violation. In quantitative calculations, we have identified a few candidates for such an approach (see Gottselig et al. (2001) and Table 6 and references cited therein), but to our knowledge there exists no current experimental effort along these lines. An extension of the method to excited vibrational levels has been proposed (Quack 1989a,b), which would considerably increase the pool of possible molecules for such experiments, but retaining the difficulty of the insensitive experimental detection of optical activity.

In the third approach, we proposed to measure  $\Delta_{pv}E$ directly as shown in Figure 7, by using transitions to achiral excited states with well-defined parity (labeled + in the scheme of Figure 7). This scheme can be realized either as a combination difference measurement in the frequency domain (Quack 1989b) or as a time-dependent measurement (Quack 1986). We discuss in Section 4.2 in more detail the latter, which is one of the main experimental efforts in Zürich.

To the above mentioned schemes, two of which one can consider as quite realistic possibilities, which are currently actively pursued, one can add two further possibilities which have been mentioned in the literature, but which appear somewhat less realistic for actual experiments.

One of these (scheme number four if we continue the above count) would try to realize methods as they have been successfully used in the atomic spectroscopy of parity violation (Bouchiat and Bouchiat 1975, Bennett and Wieman 1999). In the simplest realization for molecules, one would measure the optical activity of achiral molecules, which arises from parity violation (Quack 2002, Sieben et al. 2003, MacDermott and Hegström 2004). The difficulty of such experiments arises from the small magnitude of the effect, which is likely to disappear in the noise from the ubiquitous chiral and thus optically active impurities.

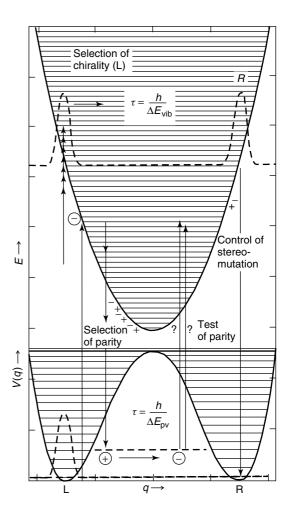
Another scheme (fifth in our count) would try to measure the relevant spectroscopic splittings in level-crossing experiments on  $T_{\rm d}$ -symmetrical molecules (CH<sub>4</sub>, CF<sub>4</sub>, see Pepper *et al.* (1995)) or also  $C_{\rm 3v}$  or  $O_{\rm h}$  molecules (Quack *et al.* 2008). We discuss this scheme in a different context in Section 6.7 (Figure 15 therein). It would seem a difficult approach to molecular parity violation.

## **4.2** The Preparation and Time Evolution of Parity Isomers

Figure 8 shows the basic experimental scheme as originally outlined in Quack (1986, 1989b). A first laser selects an excited state of well-defined parity, for instance, in some electronically excited state (negative parity (–) in the example of Figure 8, see also Figure 7, where a state of positive parity is used as an example).

A second pulse selects a positive parity in the chiral electronic ground state because of the electric dipole selection rule  $(-) \rightarrow (+)$  for parity in a one-photon transition. This newly prepared state can be properly called a *special achiral* "parity isomer" of a "chiral" molecule, slightly similar to the common nuclear spin isomers. The two complementary isomers (+ and - corresponding to the states  $\chi_+$  and  $-\chi_-$  in equations 8 and 9) have different optical line spectra at high resolution because of the parity selection rule in electric dipole transitions. These spectra are schematically shown in Figure 9. The parity isomers are, however, neither stable with respect to collisions nor intramolecularly, but show an intramolecular time evolution due to parity violation, the period of motion being

$$\tau_{\rm pv} = h/\Delta_{\rm pv} E \tag{44}$$



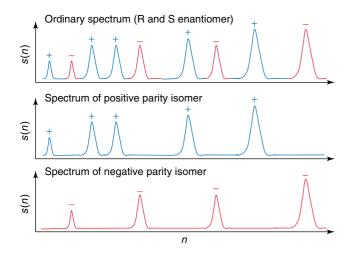
**Figure 8** Experimental scheme to measure time-dependent parity violation following the proposal of (Quack 1986). [After Quack (1999) by permission.]

and the initial time evolution for the concentration  $c_{\mu}$  of the forbidden (minus) parity isomer would be (with the approximate equality holding for sufficiently small times):

$$c_{\mu} = \sin^{2}(\pi t \Delta_{pv} E/h) \simeq (\pi \Delta_{pv} E t/h)^{2}$$
(for small  $\pi \Delta_{pv} E t/h$ ) (45)

For the examples in Tables 6 and 7, one can calculate parity-violating times  $\tau_{pv}$  on the order of seconds. Thus, one has to measure a weak, slowly time-dependent (quadratic) initial signal, for instance, with absorption and subsequent ionization in the detection step, say on the millisecond timescale. One would have to look for growing intensity at the position of the initially absent (–) parity lines in Figure 9. This scheme presents substantial challenges, but candidates for its future realization have been recently studied with the example of 1,3-difluoroallene, (Gottselig and Quack 2005), for example. We have also discussed how this scheme could be realized entirely in the electronic

Molecule	Spectral range band positions and comment	References
CHFClBr	1060–1100 cm <sup>-1</sup> low-temperature supersonic jet diode laser and FTIR CO <sub>2</sub> -laser line coincidences identified	Beil et al. 1994, Bauder et al. 1997
CDFClBr	600–2300 cm <sup>-1</sup> low-temperature supersonic jet diode laser and room-temperature FTIR	Albert and Quack 2007, Quack and Stohner 2001, Albert <i>et al.</i> 2003, 2001
Fluorooxirane cyclo-CH <sub>2</sub> CHFO (and cyclo-CD <sub>2</sub> CHFO)	900–1200 cm <sup>-1</sup> room-temperature FTIR	Hollenstein et al. 1997
D <sub>1(2)</sub> -thiirane-1-oxide (cyclo-CH <sub>2</sub> CD <sub>2</sub> SO, cyclo-CH <sub>2</sub> CHDSO)	1100–1150 cm <sup>-1</sup> (room-temperature FTIR)	Groß et al. 1995, 1998
Deuterooxirane (cyclo-CHDCH <sub>2</sub> O)	800–1000 cm <sup>-1</sup> room-temperature FTIR	Albert et al. 2005
1,3-Difluoroallene (CHF=C=CHF)	800–1200 cm <sup>-1</sup> room-temperature FTIR	Gottselig and Quack 2005
CH <sup>35</sup> Cl <sup>37</sup> ClF (isotopic chirality)	800–1250 cm <sup>-1</sup> , 2100–2160 cm <sup>-1</sup> low-temperature supersonic jet and enclosive He flow cell, FTIR two-photon CO <sub>2</sub> -laser line coincidences identified	Albert <i>et al.</i> 2007, Snels and Quack 1991, Albert <i>et al.</i> 2004
PF <sup>35</sup> Cl <sup>37</sup> ClF (isotopic chirality)	$(510 \pm 20)  \mathrm{cm}^{-1}$ , $(830 \pm 20)  \mathrm{cm}^{-1}$ room-temperature FTIR	Sieben et al. 2003
CHFCII	1100 cm <sup>-1</sup> supersonic jet FTIR	Soulard et al. 2006



**Figure 9** Schematic high-resolution line-resolved spectra of the parity isomers (positive shown in *blue* and negative shown in *red*). The normal line spectrum of a chiral molecule (either enantiomers or racemate) is a combination of two separate spectra from parity isomers. If one pure parity isomer is prepared, only its spectrum is observed initially, but as time proceeds, the forbidden lines of the other isomer will appear because of parity violation.  $n = v/v_0$  is the normalized frequency, and s(n) is the spectral signal. [After Quack *et al.* (2008) by permission.]

ground state by IR spectroscopy, for molecules such as ClOOCl and the related ones (Quack and Willeke 2006; Quack *et al.* 2008).

A minimum requirement for the realization of this experimental scheme, as for the realization of the alternative schemes discussed, is the availability and analysis of

high-resolution spectra in the IR or visible spectra for chiral molecules. It turns out that until recently such analyses were absent and they remain scarce today. Table 7 provides an uptodate summary of currently available high-resolution IR spectroscopic analyses for chiral molecules (from Quack *et al.* (2008)).

# HIGH-RESOLUTION SPECTROSCOPY AND INTRAMOLECULAR KINETICS: TIME-DEPENDENT PROCESSES AND APPROXIMATE DYNAMICAL SYMMETRIES AND THEIR VIOLATION AS DERIVED FROM HIGH-RESOLUTION SPECTROSCOPY

We measure time by motion and motion by time.

Aristotle cited in (Quack 2004a,b)

Time is what you read from your clock:
(Zeit ist das, was man an der Uhr abliest)

(Einstein 1922, cited in Quack (1999, 2004a,b))

#### 5.1 Time-dependent Quantum Motion, Spectroscopy, and Atomic and Molecular Clocks

We have encountered already two examples of simple periodic quantum motion that can be considered to be the basis of atomic and molecular clocks as special cases of general intramolecular dynamics. Indeed, the general quantum dynamics of isolated molecules are described by equations (12) and (13), where the  $\varphi_k(q)$  and  $E_k$  are obtained from the solution of the stationary Schrödinger equation:

$$\hat{H}\varphi_k(q) = E_k \varphi_k(q) \tag{46}$$

with eigenfunctions  $\varphi_k(q)$  depending only on coordinates q (abbreviated in the notation used here for a complete set of space and spin coordinates of the atom or molecule) and energy eigenvalues  $E_k$ , which are subject to spectroscopic observation by means of the Bohr condition

$$\Delta E_{jk} = E_k - E_j = h \nu_{jk} \tag{47}$$

with the transition frequency  $v_{jk}$ .

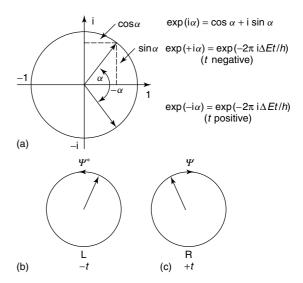
If we consider just two levels as equally populated, one obtains a periodic motion simplified from equations (13)–(15) to some time-dependent probability function:

$$p(t) = |a + b \exp(-2\pi i \Delta E_{ik} t/h)|^2$$
 (48)

The time dependence of such an atomic or a molecular clock is fully described by a time-dependent, complex periodic phase factor exp(iα) represented graphically in Figure 10 in terms of the complex Gaussian plane. The hand of the clock, figuratively speaking, is given by the vector describing  $\exp(i\alpha)$  in the plane that moves clockwise for positive time and counter-clockwise for negative time. The period of the clock is given by one energy interval  $\Delta E_{jk}$ . The modern definition of the second is given by the separation  $\Delta E_{jk}$  of the two hyperfine levels in  $^{133}$ Cs (total angular momenta F=4 and F=3resulting from combining nuclear spin I = 7/2 and electron spin s = 1/2) ( $\Delta E_{ik} \simeq hc \cdot 0.3066331899 \,\text{cm}^{-1}$ ) such that  $1 s = 9192631770 \tau$  exactly, with  $\tau = h/\Delta E_{ik}$  (see Stohner and Quack 2011: Conventions, Symbols, Quantities, Units and Constants for High-resolution Molecular **Spectroscopy**, this handbook).

Combining equations (12) and (46)–(48), this can be made the basis of a spectroscopic approach to intramolecular kinetics following the scheme in Figure 11.

We have discussed elsewhere how this spectroscopic approach can be used to obtain deep insights into intramolecular processes with time resolution starting from about 200 attoseconds (Quack 1990, 2003, 2004a) (see also Albert et al. 2011: Fundamentals of Rotation–Vibration Spectra and Hippler et al. 2011: Mass and Isotopeselective Infrared Spectroscopy, this handbook). Here, we address the relation to the breaking and violation of symmetries.



**Figure 10** Explanation of the phase factor of the complex, time-dependent wave function for the atomic and molecular clock. (a) The phase factor is graphically depicted as an arrow in the Gaussian plane ( $\alpha$  is taken to be positive). For positive times t, one obtains  $\exp(-i\alpha)$ , the hand of the clocklike phase factor turns in the clockwise direction, in the sense of increasingly negative  $\alpha$ . (b) and (c) These illustrate the wavefunction  $\Psi$  and its complex conjugate  $\Psi^*$ , which both describe a symmetrically equivalent solution of the Schrödinger equation, given time-reversal symmetry. The picture also describes the corresponding orbits of planets around the Sun, symmetric under time reversal. These can move in a clockwise as well as counter-clockwise direction, providing acceptable solutions to the classical equations of motion (after Quack 1999 by permission).

# 5.2 Hierarchy of Interactions and Hierarchy of Timescales for the Successive Breaking of Approximate Dynamical Symmetries in Intramolecular Primary Processes

The example of intramolecular parity violation can be considered to be a special example in a hierarchy of symmetry breakings in molecules. This hierarchy of symmetry breakings can be related to the size of contributions in the molecular hamiltonian. For instance, one might write the hamiltonian in the following practical order of contributions to a sum, which decrease (roughly) in the following order (Quack 1983a):

$$\begin{split} \hat{H} &= \hat{T}_{e} + \hat{V}_{nn} + \hat{V}_{ne} + \hat{V}_{ee} \\ &+ \hat{T}_{n} \\ &+ \hat{H}_{SO} + \hat{H}_{SS} + \hat{H}_{rel} \\ &+ \hat{H}_{hfs} \\ &+ \hat{H}_{mol,rad} + \hat{H}_{mol,environment} \\ &+ \hat{H}_{weak} + \hat{H}_{gravitational} + \cdots \end{split} \tag{49}$$

Molecular kinetics and statistical mechanics (Conservation laws and constants of motion)

## Molecular spectra High-resolution molecular spectroscopy Fourier transform spectroscopy Laser spectroscopy (Symmetry selection rules) Effective Hamilton operators Ab initio Hamilton operators (Effective symmetries) (Theoretical symmetries) Rovibronic schrödinger Electronic Schrödinger Molecular Hamilton operator Ĥ Ab initio potential energy (Observed symmetries) Hypersurfaces and Hamilton operators (symmetries) Time evolution operator Û (Matrix)

#### Molecular dynamics

**Figure 11** Schematic diagram for the determination of molecular dynamics from molecular spectra. The starting point is the experimentally observed infrared spectrum of a molecule, which can then be interpreted in several steps of a complex analysis that will yield, at the end, information about the kinetics and the motion of the molecules. A purely theoretical procedure (ab initio) would also be possible in principle. The precision of such calculations is, however, still insufficient at present. The principal questions (for example, about the basic symmetry in the dynamics) can only be answered experimentally. [After Quack (2001) by permission.]

where  $\hat{T}_{\rm e}$  and  $\hat{T}_{\rm n}$  are the kinetic energy operators for electrons and nuclei and  $\hat{V}_{\rm nn}$ ,  $\hat{V}_{\rm ne}$ ,  $\hat{V}_{\rm ee}$  are nucleus–nucleus, nucleus–electron, and electron–electron Coulomb potentials.  $\hat{H}_{\rm weak}$  would be, in the example of parity violation, the relevant term contributing to the dynamical symmetry breaking in an intramolecular process as discussed in Section 4, on the timescale of about 1 s.  $\hat{H}_{\rm SO}$ ,  $\hat{H}_{\rm SS}$  are spin–orbit, spin–spin, and  $\hat{H}_{\rm rel}$  other relativistic contributions to the hamiltonian, with obvious notation for the other terms.

However, one could also separate the molecular hamiltonian into other types of contributions, according to what one considers a practical separation of the hamiltonian, in some abstract manner, say

$$\hat{H} = \hat{H}_0 + \hat{H}_1 + \hat{H}_2 + \hat{H}_3 + \hat{H}_4 + \cdots \tag{50}$$

In such an abstract description, a large  $\hat{H}_0$  may show some (very high) symmetry, corresponding to a symmetry group of high order.  $\hat{H}_1$  may be smaller (in terms of contributions to total energy), but might have a lower symmetry (smaller subgroup of the symmetry group of  $\hat{H}_0$ ). Thus, considering  $\hat{H}_1$ , some of the symmetries of  $\hat{H}_0$  will be violated or broken, and so forth with  $\hat{H}_2$ ,  $\hat{H}_3$ , etc.

The formal aspects of the time evolution with more or less symmetry can be summarized by just a few equations.

In general terms,  $\Psi(t)$  is obtained from the time evolution operator  $\hat{U}$  (see Merkt and Quack 2011: Molecular Quantum Mechanics and Molecular Spectra, Molecular Symmetry, and Interaction of Matter with Radiation, this handbook)

$$\Psi(t) = \hat{U}(t, t_0)\Psi(t_0) \tag{51}$$

With  $\hat{U}(t, t_0)$  satisfying

$$i\frac{h}{2\pi}\frac{d\hat{U}(t,t_0)}{dt} = \hat{H}\hat{U}(t,t_0)$$
 (52)

A dynamical variable represented by the operator  $\hat{Q}$  satisfies the Heisenberg equation of motion

$$\hat{Q}(t) = U^{\dagger}(t, t_0) Q(t_0) \hat{U}(t, t_0)$$
(53)

If for a certain dynamical variable corresponding to the operator  $\hat{C}$ , one has the commutation relation (for an isolated system,  $\hat{H}$  being time independent)

$$\hat{C}\hat{H} = \hat{H}\hat{C} \tag{54}$$

**Table 8** Timescales for intramolecular primary processes as successive symmetry breakings (after Quack *et al.* (2008), see also Quack (1990, 1991, 1995b, 2001, 2003, 2007)).

Symmetric state	Coupling and symmetry breaking	Timescale
Conservation of separable vibrational quantum numbers (for harmonic oscillators of normal modes)	Selective vibrational CH-stretch-bend-Fermi-Resonance in R <sub>3</sub> CH (Quack 1995c, 1990, Quack and Stohner 1993, Beil <i>et al.</i> 1996, 1997, 2000, Pochert <i>et al.</i> 2000)	10-200 fs
,	Ordinary nonselective anharmonic couplings in CF <sub>3</sub> R, Δl coupling in asymmetric R <sub>1</sub> R <sub>2</sub> R <sub>3</sub> CH (Quack 1990, Pochert <i>et al.</i> 2000, He <i>et al.</i> 2002)	500 fs to 10 ps
Uncoupled oscillators (nearly adiabatically separable)	Adiabatically decoupled dynamics R−C≡C−H (Quack and Stohner 1993, Quack 1995c, von Puttkamer <i>et al.</i> 1983, Lehmann <i>et al.</i> 1994); (HF) <sub>2</sub> (Quack and Suhm 1998, von Puttkamer and Quack 1989, Quack 2001, 2003); Δl coupling in C <sub>3v</sub> -symmetric R <sub>3</sub> CH (Luckhaus and Quack 1993)	10 ps to 1 ns
Separable rotation-vibration-nuclear spin states (conservation of nuclear spin symmetry)	Violation of nuclear spin symmetry (nuclear spin-rotation-vibration coupling) (Quack 1977, 1983a, Chapovsky and Hermans 1999)	1 ns to 1 s (Section 6)
Space inversion symmetry Parity conservation <i>P</i>	Parity violation (Quack 1986, Bakasov <i>et al.</i> 1996, 1998a, Bakasov and Quack 1999, Berger and Quack 2000b, Quack 2002, 2006, Quack and Stohner 2005)	1 ms to 1 ks (Sections 3 and 4)
Time-reversal symmetry T	T-violation in chiral and achiral molecules (Quack 1997, Luckhaus <i>et al.</i> 1993)	Molecular timescale not known (Section 8)
CPT symmetry	Hypothetical CPT violation (Quack 1994b, 1995b)	$\infty$ (?) (Section 8)

it follows with

$$\hat{U}(t, t_0) = \exp\left[(-2\pi i \hat{H}(t - t_0)/h\right]$$
 (55)

that  $\hat{U}$ , being a function of  $\hat{H}$ , commutes with  $\hat{C}$  as well:

$$\hat{U}\hat{C} = \hat{C}\hat{U} \tag{56}$$

Thus, one has  $\hat{C}(t) = \hat{C}(t_0)$  in the Heisenberg representation from Equation (53).  $\hat{C}$  does not depend on time and is a "constant of the motion" or a constant of evolution. Considered as transformations acting on  $\hat{H}$  the  $\hat{C}$  form a group, the symmetry group of  $\hat{H}$  (and  $\hat{U}$ ). One can readily see (Quack 1983a) that with the Liouville-von Neumann equation for the density operator  $\hat{P}$  or the corresponding density matrix P

$$\hat{P}(t) = \hat{U}(t, t_0) \hat{P}(t_0) \hat{U}^{\dagger}(t, t_0)$$
(57)

the expectation value of  $\hat{C}$  is constant

$$\langle \hat{C}(t) \rangle = \text{Tr}(\hat{P}\hat{C}) = \langle \hat{C}(t_0) \rangle$$
 (58)

and also if  $\Psi(t)$  is an eigenfunction  $\zeta_n$  of  $\hat{C}$  with eigenvalue  $C_n$ , one has

$$\langle \hat{C}(t) \rangle = \langle \zeta_n(t) | \hat{C} | \zeta_n(t) \rangle = C_n$$
 (59)

 $C_n$  are "good quantum numbers" in the evolution.

Indeed, we have made this abstract approach a basis for understanding the separation of timescales in intramolecular processes as derived from spectroscopy and Table 8 provides a summary of such results for intramolecular kinetics.

For instance, if  $\hat{H}_0$  is taken to correspond to a description of an N-atomic nonlinear molecule by 3N-6 uncoupled harmonic oscillators and separable rotation, one has a very large symmetry group with all quantum numbers  $v_k$  for the individual harmonic oscillators corresponding to conserved "good" quantum numbers or constants of the motion.

As this is not a very good approximation, the anharmonic coupling terms (corresponding then to  $H_1$ ) are quite large and will lead to symmetry breaking on a very short timescale (depending on the case ranging from 10 fs to 10 ps as shown in Table 8 in the top group of processes). One can then introduce a number of successive coupling terms  $\hat{H}_k$  that lead to further symmetry breakings and specific timescales for primary processes. The case of parity violation appears in group 4 counted from the top of Table 8. This example is also useful for illustrating another related concept. In the case of a very high barrier  $(\Delta E_{\pm} \simeq 0)$ , the ground state of a chiral molecule is twofold degenerate because of space inversion symmetry, but this degeneracy is lifted by parity violation, resulting in a parity-violating energy difference  $\Delta_{pv}E$ , which can be interpreted as the "splitting" of the degenerate levels by a symmetry-violating contribution  $\hat{H}_{pv}$  arising from  $H_{weak}$  to the hamiltonian. The smallness of the symmetry-violating splitting of the degeneracy is directly related to the long timescale (1 ms to 1 ks, depending on the molecular example) for the dynamical, time-dependent symmetry breaking, simply by the equation for the general period of motion  $\Delta \tau$ :

$$\Delta \tau = h/\Delta E \tag{60}$$

which can be called the *elementary timescale for the symmetry breaking*. The ordering of the hamiltonian in Equation (50) by contributions from terms of different magnitude and different symmetry has one further aspect: It allows one to determine small contributions separately from large contributions, like weighing a captain directly and not as a difference of weights of ship with captain and ship without the captain: This is important in experimental and theoretical approaches.

Having introduced these concepts, we now discuss some of the processes of symmetry breaking (the lower parts of Table 8) in relation to some spectroscopic problems of current interest.

## 6 APPROXIMATE NUCLEAR SPIN SYMMETRY AND PARITY CONSERVATION IN SPECTROSCOPY AND MOLECULAR DYNAMICS AND THEIR VIOLATIONS

Ayant vu combien les idées de Galois se sont peu à peu montrées fécondes dans tant de branches de l'analyse, de la géométrie et même de la mécanique, il est bien permis d'espérer que leur puissance se manifestera également en physique mathématique. Que nous représentent en effet les phénomènes naturels, si ce n'est une succession de transformations infinitésimales, dont les lois de l'univers sont les invariants.<sup>b</sup>

Sophus Lie (1894)

## **6.1** Approximate Separation of Nuclear Spin from the Other Degrees of Freedom

We have already discussed the role of parity violation on the timescale of seconds in intramolecular dynamics and spectroscopy (so far theoretical). Moving upward in Table 8 toward slightly more approximate symmetries and conservation laws, one finds nuclear spin symmetry conservation and violation. This approximate symmetry results from the nuclear spin part of the molecular wavefunction being only weakly coupled to the other degrees of freedom;

thus, one may write for molecular eigenfunctions of some  $\hat{H}_0$  approximately neglecting the coupling hamiltonian

$$\Psi_k \approx \Psi_{0k} = \Psi_{Kk} \Psi_{mk} \tag{61}$$

with

$$\hat{H}_0 \Psi_{0k} = E_{0k} \Psi_{0k} \tag{62}$$

This results then in approximate constants of the motion or "good quantum numbers"  $\Lambda_0$ , which are connected to the separate irreducible representations  $\Gamma_{Kk}$  of the permutation group for the nuclear spin wave function  $\Psi_{Kk}$  and the "motional" (rovibronic) molecular wavefunction  $\Psi_{mk}$  corresponding to the state  $\Psi_{0k}$  with "motional" species  $\Gamma_{mk}$ in the example, or quite generally, not just the total, Pauliallowed species discussed in Section 2.6. Furthermore, the total internal nuclear angular momentum ("spin") quantum numbers I and  $M_I$  and the total "motional" angular momentum quantum numbers j and  $M_i$  are good quantum numbers and constants of the motion in this approximation, not just the total angular momentum quantum numbers F and  $M_F$  resulting from the total angular momentum F = j + I. This approximation has some interesting and useful consequences for spectroscopy and molecular dynamics, which we discuss here from a general, conceptual point of view with some examples following Quack (1977, 1983b).

### 6.2 De facto Breaking of Nuclear Spin Symmetry by Chemical Reaction with De lege Nuclear Spin Symmetry Conservation

The well-known and obvious consequence of approximate nuclear spin symmetry is the existence of stable nuclear spin isomers corresponding to the conserved  $\Gamma_{mk}$ . On an appropriate timescale, these do not interconvert, either by radiative transition or by inelastic collisions; indeed, the selection rule both for allowed collisional and radiative transitions is

$$\Gamma_{Kk} = \Gamma_{Kk'} \tag{63}$$

and

$$\Gamma_{mk} = \Gamma_{mk'} \tag{64}$$

that is separate conservation of nuclear spin symmetry and "motional" symmetry for two states j and j' connected by the transitions. Furthermore, for radiative electric dipole one-photon transitions, one has

$$+ \longleftrightarrow -$$
 (65)

**Table 9** Character table for the symmetric group  $S_2$  for the permutation of two identical particles (nuclei).

Class $(Q)$	
E	(12)
1	1

that is change of molecular parity, whereas for one-photon magnetic dipole transitions one has

$$+ \longleftrightarrow + \tag{66}$$

$$-\longleftrightarrow$$
 (67)

that is the conservation of molecular parity. There are no firm restrictions on parity change in inelastic collisions, although sometimes there are mild propensities (Oka 1973).

The simplest historical example is the hydrogen molecule H<sub>2</sub>, which occurs in two stable modifications, ortho and para, in its  ${}^{1}\Sigma_{\rm g}^{+}$  electronic ground state (see Herzberg (1950), where references to the original literature can also be found, see also Albert et al. 2011: Fundamentals of Rotation-Vibration Spectra, this handbook). Table 9 provides the character table for the symmetric group  $S_2$  of the permutation of the two protons in this example. The group elements are the identity E and the permutation of the two identical particles (12) in the usual group theoretical notation (Hamermesh 1962, Longuet-Higgins 1963, Quack 1977). The species of designation uses both the standard group theoretical notation with the partitions [2] and  $[1^2]$ and the "spectroscopic notation" A for the symmetric and B for the antisymmetric species. From the Pauli principle in the form of equation (22), it follows that rotational levels of H<sub>2</sub> with even "motional" angular momentum quantum numbers  $j = 0, 2, 4, \ldots$  with  $\Gamma_{mj} = A$  combine with antisymmetrical nuclear spin wavefunction for the two protons (fermions, thus,  $\Gamma_K = B$  and I = 0), whereas the odd angular momentum quantum numbers j = 1, 2, 3, ... $(\Gamma_{mi'} = B)$  combine with symmetrical nuclear spin wave functions (thus  $\Gamma_K = A$  and I = 1). Because of the higher statistical weight 3 of the latter (I has then  $M_I = 0, \pm 1$ ), this is called the *ortho isomer* and the former the *para* isomer (statistical weight 1 with I = 0). The spectroscopic observation of these "spin isomers" in terms of the 3:1 line intensity alternation has historically been at the origin of the discovery of the proton spin (1/2), similar to the electron spin (1/2) and is connected with the names of Heisenberg, Hund, and Dennison (the history can be found in Hund (1929)). For a discussion of the historical relevance to our understanding of nuclear structure we refer to Albert et al. 2011: Fundamentals of Rotation-Vibration Spectra, this handbook.

We simply quote here the well-known results for the combination of quantum numbers for the ortho and para nuclear spin isomers of  $H_2$  in its  ${}^1\Sigma_g^+$  electronic ground state. We refer to (see Albert et al. 2011: Fundamentals of Rotation-Vibration Spectra, this handbook) for an elementary, introductory discussion with appropriate derivation of the results, but note here that the symmetry with respect to permutations of nuclei in a homonuclear diatomic molecule depends upon the nuclear spin and rotational quantum numbers as mentioned above. It does not depend on the vibrational quantum number in a diatomic molecule, because the internal vibrational wavefunction of the nuclei is symmetrical upon the permutation of the nuclei (it depends upon the distance of the nuclei, not upon the absolute positions). However, the behavior of the electronic wavefunction under permutation (12) of the nuclei again is nontrivial. For a  ${}^1\Sigma_{\rm g}^+$  ground-state term, it is symmetric under (12), whereas for the  ${}^3\Sigma_{\rm g}^-$  ground state of the  $O_2$  molecule, for instance, it is antisymmetric under (12). This fact is sometimes overlooked in elementary textbooks. It has the consequence that the odd *j* quantum numbers with antisymmetric rotational wavefunctions are allowed for <sup>16</sup>O<sub>2</sub> (giving in combination with the antisymmetric  ${}^{3}\Sigma_{\sigma}^{-}$  electronic wavefunction a totally allowed symmetric wavefunction for the two bosons in <sup>16</sup>O<sub>2</sub>). For further discussion, (see Albert et al. 2011: Fundamentals of Rotation-Vibration Spectra, this handbook).

It has been shown a long time ago that the ortho and para isomers of  $H_2$  form under certain conditions stable, separable, long-lived modifications of hydrogen in agreement with the selection rules (63) and (64) (Bonhoeffer and Harteck 1929). Thus, one has for an inelastic collision in the electronic ground state

$$A + H_2(v, j) \longrightarrow A + H_2(v', j')$$
 (68)

with no transitions connecting even j with odd j' (or odd j with even j'). It has been similarly known that reactive collisions such as (Gerlich 1990)

$$H^{+} + H_{2}(v, j) \longrightarrow H^{+} + H_{2}(v', j')$$
 (69)

lead to a symmetry breaking in the sense that transitions between even j and odd j' are allowed and therefore concerning the molecule  $H_2$   $\Gamma_{mj}$  does not appear as a good quantum number in that process, which effectively interconverts ortho and para isomers of hydrogen. We use here a lower case j for the angular momentum quantum number of the individual diatomic molecules  $H_2$  and capital J for the total  $H_3^+$  system. For some time it was believed that reactive collisions of this type will always lead to interconversion of nuclear spin isomers, until it was shown that because of the underlying approximate de

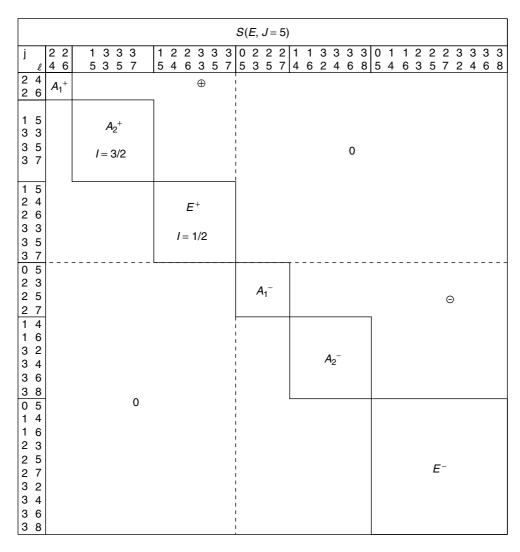


Figure 12 Decomposition of the S-matrix into block diagonal form for collisions of protons  $H^+$  with  $H_2$  at  $E \simeq 0.07$  eV. The rotational quantum number of  $H_2$  is j, and  $\ell$  is the orbital quantum number. The total motional angular momentum is J=5. The nuclear spin angular momentum I=3/2 occurs with motional species  $A_2$  and I=1/2 with E (from Quack (1977)). The exponents + and - indicate the parity, that is, the species in  $S^*$ .

lege symmetry conservation, some nuclear spin isomeric selection rules may survive under certain circumstances (Quack 1977). We illustrate the basic concept in Figure 12 for the example shown.

This figure shows schematically the S-matrix for one diagonal block with total angular momentum J=5. The scattering channels are given by the quantum numbers  $J, M_J, I, M_I, j, l, v$ , where J is the total motional angular momentum quantum number for the triatomic system (J=j+l), l the corresponding angular momentum quantum number for the relative ("orbital") motion of  $H^+$  and  $H_2$  orbiting around each other, I and  $M_I$  the total nuclear spin quantum numbers for the triatomic system, and v is the vibrational quantum number of v0 in the example of Figure 12 corresponding to a collision energy

of  $0.07 \,\mathrm{eV}$ ). With approximate de lege conservation of parity and nuclear spin symmetry in the collision, one has the block diagonal decomposition shown in Figure 12, which provides many restrictions for transitions ( $|S|^2$  is the transition probability, which is zero outside the blocks marked by  $A_1^+$  etc.). Table 10 gives the relevant character table of the symmetry group  $S_3$ , implicitly including the direct product group:

$$S_3^* = S_3 \otimes S^* \tag{70}$$

for this reaction of three identical particles in the  ${\rm H_3}^+$  or  ${\rm H^+ + H_2}$  system. However, although the selection rule results in many restrictions in connecting different scattering channels, it does allow for transitions between even and odd j within the blocks marked  $E^+$  and  $E^-$ .

**Table 10** Character table for  $S_3$  with the subduced representation  $\Gamma(S_3) \downarrow S_2$  and the induced representation  $\Gamma(S_3) \uparrow S_4$  (after Quack (1977)).

	E	(132) (123)	(12) (23) (13)	$\Gamma(S_3) \downarrow S_2$	$\Gamma(S_3) \uparrow S_4$
$A_1$	1	1	1	A	$A_1 + F_2$
$A_2$	1	1	-1	В	$A_2 + F_1$
E	2	-1	0	A + B	$E+F_1+F_2\\$

# 6.3 Exchange Degeneracy, Induced Representations, and Frobenius Reciprocity Theorem

To understand how the symmetry classifications of scattering channels and the block diagonal structure in Figure 12 arise (following Quack (1977)), one first notes that the overall wavefunction describes now a total of three protons, two of which are bound in  $H_2$  (assumed to be in the electronic ground state) and the third being a free  $H^+$ . The parity +1 or -1 of a scattering channel is directly given by  $(-1)^{j+l}$  as a consequence of the symmetry properties of the spherical harmonics  $Y_{lm}$  and  $Y_{jm_j}$  describing rotational motion. In our notation, it is given by the upper index + or - in the species designation. The  $2^3$  nuclear spin wavefunctions for three protons (each with nuclear spin function  $\alpha$  (m = 1/2) and  $\beta$  (m = -1/2)) form the basis of a reducible representation  $D_R$  of  $S_3$  with (Table 10)

$$D_{\rm R} = 4A_1 + 2E \tag{71}$$

The four  $A_1$  functions have total nuclear spin I = 3/2  $(-3/2 \le M_I \le +3/2)$  and the two E functions have I = 1/2  $(M_I = \pm 1/2)$ , in this simple example.

The motional (rovibronic) channel wavefunctions for a general scattering system with two molecules containing a total of k = m + n identical nuclei, m in one of the collision partners and n in the other, have an "exchange degeneracy"  $g_p$  equal to the number of configurations, which are only distinguished by permutations of identical nuclei between the two collision partners; thus,

$$g_{\rm p} = \frac{n!}{k!m!} \tag{72}$$

Given the species of each state of the collision partners in the individual symmetric groups  $S_k$  (hence  $\Gamma_k$ ) and  $S_m$  (hence  $\Gamma_m$ ), the structure of the reducible

representation generated from  $\Gamma_{k,m}$  of the direct product group  $S_{k,m} = S_k \otimes S_m$  in the global symmetric group  $S_n$  of permutations of all n nuclei is given by the induced product representation (Löwdin and Goscinski 1969, Coleman 1968)

$$\Gamma_{k,m} \uparrow S_n = (\Gamma_k \otimes \Gamma_m) \uparrow S_n = \sum_{\Gamma_n} f(\Gamma_k, \Gamma_m, \Gamma_n) \Gamma_n$$
(73)

with obvious notations. The frequency  $f(\Gamma_k, \Gamma_m, \Gamma_n)$  of  $\Gamma_n$  is readily obtained by means of the reciprocity theorem due to Frobenius (1898):

$$\Gamma_n \downarrow S_{k,m} = \sum_{k,m}^g f(\Gamma_k, \Gamma_m, \Gamma_n) \Gamma_{k,m}$$
 (74)

The frequency of  $\Gamma_n$  in the induced representation is the same as the frequency of  $\Gamma_{k,m}$  in the subduced representation  $\Gamma_n \downarrow S_{k,m}$ , the latter being easily computed from the character tables of  $S_{k,m}$  and  $S_n$  using the standard formula

$$f_i^{D_R} = g^{-1} \sum_{j=1}^g (\chi_j^{\Gamma_i})^* (\chi_j^{D_R})$$
 (75)

 $(\chi_j^{\Gamma_i})^*$  is the complex conjugate of the character of the irreducible representation  $\Gamma_i$  (here  $\Gamma_{k,m}$ ) and  $(\chi_i^{D_R})$  is the character of the reducible representation  $D_R$  (here  $\Gamma_n \downarrow S_{k,m}$ ). g is the order of the subgroup under consideration.

Other direct ways of obtaining  $f(\Gamma_k, \Gamma_m, \Gamma_n)$  include Young tableaux (Hamermesh 1962), but for simple groups the results are obvious just from reading the character tables such as Tables 9 and 10 where the subduced and induced representations are indicated for convenience of the reader and are applicable for  $H^+ + H_2$ . Using these results in conjunction with the generalized Pauli principle (equation 22), one readily obtains the structure of the S-matrix blocks given in Figure 12:

$$D_{\rm R} = A_2 + E \text{ for odd } j_{\rm H_2} \tag{76}$$

$$D_{\rm R} = A_1 + E \text{ for even } j_{\rm H_2} \tag{77}$$

Thus, even with the assumption of (approximate) de lege nuclear spin symmetry conservation in this example, the E symmetry blocks connect scattering channels of even and odd  $j_{H_2}$ , because of the induced representation generated by the exchange degeneracy in this case.

Thus, one may call this nonconservation of the ortho or the para character of  $H_2$  in such reactive collisions a "de facto symmetry breaking", because it happens with the underlying symmetry being retained (here by assumption).

## **6.4** Point Groups and Molecular Symmetry Group

The application of the above concepts to more complex cases would be straightforward, if molecular energy levels were commonly labeled in molecular spectroscopy by the irreducible representations in the appropriate complete group of permutations and inversions. This being not very practical for molecules with semirigid structures, the point groups are the commonly used groups, which are usually defined by the equilibrium geometry of the molecules under consideration (Herzberg 1945, 1950, 1966, Wilson, Decius and Cross 1955). An elementary introduction into molecular point groups can be found in the chapter by Merkt and Quack 2011: Molecular Quantum Mechanics and Molecular Spectra, Molecular Symmetry, and Interaction of Matter with Radiation, this handbook. To make use of such results along the lines discussed above, we have to establish a relation of this labeling by point group species to a labeling by an appropriate group consisting of permutations of nuclei and the inversion operation  $E^*$  (or P). This can be done following the work of Hougen (1962), Longuet-Higgins (1963), and Watson (1965). We illustrate this here with the simplest examples and refer to Oka 2011: Orders of Magnitude and Symmetry in Molecular Spectroscopy and Schnell 2011: Group Theory for Highresolution Spectroscopy of Nonrigid Molecules as well as Merkt and Quack 2011: Molecular Quantum Mechanics and Molecular Spectra, Molecular Symmetry, and Interaction of Matter with Radiation, this handbook for more detail. The history, particularly in relation to the molecular symmetry group of nonrigid molecules introduced by Longuet-Higgins, can be found in Mills and Quack (2002). The original discussion by Longuet-Higgins (1963) stressed the qualitative concept of "feasibility" of certain permutation-inversion operations related to tunneling processes connecting minima on the potential hypersurface: If such a permutation, considered as a physical process, has a high activation barrier and therefore leads to nonresolvable tunneling doublets or multiplets, the process is considered not feasible (the tunneling period  $\tau = h/\Delta E$ tends to infinity if the splittings  $\Delta E$  tend to zero). Such a permutation is then not retained in the molecular symmetry group of feasible permutation-inversion operations. The remaining elements form the "molecular symmetry group"  $M_{sg}$  of order g, which is the subgroup of feasible permutation-inversion operations of the total permutationinversion group:

$$S_{n_1,n_2,n_3...}^* = S^* \otimes S_{n_1} \otimes S_{n_2} \otimes S_{n_3} \dots$$
 (78)

where  $n_1, n_2, n_3$  are the numbers of identical nuclei in the molecule considered.

The concept of such a tunneling barrier for some process is approximate (a result of the Born-Oppenheimer approximation), and the exchange degeneracy can have reasons other than a high barrier (for instance, spatial separation); it might even persist high above a barrier for the process (Fehrensen *et al.* 2007). Therefore, we take here the more general, albeit perhaps slightly more abstract, point of view following Quack (1977, 1985) *defining* the molecular symmetry group by the structure of the empirically, spectroscopically observed sets of energy levels (or alternatively calculated in an exact calculation):

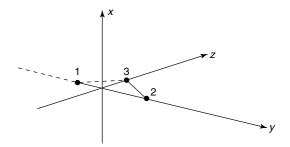
If in a given molecule in some energy range of the spectrum the rovibronic energy levels labeled by the species in the full permutation inversion group  $S_{n_1,n_2}^*$ ... arise in systematically degenerate level clusters, which are not resolved at the level of resolution of interest and which transform as the induced representations  $\Gamma(M_{sg}) \uparrow S_{n_1,n_2}^*$ ..., then this subgroup  $M_{sg}$  will be called the molecular symmetry group (after Longuet-Higgins) at the level of resolution of interest.

Thus, the level structure consists of sets of degenerate states transforming as the reducible representation:

$$D_{\rm r} = \Gamma_{\rm r} \uparrow S_{n_1, n_2, n_3...}^* \tag{79}$$

We illustrate the slightly abstract concept with the simple example of the ozone molecule  $O_3$  (Figure 13). Its equilibrium geometry corresponds to the point group  $C_{2v}$ , the species  $A_1$ ,  $A_2$ ,  $B_1$ ,  $B_2$  of which can be used to label the rovibronic states (Table 11). Labeling the identical nuclei as shown in Figure 13, exchange of the central nucleus against the outer ones is "not feasible" for a rigid structure, in the sense of Longuet-Higgins, the remaining "feasible" permutation being (12) (by a simple rotation in space).

This is to be combined with the inversion operation  $E^*$  resulting in a molecular symmetry group  $M_{S4} = S_2^*$  of order 4 isomorphous to  $C_{2v}$  as also shown in Table 11. The correlations are straightforward, if one remembers that mirror operations  $\sigma$  in the point groups correspond



**Figure 13** The  $C_{2v}$  structure of the ozone molecule  $O_3$  (compare Table 11). There are three equivalent frameworks with nucleus 1, 2, or 3 in the middle, respectively. [After Quack (1977) by permission.]

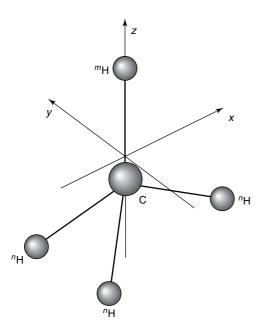
Species						Class		
		$C_{2v}$	Е	$C_2$	$\sigma_{ m yz}$	$\sigma_{xz}$		$\Gamma(S_2^*) \uparrow S_3^*$
		$S_2^*$	E	(12)	$E^*$	(12)*		
$\overline{C_{2\mathrm{v}}}$	$S_2^*$							
$\overline{A_1}$	$A^+$		1	1	1	1	$T_z$	$A_1^+ + E^+$
$A_2$	$A^{-}$		1	1	-1	-1	$R_z(u, v, w)$	$A_1^- + E^-$
$B_1$	$\mathrm{B}^-$		1	-1	-1	1	$T_z$ , $R_y$	$A_2^- + E^-$
$B_2$	$\mathrm{B}^{+}$		1	-1	1	-1	$T_{y}, R_{z}$	$A_2^+ + E^+$

**Table 11** Character table for  $C_{2v}$  and  $S_2^*$  with the induced representation  $\Gamma(S_2^*) \uparrow S_3^*$  (after Quack (1977)).

to inversions ( $E^*$  perhaps in combination with some permutations).

The exchange degeneracy corresponding to each of the three nuclei 1, 2, 3 being placed alternately at the center position generates the induced representation  $\Gamma(M_{S4}) \uparrow S_3^* = \Gamma(S_2^*) \uparrow S_3^*$  shown in the last column of Table 11, which can be computed using equations (73)–(75).

In practice, this can be read directly from Tables 10 and 11 in such a simple case by "reading the character and correlation tables backward" (following Watson (1965)) and adding parity (+ or -). Of course, one might first write down the character table of  $S_3^*$  from the direct product  $S_3$  (Table 10) with  $S^*$  (Table 4) explicitly. Our notation for  $S_2^*$ 



**Figure 14** Equilibrium structure of the CH<sub>3</sub>D molecule and axes definitions  $(n = 1, m = 2 \text{ for CH}_3D)$ , a similar definition applies to CHD<sub>3</sub> with n = 2, m = 1, but a shift of the center of mass). [After Ulenikov *et al.* (2010) by permission.]

follows the following convention:

$$\Gamma_m(S_n) \uparrow S_n^* = \Gamma_m^+ + \Gamma_m^- \tag{80}$$

where the exponent indicates parity (see also below). As noted above, the correspondence of the observed level structure with the structure defined by the last column of Table 11 defines the molecular symmetry group  $M_{\rm sg}$ .

We note that the subgroup  $M_{\rm sg}$  of feasible permutation-inversion operations does not always contain  $E^*$  and for clarity we also discuss here one such example, the CH<sub>3</sub>D molecule.

Figure 14 shows the  $C_{3v}$  equilibrium geometry of CH<sub>3</sub>D with the corresponding axis definitions (m = 2, n = 1, if one inverts this to m = 1, n = 2 one has equivalently CHD<sub>3</sub>). In this example, the group of feasible permutationinversion operations obviously does not contain the inversion  $E^*$  and thus is not a direct product group of  $S^*$  with some permutation group  $S_n$ . Indeed, the point group  $C_{3v}$  of order 6 with elements given in the top row of Table 12 is isomorphous to the molecular symmetry group of the same order  $M_{S6}$  with elements given by the second row. The three mirror operations  $\sigma_v$  correspond to combined permutationinversion operations as indicated. Using the same symbols  $A_1, A_2, E$  for the irreducible representations of  $C_{3v}$ and of  $M_{S6}$ , one obtains the character table (Table 12). The last columns of this table provide the induced representations  $\Gamma_m(M_{S6}) \uparrow S_3^*$ , with the direct product group

**Table 12** Character table for  $C_{3v}$  and the isomorphous group  $M_{S6}$  with the induced representation  $\Gamma(M_{S6}) \uparrow S_2^*$  (after Quack (1977)).

$C_{3v}$	Class	E	$2C_3$	$3\sigma_{\rm v}$	
$M_{S6}$ species	Class	E	2(123)	3(12)*	$\Gamma_m \uparrow S_3^*$
$A_1$ $A_2$		1 1	1 1	1 -1	$A_1^+ + A_2^-  A_2^+ + A_1^-$
E		2	-1	0	$E^+ + E^-$

species notation according to Table 10 and equation (80). These induced representations provide the usually unresolved tunneling substructure of each rovibronic level of  $CH_3D$  described by the rigid  $C_{3y}$  point group species.

One recognizes that each level has a substructure of sublevels of different parity (+ and -), but in the case of  $A_1$  and  $A_2$  levels in  $C_{3v}$  different permutation symmetry in  $S_3^*$  (A<sub>1</sub>  $\to$  A<sub>1</sub><sup>+</sup> + A<sub>2</sub><sup>-</sup> and A<sub>2</sub>  $\to$  A<sub>2</sub><sup>+</sup> + A<sub>1</sub><sup>-</sup>) is also present. The motional species  $\Gamma_m$  combine with the nuclear spin species  $\Gamma_{ns}$  resulting from the three identical protons (fermions) in CH3D to the only Pauli-allowed total species  $A_2^+$  or  $A_2^-$ ;  $\Gamma_m \otimes \Gamma_{ns} = A_2^\pm$ . The  $2^3$  nuclear spin functions for the three protons form a reducible representation  $D_R = 4A_1^+ + 2E^+$ , where the four  $A_1^+$ functions correspond to a total (H<sub>3</sub>)-nuclear spin I=3/2 $(-3/2 \le M_I \le +3/2)$  and the two E<sup>+</sup> functions to total (H<sub>3</sub>)-nuclear spin I=1/2 ( $M_I=\pm 1/2$ ). One may write the nuclear spin multiplets as  ${}^4A_1^+$  and  ${}^2E^+$ . Therefore, the motional (rovibronic) wavefunctions of species A<sub>2</sub><sup>+</sup> and  $A_2^+$  occur with nuclear spin species  $A_1^+$  and I=3/2 and the motional species  $E^+$  and  $E^-$  occur with the nuclear spin species  $E^+$  (and I = 1/2). The  $A_1^{\pm}$  motional species have no partner among the nuclear spin functions to provide Pauli-allowed total species and thus do not occur. Assigning a symmetry species in  $S_3^*$  provides more information on the (sub)level structure of CH3D than just  $C_{3v}$  species. For instance, in reality, the  $A_1$ and  $A_2$  levels (in  $C_{3v}$ ) have no tunneling substructure and a well-defined parity (- for  $A_1$  in  $C_{3v}$  and + for  $A_2$  in  $C_{3v}$ ). The E levels in  $C_{3v}$  have two components of + and - parity. The structure from the nuclear spin  $(I_D = 1)$  of the deuterium nucleus is to be added, but does not change the symmetry considerations. The situation described here with the example of CH<sub>3</sub>D and  $C_{3y}$  arises in a qualitatively similar way for all semirigid nonplanar molecules, with details depending on the relevant symmetry groups and their induced representation. We see one further example with groups of higher order below (CH<sub>4</sub>). In practice, one first derives in such cases the point group species by conventional methods (Herzberg 1945, 1950, 1966, Wilson et al. 1955) and then calculates the sublevel structure from the induced representation. We have discussed here the basic concepts for simple cases. Complex molecules are discussed in Schnell 2011: Group Theory for High-resolution Spectroscopy of Nonrigid Molecules, this handbook.

An interesting situation arises in the degenerate electronic ground state of the molecular ion  $CH_4^+$  or the ion  $CH_3D^+$  derived from  $CH_3D$  (Wörner and Merkt 2009). Jahn–Teller distortion then results in an equilibrium structure of  $CH_4^+$  with two long and two short bonds, corresponding to the  $C_s$  point group in the case of  $CH_3D^+$ . However, the tunneling splittings are large, on the order of several  $cm^{-1}$ ; thus,

one may again use  $M_{S6}$  and  $S_3^*$  for a full classification of levels, similar to CH<sub>3</sub>D. The zero-point energy difference is found to be  $\Delta E_0^0 \ge hc$  100 cm<sup>-1</sup> for the two isomers with D being positioned either at the "long" or at the "short" bond and thus resulting in different ground-state properties for these and tunneling being suppressed by the asymmetry in the effective potential as in similar cases (see Section 6.8 and Quack and Suhm 1991a,b). This case and further isotopomers of the methane cation have been studied experimentally and theoretically in much detail with numerous important results on Jahn–Teller and tunneling dynamics by Wörner and Merkt (2009).

## 6.5 De facto Nuclear Spin Symmetry Conservation in Cases with Chemical Reaction

As pointed out by Quack (1977), chemical reactions even with the possibility of scrambling of all the identical nuclei may still show some selection rules on internal levels of the individual reactant and product molecules, thus showing in this sense de facto nuclear spin symmetry conservation with reaction. An example of some general importance ranging from basic reaction dynamics to astrophysics is provided by the following reaction (Quack 1977):

$${\rm H_2}^+ + {\rm H_2} \longrightarrow {\rm H_3}^+ + {\rm H} \quad \Delta_R {\rm H_0}^0 \simeq -170 \, {\rm kJ \, mol^{-1}}$$
(81)

From what we have seen above, selection rules for this reaction can be derived using the groups  $S_4$ ,  $S_4^*$  (Tables 13 and 14) and the induced representations  $\Gamma(S_{2,2}) \uparrow S_4$  and  $\Gamma(S_3) \uparrow S_4$ . The character table for the direct product group  $\Gamma(S_{2,2}) = S_2 \otimes S_2$  is readily obtained from Table 9 for  $S_2$  and  $S_4^*$  is the direct product  $S_4 \otimes S^*$ . The reaction has been discussed in detail by Quack (1977) and the readers should be able to derive the relevant results on their own, using the tables and equations reviewed here.

 ${\rm H_3}^+$  occurs accordingly in the form of two nuclear spin isomers with motional symmetry species  ${\rm A_2}$  (in  $S_3$ , nuclear spin I=3/2, weight 4, "ortho" modification) and E (nuclear spin I=1/2, weight 2, para modification), whereas the motional symmetry  $A_1$  in  $S_3$  is Pauli forbidden ("weight = 0"). One finds (Quack 1977) that from pure para  ${\rm H_2}$  and  ${\rm H_2}^+$  ( $j={\rm even}$ ) one cannot produce ortho  ${\rm H_3}^+$  by reaction (81) (i.e.,  $A_2$  species in  $S_3$  or  $A_2'$  or  $A_2''$  in the point group  $D_{3h}$  of the symmetrical molecular ion  ${\rm H_3}^+$  in the electronic ground state). This selection rule is of obvious importance for reactions of cold  ${\rm H_2}$  and  ${\rm H_2}^+$  to form  ${\rm H_3}^+$  under astrophysical (interstellar) conditions also including the early universe when only hydrogen and  ${\rm He}$  (with little Li and D) were available for molecule and consequently star

D/G)	$T_{ m d}$ $M_{S24}$	E E	8 <i>C</i> <sub>3</sub> 8(123)	$3C_2$ $3(12)(34)$	6S <sub>4</sub> 6(1234)*	6σ <sub>d</sub> 6(12)*	$\Gamma(S_4) \downarrow S_3$	$\Gamma(M_{S24}) \uparrow S_4^*$
$\frac{P(S_4)}{S_4}$	S <sub>4</sub>	E	8(123)	3(12)(34)	6(1234)	6(12)	Α.	A + 1 A -
[4] [1 <sup>4</sup> ]	$A_1$ $A_2$	1	1	1	-1 -2	-1	$egin{array}{c} A_1 \ A_2 \ \hline \end{array}$	$A_1^+ + A_2^-  A_2^+ + A_1^-$
$[2^2]$ $[2, 1^2]$	$\mathbf{F}_{1}$	2 3	$-1 \\ 0$	2 -1	0	0 -1	$E$ $E + A_2$	$E^{+} + E^{-}$ $F_{1}^{+} + F_{2}^{-}$
[3,1]	$F_2$	3	0	-1	-1	1	$E + A_1$	$F_2^+ + F_1^-$

**Table 13** Character table for the isomorphous groups  $S_4$ ,  $T_d$ , and  $M_{S24}$  with the induced representation  $\Gamma(M_{S24}) \uparrow S_4^*$  and the subduced representation  $\Gamma(S_4) \downarrow S_3$ .  $P(S_4)$  is the partition for  $S_4$  (after Quack (1977)).

**Table 14** Character table for the permutation inversion group  $S_4^* = S_4 \otimes S^*$ .

	$\Gamma(S_4^*)$	Е	8(123)	3(12)(34)	6(1234)	6(12)	$E^*$	8(123)*	3(12)(34)*	6(1234)*	6(12)*
[4] <sup>+</sup>	$A_1^+$	1	1	1	1	1	1	1	1	1	1
[4]-	$A_1^{\frac{1}{2}}$	1	1	1	1	1	-1	-1	-1	-1	-1
$[1^4]^+$	$A_2^{\frac{1}{+}}$	1	1	1	-1	-1	1	1	1	-1	-1
$[1^4]^-$	$A_2^{\frac{2}{2}}$	1	1	1	-1	-1	-1	-1	-1	1	1
$[2^2]^+$	$\mathrm{E}^{\frac{z}{+}}$	2	-1	2	0	0	+2	-1	+2	0	0
$[2^2]^-$	$\mathrm{E}^-$	2	-1	2	0	0	-2	1	-2	0	0
$[2, 1^2]^+$	$F_1^+$	3	0	-1	1	-1	3	0	-1	1	-1
$[2, 1^2]^-$	$F_1^{\frac{1}{2}}$	3	0	-1	1	-1	-3	0	1	-1	1
$[3,1]^{+}$	$F_2^{\stackrel{1}{+}}$	3	0	-1	-1	1	3	0	-1	-1	1
[3,1]-	$F_{2}^{\frac{2}{-}}$	3	0	-1	-1	1	-3	0	1	1	-1

formation. The survival of de facto symmetry even with reactions including exchange, based on the approximate de lege symmetry assumed here, has thus consequences for important "real-life" situations. Brilliant experiments by Uy *et al.* (1997) and Cordonnier *et al.* (2000) were able to establish consequences of these selection rules.

Other simple selection rules of similar type are readily derived as well (Quack 1977).

Another important, more complex reaction, which has been discussed on the basis of the groups  $S_5^*$  and  $S_5$  (Table 15), is also of potential astrophysical interest:

$$H_3^+ + H_2 \longrightarrow H_2 + H_3^+$$
 (82)

Here, one needs to consider the induced representations  $\Gamma(S_{2,3}^*) \uparrow S_5^*$ . One finds that certain restrictions on combinations of symmetry species of internal states exist, although repeated reactive collision of the type (82) can lead to scrambling of both ortho and para  $H_2$  and  $H_3^+$  (Quack 1977). Isotopic variants of this reaction such as

$$D_3^+ + H_2 \longrightarrow DH_2^+ + D_2 \tag{83}$$

$$D_3^+ + H_2 \longrightarrow D_2 H^+ + HD \tag{84}$$

have been discussed theoretically concerning their selection rules using the relevant smaller groups (Quack 1977) and have also been investigated experimentally in some detail (Gerlich 1993).

Another reaction of some relevance that can be studied on the basis of  $S_5^*$  and the relevant subgroups is

$$H^{+} + CH_{4} \longrightarrow CH_{3}^{+} + H_{2} \quad \Delta_{R}H_{0}^{0} \simeq -375 \text{ kJ mol}^{-1}$$
(85)

This reaction can proceed through the most interesting highly excited, quasi-bound intermediate CH<sub>5</sub><sup>+</sup> with scrambling of all protons, but still some approximate "de facto" symmetry conservation survives (Quack 1977).

We limit the discussion of details of these reactions and refer to the original literature cited for further information, although the reader should be able to derive all these selection rules on the basis of the tables and equations given here.

Photochemical reactions including radiationless transitions (Jortner *et al.* 1969) have been discussed by Quack (1983b). A special class of photochemical reactions, photoionization, has been treated by Signorell and Merkt (1997). Symmetry corrections for statistical theories including classical trajectory calculations have been discussed (Quack 1977), whereas exact quantum and semiclassical dynamics include symmetry rules implicitly (Miller 1975).

**Table 15** Character table for  $S_5$  (and essentially also  $S_5^*$ , noting that the  $\Gamma_m^-$  have the signs of the characters changed with all starred operations).

Table 15	Cilai actei	table for	os (and es	sciillaiiy aiso	os, noung mar	m $m$	d uic signs of uic	ciialacteis ciia	ngcu wiui aii su	<b>Table 15</b> Chalacter (able 10) 35 (and essentially also $3_5$ , noting that the $1_m$ have the signs of the characters changed with an statical operations).	
Ь	$\Gamma_m$	E	10 (12)	20 (123)	15 (12)(34)	30 (1234)	20 (123)(45)	24 (12345)	$\Gamma_m \downarrow S_4$	$\Gamma_m \downarrow S_{2,3}$	$\Gamma_m^+ \downarrow M_{S24}$ $(\Gamma_m^- \downarrow M_{S24})$
[5]	$A_1$	1	1	1	1	1	1	1	$A_1$	$A_1$	A <sub>1</sub>
[1 <sup>5</sup> ]	$A_2$	П	1	1	1	-1	-1		A <sub>2</sub>	$B_2$	A <sub>2</sub>
[4,1]	$\vec{G}_1$	4	2	П	0	0	1	<u> </u>	$A_1 + F_2$	$A_1+B_1+E_1\\$	$A_1 + F_2$
$[2,1^3]$	$\mathbf{G}_2$	4	-2	П	0	0	1	1	$A_2 + F_1$	$A_2 + B_2 + E_2$	$\begin{array}{c} (A2 + \Gamma_1) \\ A_2 + F_1 \\ \end{array}$
[3, 2]	$H_1$	S	1	1	1	1		0	$\mathrm{E} + \mathrm{F}_2$	$A_1+E_1+E_2$	$\begin{array}{c} (\mathbf{A}_1 + \mathbf{r}_2) \\ \mathbf{E} + \mathbf{F}_1 \\ (\mathbf{r}_1 + \mathbf{r}_2) \end{array}$
$[2^2, 1]$	$H_2$	8	-11	-1	1	-	1	0	$\mathtt{E} + \mathtt{F}_1$	$B_2+E_1+E_2$	$\begin{array}{c} (E+F_2) \\ E+F_1 \\ (E+F_2) \end{array}$
$[3, 1^2]$	Π	9	0	0	-2	0	0	1	$\mathrm{F}_1 + \mathrm{F}_2$	$A_2 + B_1 + E_1 + E_2$	$(E + F_1)$ $F_1 + F_2$ $(F_1 + F_2)$

For the subduced representations  $\Gamma_m^\pm(S_5^*) \downarrow S_4^*$  and  $\Gamma_m^\pm(S_5^*) \downarrow S_{2,3}^*$ , one has  $+ \leftrightarrow +$  and  $- \leftrightarrow -$ . Furthermore, one has the subduced representation  $\Gamma_m^+ \downarrow M_{S24}$  (with  $\Gamma_m^- \downarrow M_{S24}$  in parentheses) (after Quack (1977)).

### 6.6 De lege Nuclear Spin Symmetry Violation on Long Timescales

The previous results were all derived on the basis of assuming that de lege violation of nuclear spin symmetry and parity are sufficiently small to be neglected. As already discussed for parity violation, the effects of a violation in some symmetric hamiltonian  $\hat{H}_0$  by a symmetry-violating contribution  $\hat{H}_1$  become important whenever the separation of close-lying zero-order energies is of the same magnitude or smaller than the symmetry-violating coupling matrix elements  $V_{1(n,m)}$ :

$$|\Delta E_{0(n,m)}| = |E_{0,m} - E_{0,n}| \lesssim |V_{1(n,m)}|$$
 (86)

However, even if one has, in the opposite case,

$$|\Delta E_{0(n,m)}| \gg |V_{1(n,m)}|$$
 (87)

there are, of course, slight mixing effects from the symmetry violation, but these are usually without dynamical and spectroscopic consequences, unless investigated by special techniques of extreme sensitivity. The eigenfunctions  $\Psi_n$  and  $\Psi_m$  then correspond to almost pure symmetry species of the group of the hamiltonian  $H_0$ .

Even when the coupling  $V_{1(n,m)}$  is small, though, symmetry breaking as implicit in equation (86) can become important, when  $\Delta E_{0(n,m)}$  is very small, indeed. Such cases of symmetry-breaking ortho-para mixing have been reported by experiments in the frequency domain for the diatomic molecules  $^{127}I_2$ , where rotation-vibration levels with different nuclear spin symmetry can become almost degenerate at very high energy near the dissociation limit of  $I_2$ , where several electronic states can be mixed (Pique *et al.* 1984). At low energies in a nondegenerate electronic ground state of a homonuclear diatomic molecule, such situations are precluded.

In polyatomic molecules, close degeneracies with  $\Delta E_{1(n,m)} \approx 0$  of states with different nuclear spin symmetry are much more abundant due to the much richer spectral structures of  $\hat{H}_0$ . Close degeneracies are even enforced for certain levels of highly symmetrical molecules. For instance, in the octahedral molecules SF<sub>6</sub>, such nuclear spin symmetry-breaking mixings were reported in experiments using saturation spectroscopy on the  $\nu_3$  fundamental band of the triply degenerate stretching vibration near 950 cm<sup>-1</sup> (Bordé *et al.* 1980).

Nuclear spin symmetry-breaking mixings in polyatomic molecules serve as a catalyzing mechanism in the collisional interconversion of nuclear spin isomers of polyatomic molecules. Such interconversions were studied theoretically and experimentally at an early stage for methane by Curl *et al.* (1967) and a historical review of

this research can be found in an article by Pitzer (1987). It is now generally accepted that under ordinary temperature and low-pressure conditions for molecules such as methane, H2CO, CH3F, and ethylene, one finds pressure proportional to pseudo-first-order rate constants for interconverting nuclear spin isomers on the order of k' = $(k \cdot p \text{ mbar}) = 10^{-3} \text{ s}^{-1}$  corresponding roughly to lifetimes of about an hour or less for pressures in the millibar range, where the collisional transfer occurs via the near degenerate "catalytic" quantum levels. This work is reviewed by Oka 2011: Orders of Magnitude and Symmetry in Molecular **Spectroscopy**, this handbook and Chapovsky and Hermans (1999). Recently, 10<sup>9</sup> times faster conversion rate constants were reported for the vinyl radical isotopomers H<sub>2</sub>CCD, and D<sub>2</sub>CCD by Tanaka et al. (2004) and Tanaka (2009). There have been claims of the preparation of samples of stable, long-lived para and ortho H2O, which allegedly could be stored for months at 255 K (Tikhonov and Volkov 2002). However, these results could not be reproduced or confirmed in our experiments in Zurich (Albert et al. 2006) nor any other research group, to our knowledge, and thus should be considered questionable. At present, it would be safe to say that no adequate proof exists so far for longlived (days or months) nuclear spin isomers of any polyatomic molecule under ordinary pressure and temperature conditions (see Section 6.7, however, for results in supersonic jets). Proposals have been made to study nuclear spin symmetry violation in selectively laser excited molecules, which might also be used on H<sub>2</sub>O (Quack 1995a).

The order of magnitude estimates by equations (86) and (87) are valid for discrete spectra. Other considerations apply for continuous or quasicontinuous spectra. The selection rules for scattering via intermediate complexes with possibility of scrambling discussed in Section 6.5 apply to continua, where, strictly speaking,  $\Delta E_{0(n,m)} = 0$ .

Then, the relevant intramolecular interconversion time of nuclear spin isomers  $\tau_{ICns}$  in relation to the lifetime  $\tau_{complex}$  of the intermediate collision complex should be considered. If  $\tau_{complex} \ll \tau_{ICns}$ , then the selection rule remains valid, with  $\tau_{ICns}$  falling in the range 1 ns to 1 s, depending on the complex considered, and  $\tau_{complex} \ll 1$  ns at higher collision energies, usually, although longer lifetimes do exist at low collision energies or for large polyatomic complexes.

Another special class of systems, which show very close degeneracies leading potentially to nuclear spin symmetry mixing, involves high Rydberg states to be studied in high-resolution photoelectron spectroscopy (*see also* Merkt *et al.* 2011: **High-resolution Photoelectron Spectroscopy**, this handbook). Even effective parity violation might be induced by the very close degeneracies arising in high Rydberg states.

We conclude this section with the observation that near degenerate levels with substantial nuclear spin symmetry mixing in the eigenstates can be used as intermediates in a radiative transition scheme very similar to Figure 8 to produce superpositions of ortho and para quantum states, for example. This could be used for some interesting studies, but so far such experiments do not exist.

## 6.7 Nuclear Spin Symmetry and Parity (Conservation and Violation) for Methane and Methanoid Molecules XY<sub>4</sub>

In the previous section, we discussed the interconversion of nuclear spin isomers on long timescales. On shorter timescales, methane and other molecules show nuclear spin symmetry conservation when cooled under collisional conditions, for instance, in supersonic jets (Amrein et al. 1988). The case of methane and symmetrical methanoid molecules with respect to other spectroscopic properties in relation to symmetry in some detail is also worth discussing. This will allow us to illustrate some aspects of the problem, which are of general importance. Going back to the work of van't Hoff (1887), methane is known to have a tetrahedral equilibrium structure corresponding to the point group  $T_{\rm d}$ . Table 13 shows the character table of this point group together with the molecular symmetry group of feasible permutation-inversion operations  $M_{S24}$  and the symmetric group of permutations of four identical particles  $S_4$ .

While these groups are all isomorphous and thus have the same character table, they are not the same groups as the group elements correspond to different physical operations.  $S_4$  would not be the proper group to describe the species of energy levels of methane when tunneling splittings due to inversion are not resolved, but the group  $M_{S24}$ is.  $M_{S24}$  does contain permutations with inversion such as  $(12)^*$  corresponding to the mirror operation  $\sigma_d$ , but it does not contain  $E^*$  and (12). When one includes the description of tunneling sublevels due to inversion of the hydrogen atoms at the central carbon atom, which has a transition state at a very high barrier of about 440 kJ mol<sup>-1</sup>, very close to the dissociation energy (Pepper et al. 1995, Marquardt and Quack 2004), the group  $S_4^*$  with character table (Table 14) is the appropriate group to label the species of all levels. Given the extremely small tunneling splittings expected for all spectroscopic states of methane at modest energies well below the dissociation threshold, one might think that  $S_4^*$  is not useful for the description of methane spectroscopy at low energy. However,  $S_4^*$  does include useful physical information on the symmetry properties of methane wavefunctions even if tunneling splittings are not resolved. To illustrate this, Table 17 shows the lowest rotational levels with their motional species  $\Gamma(T_d)$  in  $T_d$ and  $\Gamma(S_4^*)$  in  $S_4^*$  and the corresponding Pauli-allowed total nuclear spin I arising for the four protons of spin 1/2. These assignments are readily obtained by the following steps. One first assigns the point group species in  $T_d$  allowed for each angular momentum quantum number J, with  $(2J+1)^2$  nearly (but not exactly) degenerate levels of approximate energy

$$E_J = hcBJ(J+1) \tag{88}$$

This is achieved by calculating the reduction of the positive representations  $D_{+}^{J}$  or  $D_{g}^{J}$  of the three-dimensional rotation–reflection group to the subgroup  $T_{d}$  (Wilson 1935, Herzberg 1966, Hougen 1963, 1971).

This reduction is shown in Table 16, which summarizes the result in a convenient form valid in principle for all J, although the energy level structure for very high values of J will deviate substantially from equation (88) (Quack 1975); a similar table has been given by Hougen (1976)). Indeed, even for low J, as seen in Table 17, the degeneracy is

**Table 16** Reduction of  $D_+^J$  to irreducible representations  $D_i$  of  $T_d$  (from Quack (1975)).

	J = 12n + m		2n + m	$n=0,1,2,\ldots$			
m	$D_+^J \downarrow (T_{\rm d}) = \sum_i n^i D_i$						
	$D_i =$	$A_1$	$A_2$	Е	$F_1$	F <sub>2</sub>	
			$n_i$ :	=			
0		n + 1	n	2 <i>n</i>	3 <i>n</i>	3 <i>n</i>	
1		n	n	2n	3n + 1	3n	
2		n	n	2n + 1	3n	3n + 1	
3		n	n+1	2n	3n + 1	3n + 1	
4		n+1	n	2n + 1	3n + 1	3n + 1	
5		n	n	2n + 1	3n + 2	3n + 1	
6		n+1	n+1	2n + 1	3n + 1	3n + 2	
7		n	n+1	2n + 1	3n + 2	3n + 2	
8		n+1	n	2n + 2	3n + 2	3n + 2	
9		n+1	n+1	2n + 1	3n + 3	3n + 2	
10		n+1	n+1	2n + 2	3n + 2	3n + 3	
11		n	n+1	2n + 2	3n + 3	3n + 3	

**Table 17** The lowest allowed rovibrational energy levels (term values  $\tilde{\nu}$ ) of <sup>12</sup>CH<sub>4</sub>, classified according to  $T_{\rm d}$  and  $S_4^*$  symmetry (after Pepper *et al.* (1995)).

$\overline{J}$	$\Gamma(T_{\rm d})$	$\Gamma(S_4^*)$	Nuclear spin (I)	$\tilde{v}$ (cm <sup>-1</sup> )
0	$A_1$	$A_2^-$	2	0
1	$F_1$	$\mathrm{F}_1^{ ilde{\mp}}$	1	10.48164867
2	E	$\mathbf{E}^{-}$	0	31.44212308
	E	$\mathrm{E}^{+}$	0	31.44212308
	$F_2$	$F_1^-$	1	31.44238895
3	$F_1$	$F_1^{\stackrel{1}{+}}$	1	62.8757825
	$F_2$	$F_1$	1	62.8768454
	$A_2$	$A_2^+$	2	62.8781733

slightly lifted according to the improved approximate term formula (Jahn 1938a,b, Hecht 1960a,b, Herzberg 1966):

$$E_J = hc \ B_v J(J+1) - D_v J^2 (J+1)^2 + D_v^{(t)} f(J, \gamma)$$
 (89)

where  $f(J, \gamma)$  increases roughly with  $J^2(J+1)^2$  and  $\gamma$  stands as an abbreviation for the symmetry species  $\Gamma(T_{\rm d})$  in  $T_{\rm d}$ . Results for  $f(J, \gamma)$  are given by Herzberg (1966) and Hecht (1960a,b), where we note that Hecht (1960a,b) uses a different convention for the symmetry labels (Section 6.9). Our convention is consistent with Herzberg (1966) and with species in  $M_{S24}$ . Because of the small term  $f(J, \gamma)$ , levels of different  $\gamma$  in  $T_{\rm d}$  have different energies, even when they have the same J. A detailed discussion of methane energy levels and spectra can be found in Albert  $et\ al.\ (2009)$  (see also Boudon  $et\ al.\ 2011$ : Spherical Top Theory and Molecular Spectra, this handbook).

To obtain the column for  $\Gamma(S_4^*)$  in Table 17, one then has to compute the induced representation  $\Gamma(M_{S24}) \uparrow S_4^*$  generated by the sublevels in  $T_{\rm d}$  and  $M_{S24}$ , which, in our convention, carry exactly the same labels. This is given in Table 13. In the next step, one calculates the reduced representation for the  $2^4=16$  nuclear spin functions of the four protons

$$D_{\rm R}({\rm CH_4}) = 5{\rm A_1}^+ + {\rm E}^+ + 3{\rm F_2}^+$$
 (90)

and notes that according to equation (22) the total Pauliallowed species are  $A_2^{\pm}$  (for four fermions). The  ${}^5A_1^{+}$  spin function has overall nuclear spin  $I = 2 \ (-2 \le M_I \le 2)$ , the  ${}^{3}F_{2}^{+}$  function has  $I = 1 \ (-1 \le M_{I} \le 1)$ , and the  ${}^{1}E^{+}$ function has I = 0 ( $M_I = 0$ ). The direct products of nuclear spin species and motional species  $\Gamma(S_4^*)$  in Table 17 result in the allowed sublevels shown; the other sublevels from the induced representation in Table 13 being forbidden by the Pauli principle. Given these assignments, the last column in Table 17 can then be calculated using equation (89) or more accurate spherical top Hamiltonians (see also Albert, Albert and Quack 2011: High-resolution Fourier Transform Infrared Spectroscopy and Boudon et al. 2011: Spherical **Top Theory and Molecular Spectra**, this handbook). One sees that the sublevels of different  $\gamma = \Gamma(T_d)$  have slightly different energies within the accuracy in Table 17, but E<sup>+</sup> and E<sup>-</sup> levels have the same energy. This results in the  $A_1, A_2, F_1$ , and  $F_2$  sublevels in  $T_d$  having a well-defined parity (+ or -), whereas the E levels in  $T_d$  have both + and - parity. At higher resolution, these levels will be split in two sublevels. The classification in  $(S_4^*)$  thus contains relevant information on total parity. Because the parity of the proton and of the <sup>12</sup>C nucleus is positive, Table 17 provides total parity including nuclear parity. Because <sup>13</sup>C has negative parity for the nucleus, the parities in Table 17 must all be reversed to obtain total parity for  $^{13}\text{CH}_4$  (+  $\rightarrow$  - and -  $\rightarrow$  +).

We can now draw some interesting conclusions following Amrein et al. (1988). The lowest level (J = 0) in methane has  $A_2^-$  species, negative parity, and nuclear spin I=2. It can be reached by a nuclear spin symmetry conserving collision from a J=3 level of positive parity  $(A_2^+)$ . The next level at J = 1 ( $F_1^+$ , J = 1) has positive parity and can be reached with nuclear spin symmetry conservation from the  $J = 2(F_1^-)$  with a parity changing collision. The following level is a triplet of two E<sup>+</sup> and E<sup>-</sup> (I=0) of the same energy within the accuracy of 10 significant digits given, and an  $F_1^-$  level that is 2.6587  $\times$  $10^{-4} \,\mathrm{cm}^{-1}$  higher in energy. The E<sup>±</sup> sublevels can be reached by nuclear spin symmetry conserving collisions from a higher level with J = 4 only  $(\Delta J = 2)$  and the  $F_1^-$  level can be reached from an  $F_1^-$  level with J=3. A short conclusion from Amrein et al. (1988) was that upon collisional relaxation from a room-temperature sample by a supersonic expansion to about 11 K, one has nuclear spin symmetry conservation, thus generating no thermal equilibrium of the three nuclear spin isomers at 11 K, whereas, within each nuclear spin isomer there is thermal equilibrium of rotational states.

Also there was no evidence of any difference in molecular parity changing and parity-conserving collisions, generating significant effects in the distribution of levels (*overall parity* is, of course, conserved in the collisions). These conclusions were later confirmed by other groups, as reviewed in Quack (1990), Herman *et al.* (2000), and (*see also* Snels *et al.* 2011: **High-resolution FTIR and Diode Laser Spectroscopy of Supersonic Jets**, this handbook).

Thus, on the timescale of the supersonic jet expansion, nuclear spin symmetry conservation in methane holds. These results were recently extended in collisional cooling cell experiments to a timescale of seconds (Niederer *et al.* 2009). Another more fundamental aspect concerns conservation of intramolecular parity in the level structure of methane shown in Table 17 and Figure 15 following Pepper *et al.* (1995). This figure is inspired by the level-crossing experiments of Ozier *et al.* (1970) and the work of Hougen (1971).

Such level crossing experiments in a magnetic field can be used to enforce violation of nuclear spin symmetry as well as molecular parity violation. The latter would be a never previously observed example, although the experiment with present-day technology seems very difficult and less promising than the experiments discussed in Section 4. The experiment outlined in Figure 15 still is of conceptual interest. In principle, the parity-violating potentials calculated for CH<sub>4</sub> by Bakasov *et al.* (1998b) could be a starting point. In practice, if such experiments were to be envisaged, CF<sub>4</sub>, CCl<sub>4</sub>, or P<sub>4</sub>, or even heavier systems with much

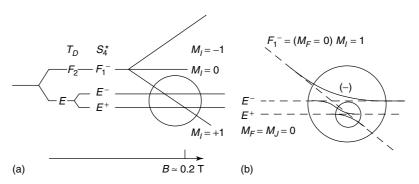


Figure 15 Scheme for crossings and avoided crossings in sublevels of the same rotational angular momentum J in methane CH<sub>4</sub> but different symmetry and nuclear spin (I = 0 with E and I = 1 with F) in the experiment by Ozier et al. (1970). (a) This shows the overall level behavior as a function of magnetic induction. For J = 2, the crossing is supposed to occur at 0.2 T (Hougen 1971), and each line would have a further smaller Zeeman splitting into five levels with  $M_J = 2$ , 1, 0, -1, -2. Furthermore, the crossings in the circle are avoided, as shown in detail in (b). Here, only the sublevels with the same total angular momentum F (= 2 for the example with J = 2) are shown with  $M_F = 0$  (there are similar schemes for the other values of  $M_F$ ). The crossing in the large circle between the  $F_1$  and  $E^-$  levels is strongly avoided, whereas the crossing between levels of positive and negative parity in the small circle could at most be weakly avoided by the parity-violating weak nuclear force. We assume that the zero-order (dashed lines)  $E^+$  level is below  $E^-$  similar to the work of Hougen (1971), where parity violation was not considered, but the opposite ordering is also possible and would result in otherwise equivalent schemes. The parity violation at the crossing would mix levels of different parity, creating potential chirality. It could be observed either by directly mapping the magnetic dipole transition frequencies at extremely high resolution Ozier et al. (1970) or by observing magnetic dipole forbidden transitions. [Reproduced from Pepper et al. (1995) by permission.]

larger parity-violating potentials would be more promising candidates.

A very interesting case, which can be described by the same symmetry considerations, but with more complex tunneling dynamics, arises for the methane cation CH<sub>4</sub><sup>+</sup>. As discussed in much detail by Wörner and Merkt (2009), Jahn-Teller distortion generates 12 equivalent minima of  $C_{2v}$  equilibrium geometry, which can be grouped into two sets of six, which are mirror images of each other, when one labels all protons. The barriers separating the minima within each set are about 1000 cm<sup>-1</sup> with a large tunneling splitting, whereas the barrier for stereomutation is about 5000 cm<sup>-1</sup> with a very small estimated tunneling splitting of less than  $10^{-7}$  cm<sup>-1</sup>. If one considers the tunneling sublevels with the large splittings as resolvable, the effective symmetry is similar to that of CH<sub>4</sub>. However, the "small" tunneling splitting for stereomutation in CH<sub>4</sub><sup>+</sup> is much larger than in CH<sub>4</sub> and thus would be resolvable at high resolution or when considering vibrationally excited states. Thus, the  $E^+/E^-$  splittings would be observable. We might note that there are hyperfine interaction contributions other than stereomutation tunneling to this splitting for molecules such as CH<sub>4</sub> and CH<sub>4</sub><sup>+</sup>, which are not truly chiral.

To conclude, we provide Table 18 of nuclear spin statistics for CH<sub>4</sub>, CD<sub>4</sub>, and Ru<sup>16</sup>O<sub>4</sub>, as this may illustrate some further aspects (from Quack (1977) and Snels *et al.* (1991)).

One information that can be read from this table is the statistical weight for A, E, and F levels. This is obtained by adding up all multiplets (2I+1) for each  $^{(2I+1)}\Gamma_K$  for the molecule and motional species considered. For instance, for A levels in T and  $T_d$ , this results in  $g_K = 5$  for CH<sub>4</sub>,

**Table 18** Pauli-allowed combinations of motional species  $\Gamma_m$  with nuclear spin species  $^{2I+1}\Gamma_K$ .

$\Gamma_m$			$^{2I+1}\Gamma_K(S_4^*)$			
T	$T_{\rm d}(M_{S24})$	$S_4^*$	Protons, CH <sub>4</sub>	Deuterons, CD <sub>4</sub>	Ru <sup>16</sup> O <sub>4</sub>	
A	$A_1$	A <sub>1</sub> <sup>+</sup>		${}^{9}A_{1}^{+} + {}^{5}A_{1}^{+} + {}^{1}A_{1}^{+}$	${}^{1}A_{1}^{+}$	
	$A_2$	$A_{1}^{+}$ $A_{2}^{-}$ $A_{1}^{+}$ $A_{1}^{-}$ $E^{+}$	${}^{5}A_{1}^{+}$ ${}^{5}A_{1}^{+}$	— —	_	
Е	Е	${ m A}_1^- \ { m E}^+$	$^{1}E^{+}$	${}^{9}A_{1}^{+} + {}^{5}A_{1}^{+} + {}^{1}A_{1}^{+}$ ${}^{5}E^{+} + {}^{1}E^{+}$	$^{1}A_{1}^{+}$	
F	$F_1$	$E^ F_1^+$	${}^{1}E^{+}$ ${}^{3}F_{2}^{+}$	${5E^{+} + {}^{1}E^{+} \atop {}^{3}F_{1}^{+} \atop {}^{7}F_{2}^{+} + {}^{5}F_{2}^{+} + {}^{3}F_{2}^{+} \atop {}^{7}F_{2}^{+} + {}^{5}F_{2}^{+} + {}^{3}F_{2}^{+} \atop {}^{3}F_{1}^{+}}$	_	
	F <sub>2</sub>	$F_2^{\frac{1}{2}}$ $F_2^{+}$		${}^{7}F_{2}^{+} + {}^{5}F_{2}^{+} + {}^{3}F_{2}^{+}$	_	
	Г'2	$F_1^2$	${}^{3}\overline{F_{2}^{+}}$	$\Gamma_2 + \Gamma_2 + \Gamma_2$ ${}^3F_1^+$	_	

 $g_K = 15$  for CD<sub>4</sub>, and  $g_K = 1$  for <sup>even</sup>Ru<sup>16</sup>O<sub>4</sub>. These are independent of the sublevel structure and can be easily obtained from the rotational subgroup T in the conventional way (Herzberg 1966, Wilson 1935, Wilson *et al.* 1955) and also by other methods (*see also* Oka 2011: **Orders of Magnitude and Symmetry in Molecular Spectroscopy**, this handbook).

However, the detailed structure in Table 18 contains much more information. For instance, the statistical weight for E levels (in T and  $T_{\rm d}$ ) of CH<sub>4</sub> is 2 from Table 18. However, one can see that this weight is due to a possibly resolvable parity degeneracy ( $^1E^+ + ^1E^-$ ) and not due to the rigorous  $M_I$  degeneracy (2I+1), which can be resolved only in external fields. It would be incorrect to

call the g = 2 for the  ${}^{1}E^{\pm}$  doublet a nuclear spin statistical weight; it is a parity degeneracy weight.

In addition, for CH<sub>4</sub>, the F levels all have a weight 3 (in T and  $T_{\rm d}$ ) and for CD<sub>4</sub>, they have a weight 18. However, for CH<sub>4</sub> this weight arises from a pure  $M_I$  degeneracy for I=1, with  $F_1$  in  $T_{\rm d}$ , giving an allowed overall species  $A_2^+$  of positive parity for  $F_1$  in  $T_{\rm d}$  and  $A_2^-$  for  $F_2$  in  $T_{\rm d}$ .

On the other hand, for CD<sub>4</sub>, the  $F_1$  and  $F_2$  levels in  $T_{\rm d}$  have a complex substructure containing both positive and negative parity and four different types of nuclear spin functions, two of which actually have the same overall spin (I=1), but different permutation symmetry, combining with different motional sublevels in  $S_4^*$ . Thus, a full analysis in terms of the sublevel structures in  $S_4^*$  contains a large amount of information, which is lost if one just calculates, say, "nuclear spin statistical" weights from the rotational subgroup T.

# 6.8 Symmetry Breaking by Nuclear Identity and Isotopic Mass Effects in Molecular Isotopomers

In the simplest form of the Born–Oppenheimer approximation, electronic energy is independent of nuclear mass and thus the potential  $\hat{V}_0$  in the zero-order hamiltonian  $\hat{H}_0$ —the potential hypersurface for nuclear motion—would appear to have the same (possibly very high) symmetry for different isotopomers (for instance, the series CH<sub>4</sub>, CH<sub>3</sub>D, CH<sub>2</sub>D<sub>2</sub>, CHD<sub>3</sub>, CD<sub>4</sub>). However, obtaining rotational–vibrational energies even on a perfectly symmetrical potential hypersurface will result in a breaking of that very high symmetry. We mention here briefly two types of such symmetry breakings, which result in particularly interesting effects.

The first type relates to the existence of distinguishable isotope isomers of different ground-state energies due to zero-point effects on an otherwise symmetrical potential energy hypersurface. A good example is the hydrogen-bonded dimer (HF)<sub>2</sub>, which exists in two interconverting structures distinguished by which hydrogen atom is "free" and which one is involved in the hydrogen bond.

$$F \longrightarrow H^{(2)} \longrightarrow F \longrightarrow F \longrightarrow H^{(1)} \longrightarrow H^{(2)}$$

$$(91)$$

This example was, indeed, the first one, in which the effect to be considered was studied on a full (six-) dimensional potential hypersurface with full dimensional quantum calculations (by diffusion quantum Monte Carlo, (Quack and Suhm 1991a)).

If the two hydrogen atoms are identical and the labels (1) and (2) serve just to distinguish between identical protons, then one has a symmetrical double-well potential for the process considered with a barrier corresponding to a  $C_{2h}$  saddle point of about  $350\,\mathrm{cm}^{-1}$  and a ground-state tunneling splitting of about  $0.66\,\mathrm{cm}^{-1}$  (see Quack and Suhm (1991a, 1995), Klopper *et al.* (1998b) for the theory and Howard *et al.* (1984) for experiments). When one substitutes one of the protons by a deuterium nucleus (thus, interprets now the upper index as mass number in equation (91)), then tunneling is suppressed and the two structures in equation (91) correspond to distinguishable isomers with different zeropoint energy and different dissociation energies for the processes (in simplified structural notation):

$$HFDF \longrightarrow HF + DF \quad D_0 \simeq 1150 \text{ cm}^{-1}$$
 (92)

DFHF 
$$\longrightarrow$$
 HF + DF  $D_0 \simeq 1080 \text{ cm}^{-1}$  (93)

Thus, reaction (91) has a reaction enthalpy  $N_A$   $\Delta E_0^0 = \Delta_R H_0^0 \cong 70 \text{ cm}^{-1}(hc)N_A$  at 0 K.

Whether these isotope isomers are actually observable separate species and  $\Delta_{\rm R} H_0^0$  has its usual meaning depends on whether one has

$$\Delta E_0^0 \gg \Delta E_{\rm T} = hc\Delta \tilde{\nu}_{\rm T} \tag{94}$$

where  $\Delta \tilde{v}_{\rm T}$  is the tunneling splitting in the symmetrical case. This situation applies to HFDF with  $\Delta \tilde{v}_{\rm T} \leq 0.7\,{\rm cm}^{-1}$  and  $\Delta E_0^0/hc \cong 70\,{\rm cm}^{-1}$  (Quack and Suhm 1991a,b, 1998, Klopper *et al.* 1998a,b, Oudejans and Miller 1997).

Such situations arise frequently; we have already mentioned above as another example the isotope isomers of  $CH_3D^+$ , with  $CH_3D_l^+$  and  $CH_3D_s^+$  where the index l and s indicate whether the CD bond is "long" or "short" in the distorted structure of the methane cation (Wörner and Merkt 2009). Nevertheless, in related cases, one has to test for inequality (94), in general.

This inequality obviously depends on several factors: not only on the height of the barrier and the reduced mass of the tunneling process but also on the mass difference between the two isotopes involved, which brings us to another interesting symmetry-breaking mass effect.

As pointed out in the conclusion of Quack (1977), the symmetry selection rules are essentially based on the identity of the nuclei and, therefore, introduce a mass-independent isotope effect in molecular reaction dynamics and spectroscopy. From a fundamental point of view, this would be of relevance for nuclear isomers, which are isotopes of essentially the same mass, differing only by the energy corresponding to a  $\gamma$ -quantum or even

more fundamentally the speculative "non-Pauli isotopes" of exactly the same mass. More practically, the symmetry selection rules introduce an extra isotope effect for heavier isotopes of rather similar mass, i.e., with a small *relative* mass difference. In this context, one may speculate whether unusual isotope effects found in some laboratory reactions of ozone and even in atmospheric ozone might include such symmetry-related effects, but the situation is presumably complex, combining several different effects, not necessarily dominated by any one type of effect (Mauersberger *et al.* 2005, Anderson *et al.* 1997). However, every satisfactory treatment of these isotope effects must include the symmetry-related isotope effects pointed out by Quack (1977).

# 6.9 Remarks on Nomenclature, Notations, and Conventions for Molecular Symmetry in Spectroscopy and Reaction Dynamics

The recommenced nomenclature for molecular symmetry is summarized briefly in Stohner and Quack 2011: Conventions, Symbols, Quantities, Units and Constants for High-resolution Molecular Spectroscopy, this handbook (see also Cohen et al. 2007). However, there is such a large variety of notations in common use that a few extra words may be useful. The standard point group symbols are well established and need little comment (Herzberg 1945, 1950, 1966) and (Wilson et al. 1955) (Merkt and Quack 2011: Molecular Quantum Mechanics and Molecular Spectra, Molecular Symmetry, and Interaction of Matter with Radiation, this handbook). For molecular symmetry groups of the permutation-inversion type following Longuet-Higgins, the situation is less coherent. There are at least three widely used types of notation. One follows essentially Longuet-Higgins (1963) using the symbol  $M_{Sx}$ for the molecular symmetry group of feasible permutationinversion operations of order x. A second notation uses simply  $G_x$  for "group of order x". In this handbook, the article by Schnell (see Schnell 2011: Group Theory for High-resolution Spectroscopy of Nonrigid Molecules, this handbook) uses this latter notation for some groups and it seems to go back to J. T. Hougen as a pioneer of the field. Another widely used notation for groups that are isomorphous to point groups is to use the point group symbol with an (M) added in parentheses, thus emphasizing the group elements being permutation-inversion operations. For instance for  $M_{S24}$ , one then uses  $T_{\rm d}(M)$ . This notation is used in the textbook by Bunker and Jensen (1998). Finally, in this handbook, Oka uses the symbol  $S_4^*/2$  for the same group. Thus, one has for the same group the symbols  $M_{S24}$ ,  $G_{24}$ ,  $T_{\rm d}(M)$  and  $S_4^*/2$ . For the full permutation and permutation-inversion group, Quack (1977) used the common symbol  $S_n$  and introduced  $S_n^* = S_n \otimes S^*$  with  $S_n$  being the "symmetric group" of permutations of n objects (Hamermesh 1962) and  $S^*$  the inversion group of elements  $(E, E^*)$  with  $E^*$  being the inversion of the coordinates at the origin. In this handbook, Oka (see Oka 2011: Orders of Magnitude and Symmetry in Molecular Spectroscopy, this handbook) uses this notation as we did in this article (note that "symmetric group" (of permutations) as defined above following standard mathematical convention is to be distinguished from "symmetry group"). While the multitude of notations for groups may be unfortunate, it can hardly create confusion.

In addition, the notation for group elements is relatively well established, with a few exceptions. Point group geometrical operations are fairly uniquely defined (Herzberg 1966, Wilson et al. 1955) with a few exceptions. The identity is most commonly represented by E (from German "Einheit" or "Einselement"). For the inversion of the coordinates at the origin, one frequently uses both P (for parity operation) and  $E^*$ . However, sometimes I (identity) is used instead of E (Herzberg 1945, 1950). In molecular spectroscopy,  $E^*$  is now most widely used for inversion operations, in order to avoid P, because P is also used for a general permutation. I has been used both for the inversion operation and for the inversion group (Mulliken 1941). Specific permutations are generally represented by the cyclic notation, for instance, (123) operating on the arrangement [1,2,3] generates

$$(123)[1, 2, 3] = [2, 3, 1] \tag{95}$$

but there exist other notations (Hamermesh 1962), which are, however, less widely used in spectroscopy. Generally, little ambiguity arises in these notations for group elements.

The situation is less favorable for symbols of symmetry species or irreducible representations. One convention uses exactly the point group symbols for species for a molecular symmetry group, which is isomorphous to point groups. For instance for NH<sub>3</sub>, one has  $D_{3h}(M)$  and  $A'_1$ ,  $A''_1$ ,  $A''_2$ ,  $A''_2$ , E', and E'' in this notation, used by Schnell 2011: **Group Theory for High-resolution Spectroscopy of Nonrigid Molecules**, this handbook. The systematic notation introduced by Quack (1977) uses either a letter symbol for the species of the permutation subgroup or the *partition* following group theoretical nomenclature (Hamermesh 1962). Parity in the permutation-inversion group is then indicated in addition by an exponent + or -.

Thus for methane, we have  $S_4^*$  with the totally symmetric species  $A_1^+$  or equivalently  $[4]^+$  and for the totally antisymmetric species one has  $[1^4]^-$  or  $A_2^-$  (Table 14). When one uses letter symbols, one can read the order of the representation from the letter: A, B, etc. with various indices are nondegenerate, E is twofold degenerate (originally from

the German "entartet"), F is triply degenerate, G fourfold, H fivefold, etc. (Table 15), simply following the letters of the alphabet as the order increases. For triply degenerate point group species instead of F, the symbol T is also widely used. The systematic nomenclature is used by Oka 2011: **Orders of Magnitude and Symmetry in Molecular Spectroscopy**, this handbook and in our article and it is suggested by Cohen *et al.* (2007) and (Stohner and Quack 2011: **Conventions, Symbols, Quantities, Units and Constants for High-resolution Molecular Spectroscopy**, this handbook). It is implicit in the work of Longuet-Higgins (1963).

There is an unfortunate alternative to the systematic nomenclature of molecular symmetry group species by denoting tunneling doublets with the point group symbol and adding + or - depending on the doublet sublevel. In this case, the letter symbol does not represent the species in the subgroup of pure permutations. This nomenclature was introduced by Hougen (1962, 1971) for methane. For instance, an A<sub>1</sub> level in T<sub>d</sub> generates a tunneling doublet  $A_1^+ + A_2^-$  or  $[4]^+ + [1^4]^-$  in  $S_4^*$  following the systematic nomenclature of Quack (1977), whereas the nomenclature of Hougen describes this as  $A_1^+ + A_1^-$ . The reason for this notation is that it retains the  $T_d$  nomenclature  $A_1$ and just labels the sublevels with + and -. This is used quite frequently. However, a severe disadvantage of this nomenclature is that one cannot read the permutation group species directly from the letter symbol. Indeed, the letter symbol then in general depends on the tunneling dynamics and will not be unique, whereas in the notation of Quack (1977) it is uniquely related to the permutation symmetry and the partition. Thus, we would strongly advocate using this notation. However, one must be aware of the multitude of conventions when comparing results in the literature.

The situation of notations and conventions is even more complex when considering other group theoretical approaches to treat nonrigid molecules. The isometric group of Bauder *et al.* (1974) is one example. We refer to the articles by Bauder 2011: **Fundamentals of Rotational Spectroscopy**, this handbook and the short historical summary by Mills and Quack (2002).

With the example of methane, we should also draw attention to the multitude of conventions used to specify symmetry species of eigenstates (Hecht 1960a,b, Herzberg 1966, Hougen 1962, Moret-Bailly 1965, Quack 1977). The conventions of Moret-Bailly (1965) are mostly used by the Dijon school (Berger 1977; *see also* Boudon *et al.* 2011: **Spherical Top Theory and Molecular Spectra**, this handbook).

A further variety of notations is introduced in the book by Harter (1993). It is slightly unfortunate that for a fundamental problem such as the symmetry of methane and tetrahedral molecules, in general, there is such a multitude of notations. At present, there seems little choice other than to be aware of this situation and to avoid the resulting pitfalls.

### 7 SYMMETRY, STATISTICS, DENSITIES OF STATES, AND THE DYNAMICS OF SYMMETRY VIOLATIONS

Pauca sed matura. ("Few, but mature", attributed to C. F. Gauss as his favourite motto)

#### 7.1 A Simple Mathematical Analogy

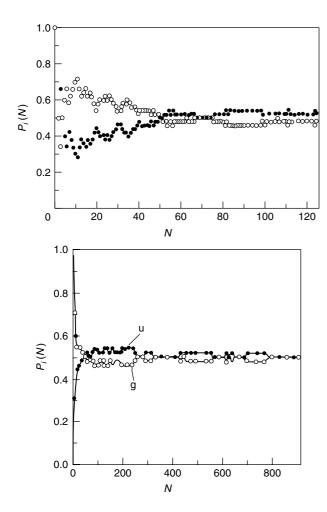
We briefly introduce here some basic statistical concepts of spectra as related to fundamental symmetries and symmetry violations starting out with a mathematical analogy in order to illustrate the origin of the statistical approach (Quack 1981, Quack and Troe 1981, Quack 1982). This approach follows three logical steps.

- We start out in each case with a well-defined mathematical problem and ask new questions concerning certain average quantities arising in the solutions to the mathematical problem. In spectroscopy, the mathematical problem might be the spectrum of eigenvalues of a hamiltonian.
- 2. We show that for these average quantities one has new mathematical structures and laws, which were not a priori obvious in the original mathematical problem. One might ask for the average spacing between energy levels in spectroscopy, for instance, as well as for other statistical properties of the level spacings, for instance, the probability density of finding two neighboring levels at some distance.
- 3. One derives new, possibly simpler mathematical equations for obtaining these average properties directly without solving the complete problem.

Let us consider as an example the infinite sequence of digits in the number e defined by the series expansion in equation (96):

$$e = \sum_{n=0}^{\infty} \frac{1}{n!} = 2.718281828459045235...$$
 (96)

The sequence of digits is perfectly well determined and easy to calculate, if one needs only a few digits, but the mathematical problem becomes very difficult, if we need, say,  $10^{15}$  digits and insurmountable if we want  $10^{100}$  digits, still negligibly small compared to infinity. Let us now ask for the probability f(n, N) to find the digit n (i.e.,  $0, 1, \ldots, 9$ ) at the Nth position in the series of digit.



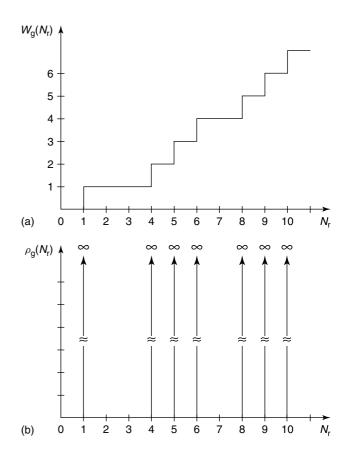
**Figure 16** Relative frequency of occurrence ("probability")  $P_{\rm g}(N)$  of even digits (open circles) and  $P_{\rm u}(N)$  of odd digits (filled circles) as a function of the number N of digits in the real number e. [After Quack (1981) by permission.]

Obviously, this is 0 or 1 whether one finds the given digit (say, 2). One can also ask for the probability  $f_g(N)$  or  $f_u(N)$ , whether one has an even or odd digit; again, this is 0 or 1 depending on the case. Let us now ask for a more average question, the relative frequency of even or odd digits up to the position N in the series

$$p_{\rm g}(N) = \frac{N_{\rm g}}{N_{\rm g} + N_{\rm u}} = \frac{N_{\rm g}}{N} = 1 - \frac{N_{\rm u}}{N} = 1 - p_{\rm u}(N)$$
 (97)

Figure 16 gives a graphical representation. It becomes obvious that this approaches  $p_{\rm g}(N) \simeq p_{\rm u}(N) \simeq 1/2$  for large N, a result that one might have expected, but is not so easy to prove. The mathematical proof for e does not seem to exist. However, it is proven that "almost all" real numbers (in the statistical sence) show this behavior (the so-called "absolutely normal" numbers).

One can now also describe this with another concept. One defines functions  $W_g(N_r)$  and  $W_u(N_r)$ , where  $N_r$  is



**Figure 17** (a) Number  $W_{\rm g}(N_{\rm r})$  of even digits as a function of the continuous real number  $N_{\rm r}$  for Euler's number e. (b) Density of even digits  $\rho_{\rm g}(N_{\rm r}) = {\rm d}W_{\rm g}(N_{\rm r})/{\rm d}N_{\rm r}$ .

now the set of continuous real numbers on the real axis.  $W_g$  is a staircase function, which increases by 1, when we hit an even number (Figure 17).  $W_g(N_r)$  may be called the total number of even digits up to  $N_r$ .

The corresponding derivative is a sequence of Dirac  $\delta$ -distributions and is called the *density*  $\rho_g(N_r)$  of even numbers (Figure 17)

$$\rho_{\rm g}(N_{\rm r}) = \frac{\mathrm{d}W_{\rm g}(N_{\rm r})}{\mathrm{d}(N_{\rm r})} \tag{98}$$

So far, the mathematical problem is identical to the original one in equation (96).

If we now average over a sufficiently large interval, the empirical finding of Figure 16 results in

$$\langle \rho_{\rm g}(N_{\rm r}) \rangle = \frac{\Delta W_{\rm g}(N_{\rm r}, \Delta N_{\rm r})}{\Delta (N_{\rm r})} = \frac{W_{\rm g}(N_{\rm r}'') - W_{\rm g}(N_{\rm r}'')}{N_{\rm r}'' - N_{\rm r}'} \simeq \frac{1}{2}$$
(99)

The average slope is just 0.5 in Figure 16. So far, this seems a rather trivial "structure" behind the series of digits, which one might guess anyway, although it is actually not really quite trivial.

Let us now consider a mathematical problem, with an average structure, which is not quite as easily guessed: the sequence and density  $\rho_p(N)$  of prime numbers on the real axis (we write now simply N), by analogy

$$\rho_{\rm p}(N) = \frac{\mathrm{d}W_{\rm p}(N)}{\mathrm{d}(N)} \tag{100}$$

with

$$W_{p}(N) = \sum_{i=0}^{\infty} h(N - P_{i})$$
 (101)

and the Heaviside step function

$$h(x) = 0$$
 for  $x < 0$  (102)

$$h(x) = 1 \quad \text{for } x > 0$$
 (103)

and  $P_i$  represents the *i*th prime number calculated by well-known algorithms for small *i*. Thus, rigorously

$$\rho_{\rm p}(N) = \sum_{i=1}^{\infty} \delta(N - P_i) \tag{104}$$

Figure 18 gives a graphical representation.

One might again ask for the average slope of the function in Figure 18 and following a conjecture due to Gauss

$$\langle \rho_{\rm p}(N) \rangle \simeq \frac{1}{\ln N}$$
 (105)

and

$$\langle W_{\rm p}(N)\rangle = \int_0^N \rho(x) \mathrm{d}x = \int_0^N \frac{\mathrm{d}x}{\ln x} = li(N)$$
 (106)

using the common symbol li(N) for the special function in equation (106). This type of question ultimately leads to a highly nontrivial mathematical problem (Hilbert's eighth problem or Riemann's hypothesis) and one intermediate result proven so far is

$$\lim_{N \to \infty} W_{\rm p}(N) = \frac{N}{\ln N} \tag{107}$$

The proof for this partial, asymptotic result was given by J. S. Hadamard and C. J. G. N. de la Vallée Poussin in 1896 almost a century after the original conjecture by Gauss. Riemann's hypothesis on the exact structure of the prime number series in terms of the  $\zeta$ -function remains unproven (Hardy and Wright 1979, Du Sautoy 2003).

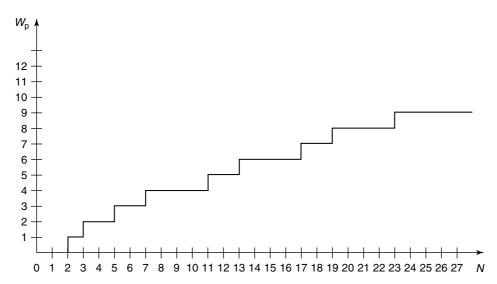
The basic formula (105) for the density of primes might not so easily have been guessed, but it is simple enough and certainly an interesting structure. If one interprets the density as proportional to the probability of finding a prime number in a given interval, one might now conjecture further structures, such as the density of pairs of primes (adjacent odd numbers being primes) as

$$\langle \rho_{\rm pp} \rangle \propto \langle \rho_{\rm p} \rangle^2 \propto \left(\frac{1}{\ln N}\right)^2$$
 (108)

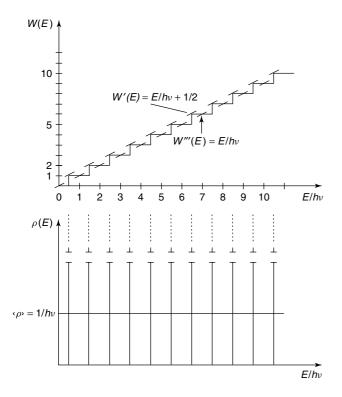
Whether this is true is not known.

### 7.2 Density of Quantum States of Harmonic Oscillators

The concepts of the previous section can be easily extended now for describing the solution of a typical spectroscopic problem, the density of quantum states of one or more



**Figure 18** Number  $W_p(N)$  of primes with  $P_i \leq N$ .



**Figure 19** Number of states W(E) and density of states  $\rho(E)$  for a harmonic oscillator.

harmonic oscillators. This results now from the solution of an eigenvalue problem of a simplified molecular hamiltonian.

Figure 19 again gives a graphical representation for one harmonic oscillator, simple enough as it may seem.

The spectrum is given by

$$E = \left(v + \frac{1}{2}\right)h\nu\tag{109}$$

The exact representation for the number of states W is

$$W(E) = \sum_{v=0}^{\infty} h(E - E_{v})$$
 (110)

$$\rho(E) = \frac{\mathrm{d}W(E)}{\mathrm{d}E} = \sum_{v=0}^{\infty} \delta(E - E_{v})$$
 (111)

The average slope is obviously

$$\langle \rho(E) \rangle \simeq \frac{1}{h\nu} \cong \frac{\Delta W}{\Delta E}$$
 (112)

and

$$\langle W(E) \rangle \simeq \frac{E}{h\nu} + \frac{1}{2} = \frac{E + E_z}{h\nu}$$
 (113)

where  $E_z$  is the zero-point energy (hv/2).

If one combines two spectra from a separable system according to equations (114) and (115)

$$\hat{H} = \hat{H}_1 + \hat{H}_2 \tag{114}$$

$$E_m = E_{n_1, n_2} = E_{n_1} + E_{n_2} (115)$$

the combined density of states  $\rho_{1,2}$  is obtained from the convolution

$$\rho_{1,2}(E) = \int_{x=0}^{x=E} \rho_2(x)\rho_1(E-x)dx = \rho_1 \otimes \rho_2 = \rho_2 \otimes \rho_1$$
(116)

This property can be seen very generally through the Laplace transformation (operator  $\hat{L}$ ) of the density of states defining the canonical partition function  $q(\beta)$ 

$$q(\beta) = \int_0^\infty \rho(E) \exp(-\beta E) dE = \hat{L}\rho(E) \qquad (117)$$

Inserting the  $\delta$ -functions from equation (111), one finds the usual representation of the partition function:

$$q(\beta) = \sum_{j=0}^{\infty} \exp(-\beta E_j) = \sum_{J=0}^{\infty} g_J \exp(-\beta E_J)$$
 (118)

where the two summations are distinguished by how one sums over degenerate states of the same energy  $E_J$  with statistical weight  $g_J$  (in statistical thermodynamics, one has  $\beta = 1/(kT)$ ).

From equation (118) one derives the well-known property of a partition function  $q_{1,2}$  for a spectrum obtained from combining two separable systems (equation 115), with  $E_{n_1}$  and  $E_{n_2}$ .

$$q_{1,2} = q_1 q_2$$

$$= \left[ \sum_{n_1=0}^{\infty} \exp(-\beta E_{n_1}) \right] \left[ \sum_{n_2=0}^{\infty} \exp(-\beta E_{n_2}) \right]$$

$$= \sum_{n_1=0}^{\infty} \sum_{n_2=0}^{\infty} \exp[-\beta (E_{n_1} + E_{n_2})]$$

$$= \sum_{m=0}^{\infty} \exp(-\beta E_m)$$
(119)

Making use of the general inverse Laplace transformation  $\hat{L}^{-1}$  with  $\hat{L}\hat{L}^{-1}=\hat{L}^{-1}\hat{L}=1$  (by definition), thus

$$\rho(E) = \hat{L}^{-1}q(\beta) = \frac{1}{2\pi i} \int_{c-i\infty}^{c+i\infty} q(\beta) \exp(\beta E) d\beta \quad (120)$$

one has

$$\rho_{1,2} = \hat{L}^{-1}(q_1 \cdot q_2) = \hat{L}^{-1}\hat{L}(\rho_1 \otimes \rho_2) = \rho_1 \otimes \rho_2 \quad (121)$$

where equation (121) makes use of the general property of the Laplace transformation that with  $q_1(\beta) = \hat{L}\rho_1$  and  $q_2(\beta) = \hat{L}\rho_2$  then  $q_{1,2} = q_1 \cdot q_2 = \hat{L}F$  with  $F = \rho_1 \otimes \rho_2$ , that is, the ordinary product in the space of Laplace transforms q corresponds to the convolution in the space of functions  $\rho$ . This is exact if all functions used are exact. If we use, instead, approximate densities of states from the continuous approximation for the harmonic oscillator (equation 112), one finds the total density of states of s harmonic oscillators, each with frequency  $v_i$ , by successive convolutions

$$\rho_{1,2,3...s}(E) = \frac{E^{s-1}}{(s-1)! \prod_{i=1}^{s} h\nu_i}$$
(122)

A slightly better approximation is obtained by introducing the total zero-point energy  $E_Z$  (cf. equation 113)

$$E_Z = \frac{1}{2} \sum_{i=1}^{s} h \nu_i \tag{123}$$

$$\rho_{1,2,3...s} = \frac{(E + aE_Z)^{s-1}}{(s-1)! \prod_{i=1}^{s} (h\nu_i)}$$
(124)

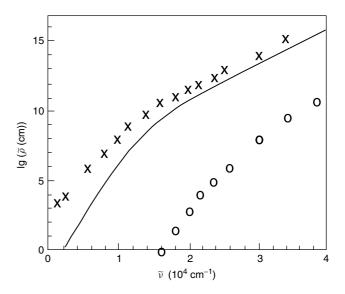
The parameter  $0 \le a \le 1$  can be adjusted to provide a best representation.

Figure 20 shows a result for the density of states for fluorobenzene  $C_6H_5F$  calculated with a=0, a=1 and obtained from an exact count (Quack 1980).

One sees the limitations of the approximations with a=1 (called *semiclassical density*) and a=0 (*classical density*), but the former is acceptable at the highest energy. There are good algorithms to carry out the convolutions exactly with discrete spectra, i.e., not using the continuous approximations (Beyer and Swinehart 1973) and there is a vast literature available on calculations of densities of states (Quack and Troe 1981, 1998). Figure 20 illustrates the very large values one obtains for  $\rho(E)$  at modest excitation energies in  $C_6H_5F$ .

Equation (124) gives an estimate for the mathematical "structure" of the average density-of-states function  $\rho(E)$  for s harmonic oscillators, just as  $\langle \rho_p(N) \rangle$  (equation 105) gives an estimate for the mathematical structure of the density of primes. In both cases, one can replace the approximate functional form by an exact count, in principle.

In a physical situation, of course, even the starting point of using the separable harmonic oscillator model for the hamiltonian is a very rough approximation. Here, we are interested in structures arising from symmetry.



**Figure 20** Decadic logarithm  $\lg (\tilde{\rho} \text{ (cm)})$  of densities of states  $\tilde{\rho}$  for 30 vibrational degrees of freedom in  $C_6H_5F$ , symbol x = "semiclassical" approximation with a=1 in equation (124)), symbol o = "classical" approximation (a=0 in equation 124). The line is from an "exact" count of the step function W(E) (from Quack (1980)). Wavenumbers are used with E=hc  $\tilde{v}$  and for the density  $\rho(E)=\tilde{\rho}/(hc)$ .

### 7.3 Densities of Molecular States for a Given Total Angular Momentum and Symmetry Species in the Molecular Symmetry Group

An interesting question concerns the distribution of total numbers W(E) and densities  $\rho(E)$  of vibrational and possibly vibrational—rotational states over the different possible symmetry species. The question arises both for applications in spectroscopy and for applications in dynamics (Quack 1977, 1983a, 1985, Quack and Troe 1998). Here, one generally needs densities of states for a given set of good quantum numbers. As a first step, one has then to calculate densities of states for a given total angular momentum quantum number J (Quack and Troe 1974, 1998). For prolate symmetric tops (or near-symmetric tops) with quantum number K, this takes the approximate form, for example,

$$\rho(E, J) = \sum_{K=0}^{J} g_K \rho_{\text{vib}} [E - J(J+1)B] - (A - B)K^2 - E_Z$$
(125)

where  $g_K = 1$  for K = 0 and  $g_K = 2$  for K > 0.  $E_Z$  is the total zero-point energy and A and B are the rotational constants (expressed as energies).  $\rho_{vib}$  is the vibrational density discussed in the previous section and can be computed either with approximate formulae or by counting algorithms (Beyer and Swinehart 1973, Stein and Rabinovitch 1973, Quack and Troe 1974, 1998).

Similarly, when now considering  $\rho(E, J, \Gamma_m^{\pm})$  and  $W(E, J, \Gamma_m^{\pm})$  with species in the permutation-inversion group, one can show that in the high-energy limit the following simple limiting equation is approached (Quack 1977, 1985):

$$\frac{\rho(E, J, \Gamma_m^{\pm})}{\rho(E, J, \Gamma_n^{\pm})} = \frac{W(E, J, \Gamma_m^{\pm})}{W(E, J, \Gamma_n^{\pm})} = \frac{[\Gamma_m^{\pm}]}{[\Gamma_n^{\pm}]}$$
(126)

 $[\Gamma_m^{\pm}]$  stands for the dimension of the irreducible representation  $\Gamma_m^{\pm}$ . One should note the *additional* motional degeneracy  $g_m = [\Gamma_m^{\pm}]$  of a level with symmetry species  $\Gamma_m^{\pm}$ . If one introduces a count of nondegenerate motional states without considerations from the Pauli principle, one would have

$$\rho_t(E, J, \Gamma_m^{\pm}) = [\Gamma_m^{\pm}] \rho(E, J, \Gamma_m^{\pm})$$
 (127)

and

$$W_t(E, J, \Gamma_m^{\pm}) = [\Gamma_m^{\pm}] \rho(E, J, \Gamma_m^{\pm})$$
 (128)

In actual fact, of course, each level of motional deneracy  $\Gamma_m^{\pm}$  combines with a nuclear spin wavefunction and degeneracy  $\Gamma_K^{\pm}$  to give a *nondegenerate* Pauli-allowed symmetry species  $\Gamma_{\text{Pauli}}^{\pm}$ 

$$\Gamma_m^{\pm} \times \Gamma_K^{\pm} = \Gamma_{\text{Pauli}}^{\pm}$$
 (129)

following equation (22). Degeneracies (2I + 1) arise only from the magnetic quantum numbers  $M_I$  with total nuclear spin I. Thus, at high energies, one could calculate densities of states without taking symmetry into account and then use equation (126) in order to derive the densities of states for each symmetry species.

The derivation of equation (126) uses as a starting point the fact that in the high-energy limit of classical mechanics the identical particles would become distinguishable. The appropriate symmetry group is  $S_1$ , with only one species  $\Gamma_1(S_1)$ . One can then show that the induced representation generated from the exchange degeneracy in  $S_n$  for n identical particles is a regular representation

$$b\Gamma_1(S_1) \uparrow S_n = bR(S_1) \uparrow S_n = bR(S_n) \tag{130}$$

where the regular representation R of any finite group satisfies

$$R = \sum_{m} f(\Gamma_m) \Gamma_m \tag{131}$$

$$f(\Gamma_m) = [\Gamma_m] \tag{132}$$

Briefly, this is the basis for equation (126) and we refer to Quack (1985) for a detailed discussion of the derivation.

By further relating the permutation-inversion groups to molecular symmetry groups and point groups, one can show that a similar equation holds quite generally for the species of these groups. Parity needs some special considerations for planar triatomic molecules (Quack 1985). Here, in general, one also has to take the high J limit. For the asymmetric rotor, one has

$$\frac{W(E, J, A^{+})}{W(E, J, A^{-})} = \frac{(J+1)^{(-1)^{J}}}{J}$$
(133)

For a symmetric rotor such as  $H_3^+$  in a symmetric vibronic state, for the 2J + 1 functions with even J = 6m, one has the reducible representation (as example)

$$D_{\rm r} = mR + A_1 \tag{134}$$

$$R = A_1^+ + A_1^- + A_2^+ + A_2^- + 2E^+ + 2E^-$$
 (135)

which approaches the regular limit for large m also with respect to  $S^*$ .

One also easily sees that the reduction in Table 16 approaches a regular representation for high J (and high m) for methane. Equation (126) was given by Quack (1975, 1977) and for special cases of some point groups surmised by Lederman  $et\ al.$  (1983) and Pechukas (1984), for a detailed discussion we refer to Quack (1985). This certainly provides insight in the approximate "structure" of densities of states. The results are also of interest in terms of symmetry breakings in the dynamics of polyatomic molecules at high energies and thus high densities of states.

## 7.4 Symmetry-breaking Dynamics of Polyatomic Molecules at High Densities of States

Equation (124) shows that for large s and large E, very high densities of states are obtained (Figure 20). In combination with equation (126), this guarantees that at some sufficiently high total energy E and angular momentum J, equation (86) will be satisfied for every pair of levels of different symmetry species, because the increase in the density of states (and thus the decrease of  $|\Delta E_{0(n,m)}|$ ) will be faster than a corresponding decrease in the typical couplings  $|V_{1(n,m)}|$ , at least for tightly bound molecular systems.

Thus, there will always be a point when there will be mixing and symmetry breaking along the lines discussed in Section 6.6. Indeed, for large polyatomic molecules, this is likely to happen at modest energies. Because of the larger  $|V_{1(n,m)}|$ , this arises for nuclear spin symmetry mixing at lower energies than for parity mixing. However, one must assume that on sufficiently long timescales of seconds or so, such symmetry breakings occur for all larger

polyatomic molecules at energies near the dissociation energy. Symmetry conservation or symmetry breaking will then only be a matter of the timescale considered in Table 8.

Symmetry is also essential when considering the statistical properties of level spacings in quantum systems (Mehta 1967). Characteristic functions are found for such statistical distributions, if one considers levels of a given set of good quantum numbers. The study of such statistical distributions is, thus, an alternative approach both to the analysis of high-resolution spectra and of the underlying fundamental symmetries. This is the motivation for this section. There are also important dynamical consequences (Quack 1978, 1982). Statistical concepts have been also used in studies of parity violation in the compound nucleus (Bowman *et al.* 1993).

### 8 OUTLOOK ON THE ANALYSIS OF FUTURE POSSIBLE EXPERIMENTS OF VARIOUS POSSIBLE SYMMETRY VIOLATIONS, ON THE QUESTION OF TIME-REVERSAL SYMMETRY, AND ON POSSIBLE TESTS OF CPT SYMMETRY

Dass ich erkenne, was die Welt im Innersten zusammenhält.

Faust (first scene at night), J. W. Goethe

If the particle masses are exclusively due to the Higgs mechanism, then parity **must** be violated . . . As it happens, the masses of all particles in the standard model are produced by the Higgs mechanism . . . it appears to be the deus ex machina of the masses of all particles.

Martinus Veltman (Veltman 2003)

We conclude this article with a section summarizing briefly the status of experiments on the various fundamental symmetry violations, in particular also molecular parity violation, and with an outlook on promises of new knowledge from such experiments and their theoretical analysis. We then address the much more speculative question of time-reversal symmetry violation in molecular physics as studied by spectroscopy and on possible spectroscopic tests of *CPT* symmetry.

### 8.1 Status of Nuclear Spin Symmetry Selection Rules and their Violation

Nuclear spin symmetry violation can be theoretically understood in the framework of the well-formulated electromagnetic interaction used in the traditional analysis of spectra. It is in this sense a less "fundamental" symmetry violation than the other symmetry violations. Nevertheless, because it gives rise to fairly "exact" good quantum numbers in spectroscopy and reaction dynamics, this symmetry acquires some kind of fundamental status. In addition, as compared to other, even more approximate symmetry rules such as the well-known rules due to Wigner and Witmer (1928) Herzberg (1966), Shuler (1953) and to Woodward and Hoffmann (1970), the detailed state-to-state symmetry rules based on the principles of parity and nuclear spin symmetry conservation (Quack 1977) are much more "exact", neglecting only very small terms in the hamiltonian and in those terms more fundamental.

While there have been some studies of these rules and their violations, as discussed in Section 6, the total number of such studies is still small and there remain many unexplored areas in this field. One expects important consequences in chemical systems at low temperatures, photochemical systems, astrophysics, in particular, also reactions in interstellar clouds, leading to not only star formation but also nuclear spin polarization generated in reactive and photoprocesses under fairly ordinary conditions. We think, therefore, that nuclear spin symmetry and its occasional violation has still great opportunities for future research, even if less fundamental than the symmetries that we discuss now.

#### 8.2 Status of Molecular Parity Violation

We have discussed this symmetry most extensively in this article, because it is just about at that frontier of research where the "impossible" is turned into something "possible". When we started our own investigations a few decades ago, it would have been considered impossible to investigate these effects experimentally. It would also have been considered impossible that the early approximate theories (Hegström *et al.* 1980) might give predictions on such simple systems as H<sub>2</sub>O<sub>2</sub>, that are incorrect by two orders of magnitude, but this was shown to be possible, indeed (see Section 3 and Bakasov *et al.* (1996, 1998a)). The theory of the field seems now rather well understood (Berger and Quack 2000b, Quack and Stohner 2005).

In the 1980s, even the high-resolution spectroscopic analysis of optical (IR, visible, UV) spectra of chiral molecules—a prerequisite for spectroscopic studies of parity violation in such molecules—appeared "impossible" (and it did not exist). Again, we were able to make such studies possible by the development of appropriate spectroscopic techniques (Quack 1990, Beil *et al.* 1994, Bauder *et al.* 1997, Albert and Quack 2007, 2011; *see also* Albert, Albert, and Quack 2011: **High-resolution Fourier Transform Infrared Spectroscopy**, this handbook). Thus, with

these advances, the high-resolution spectroscopic analysis for not too complex chiral molecules seems now straight-forward, even if not quite routine. This is then the essential stepping stone for ongoing spectroscopic investigations of molecular parity violation, as discussed in Section 4. Thus, while there exists still no successful spectroscopic experiment demonstrating molecular parity violation, we think that the outlook is now very bright, indeed, for the ongoing efforts.

We shall also be a little more precise in conclusion of this article in our outlook on possible outcomes of possible theories and experiments of the type discussed here in terms of obtaining fundamental, new knowledge. First, when we shall be able to measure and calculate parity-violating energy differences  $\Delta_{pv}E$  for relatively light molecules with very high precision, it should be possible to analyze the results in terms of a fundamental precision experiment on the Standard Model (SMPP, see Quack (2002), and Bakasov and Quack (1999)). In principle, this kind of thinking underlies the already existing experiments on parity violation in atomic spectra (Bouchiat and Bouchiat 1974, Bennett and Wieman 1999). However, these are limited to heavy atoms, which limit the precision of theoretical analyses (Bennett and Wieman 1999). The measurement of parity violation in light chiral molecules might overcome this limitation, thus providing new information beyond the atomic experiments. It may be useful to discuss this point in slightly more detail. It is well known (Schwarzschild 2005, Czarnecki and Marciano 2000) that the effective Weinberg parameter  $\sin^2 \Theta_{\rm w}$  is a function of Q, the four-momentum transfer between the interacting particles or effectively the energy range analyzed by the experiments. At high energy, the effective Weinberg parameter is well determined by the measurement of the properties of the Z-boson ( $\sin^2 \Theta_w = 0.231$ ) (Cohen *et al.* 2007). At lower energy, electron scattering leads to about  $\sin^2 \Theta_{\rm w} = 0.24$  (Anthony et al. 2005), whereas the lowest energy range is probed by spectroscopic measurements of atomic optical activity arising from parity violation. Here,  $\sin^2 \Theta_{\rm w}^{\rm eff} \simeq 0.236$  has been reported with large uncertainty, which is of the same order as the detected change with energy range, making the result, thus, almost useless (Bennett and Wieman 1999, Shabaev et al. 2005). In the analysis of the atomic experiments, an important source of uncertainty arises from the theoretical calculations, because experimental results are only available on heavy atoms, such as Cs, for which accurate calculations are difficult (Shabaev et al. 2005). Very large effects have recently been reported in experiments for Yb (Tsigutkin et al. 2009), but without reducing the theoretical uncertainties. Difficulties arise not only from the complicated electronic structure in heavy atoms but also from poorly known nuclear structure in heavy nuclei.

On the other hand, the close degeneracy of parity sublevels in chiral molecules leads to a maximum perturbation due to parity violation, which should become measurable for molecules involving only light atoms (up to Cl, say). Therefore, very accurate calculations of both electronic structure and knowledge of nuclear structure should be available. The outlook is thus more promising for the analysis of parity violation in chiral molecules, in spite of the additional complications arising from the necessary averaging over the multidimensional vibrational wavefunction (Quack and Stohner 2003).

The sensitivity of molecular parity violation to the effective Weinberg parameter is obvious from equations (26), (28), (31), and (33), where it enters through the weak charge  $Q_a$  of the nuclei. The use of isotopic chirality can be of interest here, because of compensations of contributions to the overall uncertainty in such molecules.

This is but one example of such an analysis of future experiments on molecular parity violation. Another possibility is to use the electroweak electron nucleus interaction in molecular parity violation to probe nuclear structure with respect to neutrons, which provide the dominant contribution, whereas the Coulomb interaction would provide a picture of the proton distribution in the nucleus. Of course in such future analyses, calculations would have to take nuclear structure into account explicitly.

Another obvious application of comparison of experiment and theory along those lines would be to test the theory for remaining fallacies.

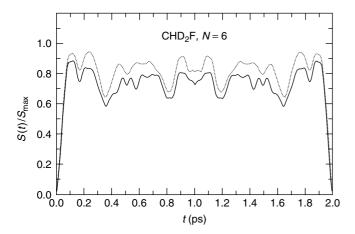
## 8.3 Time-reversal Symmetry Violation in Molecular Dynamics and Spectroscopy

As discussed in Section 2.5, the de facto violation of timereversal symmetry is common and considered to be the "standard interpretation" of the origin of the second law. On the other hand, the de lege violation of time-reversal symmetry has been demonstrated in particle physics for some time in the K-meson system (Adler 1995) and the B-meson system, but in molecular physics it remains a highly speculative topic. The situation here is quite different from parity violation in that we have no secure quantitative theory to predict the magnitude of the effects in molecules. Nevertheless, spectroscopic consequences of de lege time-reversal invariance has been considered for some time in molecular physics (Wigner 1932) and there exist experimental searches for its violation. We discuss here two lines of spectroscopic investigations. The first concerns the searches for permanent electric dipole moments in particles (e.g., electrons, neutrons), atoms, and molecules. It has been discussed that such a dipole moment in an energy eigenstate would be a signature of both de lege T- and an P-violation (Sandars 1968) and very small effects are even predicted within the Standard Model (SMPP) (Bernreuther and Suzuki 1991). The reason for studying atoms and molecules rather than elementary particles is the so-called enhancement factor for the electron electric dipole moment (Ginges and Flambaum 2004, Pospelov and Ritz 2005). For current experimental searches along these lines we refer to (Gomez et al. 2008, Hudson et al. 2002). Such experiments have provided various bounds, but no positive demonstration of an electron electric dipole moment, yet.

Quite a different approach would consist in a spectroscopic experiment in the time domain by observing the behavior after an explicit time reversal, that is, the reversal of all momenta and spins in a molecule at some moment of time, say, by means of an appropriately chosen external laser pulse applied to a time-dependent state of an excited polyatomic molecule. One might follow a suitably defined time-dependent coarse grained-quantum entropy  $S_{\rm Q}$  in the complex dynamics of the isolated molecule

$$S_{Q} = -k \sum_{j} \langle p_{j} \rangle \ln \langle p_{j} \rangle \tag{136}$$

where  $\langle p_j \rangle$  are averaged populations of levels in an appropriate hamiltonian (Luckhaus *et al.* 1993). Figure 21 shows such a result calculated from a spectroscopic time-reversal symmetric hamiltonian of highly excited CHD<sub>2</sub>F (Luckhaus *et al.* 1993). One might then speculate that for a very dense, complex spectrum, small time-reversal symmetry-violating terms in the dynamics would lead to a



**Figure 21** Time-dependent reduced intramolecular entropy for the subset of three coupled oscillators with six quanta of CH stretch initially excited (in the effective hamiltonian basis). Time reversal at t = 1 ps. (See discussion in the text.) (——)  $S_{\rm f}(t)/S_{\rm max}$  fine grained; (- - - -)  $S_{\rm Q}(t)/S_{\rm max}$  coarse grained. [After Luckhaus *et al.* (1993) by permission.]

deviation of the time-mirror symmetry in such an experiment (Quack 1997). There are no theoretical predictions on the expected magnitude and thus such proposals for experiments remain conceptual, speculative, and any real sufficiently precise experiment along those lines is expected to be very difficult.

### 8.4 CPT Symmetry and Fundamental Aspects of Time Reversal

We know from high-energy physics that the individual symmetries C, P, and T (also CP) are violated. After considering time-reversal experiments, one could now consider a similar experiment as depicted in Figure 21, however, much more complex and purely speculative, very far from realization, where at some point of time (momentum) reversal, one reconstructs the quantum state of such a molecule made of antimatter and with the enantiomeric chiral structure, that is, applying the operations *CPT* at the same time. In the current SMPP and many other fundamental theories in physics, this symmetry is considered exact. This implies the possibility of some form of a "time machine" by generating such a reversed state and by reapplying the same operation after some time repeating exactly the evolution of the system as was observed in past (if one did the experiment on a part of the universe, say, our planetary system, we could go back in history, generating say, a state in the year 1900 and then repeat history). Here, we are not interested in philosophical aspects, but we note that conceptually such experiments could be conceived; in particle physics, they can actually be carried out and show, so far without exception, CPT symmetry. Theoretically, this symmetry has been discussed in the framework of the CPT theorem (sometimes called Schwinger, Lüders, Pauli theorem), which can be derived by making some very broad and plausible assumptions (Schwinger 1953, Lüders 1954, 1957, Pauli 1955, Jost 1957).

In the spirit of our discussion in Section 2, exact *CPT* symmetry again corresponds to a "nonobservable", which could be absolute time direction if space and charge are specified (or a similar "absolute" charge or space direction with appropriate combinations of the other two). As discussed in Quack (1999), it would be impossible to communicate to a distant civilization the sense of rotation ("time direction") of a chiral molecular clock together with the specification of matter/antimatter and enantiomeric structure. However, with a violation of *CPT* symmetry, the corresponding nonobservable would become observable and the construction of an "absolute" molecular clock (with time direction) possible (Quack 1999).

CPT symmetry has a number of straightforward consequences in particle physics and spectroscopy, which can

be readily tested. For instance, the masses of particles and their antiparticles must be identical. Such tests have been carried out on the proton (antiproton) pair (Gabrielse et al. 1995) and the electron/positron pair (Dehmelt et al. 1999).

The sensitivity in these tests has reached the level of  $\Delta m/m \simeq 10^{-10}$  in the former and  $<10^{-14}$  in the latter case. In addition, the high-resolution spectra of the hydrogen atom and the antihydrogen atom are required by CPT symmetry to be identical and one might hope that an accuracy corresponding to  $\Delta m/m \simeq 10^{-16}$  might be reached in testing the equivalence of such spectra (Charlton et al. 1994, Zimmermann and Hänsch 1993, Gabrielse et al. 2007, Gabrielse et al. 2008). While so far it is difficult to generate and trap neutral antihydrogen atoms in order to do spectroscopy, we have suggested a variant of using a comparison of the  $H_2^+$  ion, i.e.,  $(p^+, p^+, e^-)$  and its antimatter counterpart  $\overline{H}_2^-$ , i.e.,  $(\overline{p}^-, \overline{p}^-, e^+)$  (Quack 2000, 2008). Such ions could be more easily stored in traps and investigated spectroscopically at high accuracy. This would make up for the higher complexity of the spectra.

Finally, at the most fundamental level, we have proposed to use this scheme to test for basic de lege violations of the CPT symmetry in chiral molecules (Quack 1993b, 1994b, 2003). This can be done with high precision by finding different  $\Delta_{pv}E$  in molecules and their enantiomers made of antimatter ( $\Delta E_{pv}^*$  refers here to  $\Delta_{pv}E$  of a molecule made of antimatter, with a different meaning to the asterisk "\*" than that in Figure 7). This is shown in the scheme of Figure 22 (Quack 1994b, 2003). It turns out that this approach might achieve an accuracy  $\Delta m/m \simeq 10^{-30}$ . One could conceive such experiments using large, chiral clusters of hydrogen vs antihydrogen (possibly ions; see Quack (2003, 2006)).

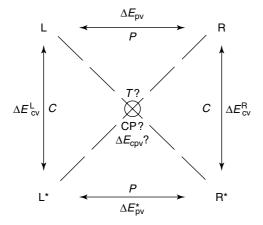


Figure 22 Scheme for a CPT test with spectroscopy on chiral molecules. The question marks indicate currently open questions in spectroscopic research. [After Quack (1993b, 1994b) by permission.]

The spectroscopic experiment on CPT symmetry violation would involve a measurement of spectra of chiral molecules (say L in Figure 22) and their antimatter enantiomers R\* in Figure 22. A difference in spectra of R\* and L, say, in the IR, would prove CPT violation. The sensitivity of this experiment is expected to be higher than in any other proposed experiment so far (see Quack (1994b) for a discussion).

Future experiments on CPT symmetry violation are a highly speculative subject and current wisdom assumes that CPT symmetry is valid (Barron 1994). However, again the history of parity violation may teach us a lesson here. About 150 years ago, Pasteur speculated about possible fundamental origins of chirality (called *dissymmetry* by him) in terms of a possible fundamental symmetry violation in "cosmic forces", which today we might call parity violation (see the citations in Section 3 and Quack (1989b, 2002)). On the other hand, during the century following Pasteur's discovery of molecular chirality, left-right symmetry was emphasized and even taken for granted, that is, rigorous parity conservation in all aspects of fundamental dynamics. Prominent proponents include van't Hoff, Einstein, Hund, and many others (see Quack 1989b, 2002). The discovery of parity violation in  $\beta$ -decay in 1956–1957 clearly changed our view on the space inversion symmetry or parity. But still, initially parity violation might have been considered as a very special, slightly curious effect important only for some special phenomena such as  $\beta$ -decay (Table 2). However, a further theoretical understanding of the underlying symmetry violation gained over the past half century has led to the view that this symmetry violation is essentially related to even basic theoretical structures of matter in the standard model. Thus, from this point of view, as expressed by Veltman (2003), cited also literally at the start of this section, parity violation is not some curiosity but parity must be violated if we want to understand the structure of matter as we do today. It is tempting to make a similarly strong but speculative statement at the other end of the structure of matter, that is, biomolecular homochirality in the evolution of life. However, at this time, such a statement would be premature (Quack 2002). A better understanding of molecular chirality in relation to parity violation may provide some progress in this area as well.

In a final speculation, we might reinterpret the scheme of Figure 22 by calling L the "left-handed" ordinary electron neutrino  $\nu_e$  and R\* its "right-handed" counterpart, the antineutrino  $\overline{\nu}_e$  (and similarly for the other types of neutrinos). It is known that the ordinary counterpart, the right-handed "matter neutrino"  $\nu_e(R)$ , is absent in the Standard Model. If, however, the L/R symmetry violation leads to a very heavy counterpart with a mass equivalent  $m[v_e(R)]c^2 \gg 100 \,\text{GeV}$ , then such particles might not yet have been seen in particle physics, although they might exist as stable particles and even be important in cosmology as contributors to dark matter. As this field is already full of speculations, it might be permissible to add one more.

#### **ACKNOWLEDGMENTS**

The work summarized here has profited from the contributions of numerous coworkers cited in the list of references, from fruitful interactions and discussion with Frédéric Merkt, and I am also particularly indebted to Ruth Schüpbach for her help in preparing the article. Our work is supported financially by the Schweizerischer Nationalfonds and by ETH Zürich.

### **END NOTES**

<sup>a.</sup>The original is in German: "Es gibt also zweierlei kartesische Koordinatensysteme, welche man als 'Rechtssysteme' und 'Linkssysteme' bezeichnet. Der Unterschied zwischen beiden ist jedem Physiker und Ingenieur geläufig. Interessant ist, dass man Rechtssysteme bzw. Linkssysteme an sich nicht geometrisch definieren kann, wohl aber die Gegensätzlichkeit beider Systeme." (Einstein 1922). See also Quack (1999) and the translation of the citation in Quack (2002, 2004b).

b-Having seen how much the ideas of Galois have been fruitful in many branches of analysis, geometry, and even mechanics, one may rightly hope that their power will become evident even in mathematical physics. What else do the effects of natural phenomena represent, if not a succession of infinitesimal transformations, the invariants of which being the laws of the universe (freely translated here from the French original).

<sup>c.</sup>Peter Biermann has suggested weakly interacting right handed neutrinos with  $2\,\text{keV} \le m_o^2 \le 4\,\text{keV}$  ("WIN") providing energetic radiation by a very slow decay, on cosmological grounds (P.L. Biermann 12th Brioni conference, Brijuni 2010).

#### ABBREVIATIONS AND ACRONYMS

CIS configuration interaction singles

eV electron volt

GeV giga electron volt  $(10^9 \text{ eV})$ 

IR infrared

IVR intramolecular vibrational redistribution MC-LR multiconfiguration linear response approach

MeV mega electron volt  $(10^6 \text{ eV})$ meV milli electron volt  $(10^{-3} \text{ eV})$  RHF restricted Hartree-Fock

SMPP Standard Model of Particle Physics

TeV tera electron volt  $(10^{12} \text{ eV})$ 

#### REFERENCES

Abe, K., Abe, R., Adachi, I., Ahn, B.S., Aihara, H., Akatsu, M., Alimonti, G., Asai, K., Asai, M., Asano, Y. *et al.* (2001) Observation of large CP violation in the neutral B meson system. *Physical Review Letters*, **87**(9), 091802-1–091802-7.

Adler, R. et al. (1995) (CPLEAR collaboration). Direct measurement of T violation in the neutral kaon system using tagged K<sup>0</sup>, K<sup>0</sup> at LEAR, in *Proceedings of the IV International Symposium on Weak and Electromagnetic Interactions in Nuclei*, Ejiri, H., Kishimoto, T., and Salo, T. (eds), World Scientific, Singapore, pp. 53–57.

Albert, S., Albert, K.K., Hollenstein, H., Tanner, C.M., and Quack, M. (2011) Fundamentals of rotation–vibration spectra, in *Handbook of High-resolution Spectroscopy*, Quack, M. and Merkt, F. (eds), John Wiley & Sons, Ltd., Chichester, UK.

Albert, S., Albert, K.K., and Quack, M. (2003) Very-high-resolution studies of chiral molecules with a Bruker IFS 120 HR: the rovibrational spectrum of CDBrClF in the range 600–2300 cm<sup>-1</sup>, in *Trends in Optics and Photonics (TOPS)*, Optical Society of America, Washington, DC, pp. 177–180, Vol. 84.

Albert, S., Albert, K.K., and Quack, M. (2004) Rovibrational analysis of the  $\nu_4$  and  $\nu_5 + \nu_9$  bands of CHCl<sub>2</sub>F. *Journal of Molecular Structure*, **695**, 385–394.

Albert, S., Albert, K.K., and Quack, M. (2011) High-resolution Fourier transform infrared spectroscopy, in *Handbook of High-resolution Spectroscopy*, Quack, M. and Merkt, F. (eds), John Wiley & Sons, Ltd., Chichester, UK.

Albert, K.K., Albert, S., Quack, M., Stohner, J., Trapp, O., and Schurig, V. (2005) High resolution IR spectrum of D<sub>1</sub>-ethylene oxide: recent results, in *Proceedings Nineteenth Colloquium on High Resolution Molecular Spectroscopy, Salamanca, Spain, 11–16 September 2005*, Bermejo, D., Doménech, J.L., and Moreno, M.A. (eds), p. 248 (presses of the Univ. Salamanca).

Albert, S., Bauerecker, S., Boudon, V., Brown, L.R., Champion, J.-P., Loëte, M., Nikitin, A., and Quack, M. (2009) Global analysis of the high resolution infrared spectrum of methane  $^{12}\text{CH}_4$  in the region from 0 to  $4800 \sim \text{cm}^{-1}$ . *Chemical Physics*, 356(1-3), 131-146.

Albert, S., Bauerecker, S., Quack, M., and Steinlin, A. (2007) Rovibrational analysis of the  $2\nu_3$ ,  $3\nu_3$  and  $\nu_1$  bands of CHCl<sub>2</sub>F measured at 170 and 298 K by high-resolution FTIR spectroscopy. *Molecular Physics*, **105**(5), 541–558.

Albert, S., Boudon, V., and Quack, M. (2001) The infrared spectrum of CDBrClF: A rovibrational analysis of the  $\nu_5$  band. *Chimia*, **55**, 645.

Albert, S., Meier, B.H., Quack, M., Seyfang, G., and Trabesinger, A. (2006) On the possibility of stable nuclear spin symmetry isomers in  $H_2O$ . *Chimia*, **60**(7/8), 476.

Albert, S. and Quack, M. (2007) High resolution rovibrational spectroscopy of chiral and aromatic compounds. *ChemPhysChem*, **8**(9), 1271–1281.

- Amann, A. (1991) Chirality—a superselection rule generated by the molecular environment. Journal of Mathematical Chemistry, **6**(1), 1–15.
- Amoretti, M., Amsler, C., Bonomi, G., Bouchta, A., Bowe, P., Carraro, C., Cesar, C.L., Charlton, M., Collier, M.J.T., Doser, M. et al. (2002) Production and detection of cold antihydrogen atoms. Nature, 419(6906), 456-459.
- Amrein, A., Quack, M., and Schmitt, U. (1988) High-resolution interferometric Fourier transform infrared absorption spectroscopy in supersonic free jet expansions: Carbon Monoxide, Nitric Oxide, Methane, Ethyne, Propyne, and Trifluoromethane. Journal of Physical Chemistry, 92(19), 5455-5466.
- Amsler, C., Doser, M., Antonelli, M., Asner, D.A., Babu, K.S., Baer, H., Band, H.R., Barnett, R.M., Bergren, E., Beringer, J. et al. (2008) Review of particle physics. Physics Letters B, 1-1340.**667**(1−5), Particle Properties http://pdg.lbl.gov.
- Anderson, S.M., Hülsebusch, D., and Mauersberger, K. (1997) Surprising rate coefficients for four isotopic variants of O +  $O_2 + M$ . Journal of Chemical Physics, **107**(14), 5385–5392.
- Anthony, P.L., Arnold, R.G., Arroyo, C., Bega, K., Biesiada, J., Bosted, P.E., Bower, G., Cahoon, J., Carr, R., Cates, G.D. et al. (2005) Precision measurement of the weak mixing angle in Møller scattering. Physical Review Letters, 95(8), 081601.
- Arigoni, D. and Eliel, E.L. (1969) Chirality due to the presence of hydrogen isotopes at noncyclic positions, in Topics in Stereochemistry, Allinger, N.L. and Eliel, E.L. (eds), John Wiley & Sons, Inc., pp. 127-243. Vol. 4.
- Arimondo, E., Glorieux, P., and Oka, T. (1977) Observation of inverted infrared Lamb dips in separated optical isomers. Optics Communications, 23(3), 369-372.
- Bakasov, A., Berger, R., Ha, T.K., and Quack, M. (2004) Ab initio calculation of parity-violating potential energy hypersurfaces of chiral molecules. International Journal of Quantum Chemistry, 99(4), 393-407.
- Bakasov, A., Ha, T.K., and Quack, M. (1996) Ab initio calculation of molecular energies including parity violating interactions, in Chemical Evolution, Physics of the Origin and Evolution of Life, Proceedings of the 4th Trieste Conference (1995), Chela-Flores, J. and Raulin, F. (eds), Kluwer Academic Publishers, Dordrecht, pp. 287–296.
- Bakasov, A., Ha, T.K., and Quack, M. (1997) Studies of parity violation in chiral molecules: molecular physics vs. accelerators and the  $Z^{3+\delta}$  amplification law. Chimia, 51, 559.
- Bakasov, A., Ha, T.K., and Quack, M. (1998a) Ab initio calculation of molecular energies including parity violating interactions. Journal of Chemical Physics, 109(17), 7263-7285.
- Bakasov, A., Ha, T.K., and Quack, M. (1998b) Parity violating potentials for molecules and clusters, in Proceedings of the Symposium on Atomic and Surface Physics and Related Topics, SASP 98, Going/Kitzbühel, Austria, Hansel, A. and Lindinger, W. (eds), Institut für Ionenphysik der Universität Innsbruck, pp. 4–17, 4–20.
- Bakasov, A., Ha, T.K., and Quack, M. (1999) Ab initio calculation of molecular energies including parity violating interactions (Erratum ad Vol 109, p. 7263, 1998). Journal of Chemical Physics, 110(12), 6081.

- Bakasov, A. and Quack, M. (1999) Representation of parity violating potentials in molecular main chiral axes. Chemical *Physics Letters*, **303**(5–6), 547–557.
- Barra, A.L., Robert, J.B., and Wiesenfeld, L. (1986) Parity nonconservation and NMR observables calculation of TI resonance frequency differences in enantiomers. Physics Letters A, 115(9), 443-447.
- Barra, A.L., Robert, J.B., and Wiesenfeld, L. (1987) Parity non conservation: NMR parameters in chiral molecules. *Biosystems*, **20**(1), 57–61.
- Barra, A.L., Robert, J.B., and Wiesenfeld, L. (1988) Possible observation of parity nonconservation by high-resolution NMR. Europhysics Letters, 5(3), 217-222.
- Barron, L.D. (1994) CP violation and molecular physics. Chemical Physics Letters, **221**(3–4), 311–316.
- Bauder, A. (2011) Fundamentals of rotational spectroscopy, in Handbook of High-resolution Spectroscopy, Quack, M. and Merkt, F. (eds), John Wiley & Sons, Ltd., Chichester, UK.
- Bauder, A., Beil, A., Luckhaus, D., Müller, F., and Quack, M. (1997) Combined high resolution infrared and microwave study of bromochlorofluoromethane. Journal of Chemical Physics, **106**(18), 7558–7570.
- Bauder, A., Meyer, R., and Günthard, H.H. (1974) Isometric group of non-rigid molecules—new approach to symmetry groups of non-rigid molecules. Molecular Physics, 28(5), 1305 - 1343.
- Beil, A., Hollenstein, H., Monti, O.L.A., Quack, M., and Stohner, J. (2000) Vibrational spectra and intramolecular vibrational redistribution in highly excited deuterobromochlorofluoromethane CDBrClF: experiment and theory. Journal of Chemical Physics, 113(7), 2701–2718.
- Beil, A., Luckhaus, D., Marquardt, R., and Quack, M. (1994) Intramolecular energy-transfer and vibrational redistribution in chiral molecules - experiment and theory. Faraday Discussions, **99**. 49–76.
- Beil, A., Luckhaus, D., and Quack, M. (1996) Fermi resonance structure and femtosecond quantum dynamics of a chiral molecule from the analysis of vibrational overtone spectra of CHBrClF. Berichte der Bunsen-Gesellschaft für Physikalische Chemie, 100(11), 1853–1875.
- Beil, A., Luckhaus, D., Quack, M., and Stohner, J. (1997) Intramolecular vibrational redistribution and unimolecular reaction: concepts and new results on the femtosecond dynamics and statistics in CHBrClF. Berichte der Bunsen-Gesellschaft für Physikalische Chemie, 101(3), 311-328.
- Bennett, S.C. and Wieman, C.E. (1999) Measurement of the 6S - > 7S transition polarizability in atomic cesium and an improved test of the standard model. Physical Review Letters, **82**(12), 2484–2487.
- Berger, H. (1977) Classification of energy-levels for polyatomicmolecules. *Journal De Physique*, **38**(11), 1371–1375.
- Berger, R. (2003) Molecular parity violation in electronically excited states. Physical Chemistry Chemical Physics, 5(1), 12-17.
- Berger, R. (2004) Parity-violation effects in molecules, Chapt. 4, in Relativistic Electronic Structure Theory, Schwerdtfeger, P. (ed), Elsevier, Amsterdam, pp. 188-288, Part 2.

- Berger, R. and Quack, M. (2000a) Electroweak quantum chemistry of alanine: parity violation in gas and condensed phases. *ChemPhysChem*, **1**(1), 57–60.
- Berger, R. and Quack, M. (2000b) Multiconfiguration linear response approach to the calculation of parity violating potentials in polyatomic molecules. *Journal of Chemical Physics*, **112**(7), 3148–3158.
- Berger, R., Gottselig, M., Quack, M., and Willeke, M. (2001) Parity violation dominates the dynamics of chirality in dichlorodisulfane. *Angewandte Chemie-International Edition*, 40(22), 4195–4198.
- Berger, R., Laubender, G., Quack, M., Sieben, A., Stohner, J., and Willeke, M. (2005) Isotopic chirality and molecular parity violation. *Angewandte Chemie-International Edition*, **44**(23), 3623–3626.
- Berger, R., Quack, M., Sieben, A., and Willeke, M. (2003a) Isotopic chirality and molecular parity violation, *Proceedings of the 18th Colloquium High Resolution Moecular Spectroscopy*, Dijon, Paper F4, p. 161.
- Berger, R., Quack, M., Sieben, A., and Willeke, M. (2003b) Parity-violating potentials for the torsional motion of methanol (CH<sub>3</sub>OH) and its isotopomers CD<sub>3</sub>OH, <sup>13</sup>CH<sub>3</sub>OH, CH<sub>3</sub>OD, CH<sub>3</sub>OT, CHD<sub>2</sub>OH, and CHDTOH. *Helvetica Chimica Acta*, **86**(12), 4048–4060.
- Berger, R., Quack, M., and Tschumper, G.S. (2000) Electroweak quantum chemistry for possible precursor molecules in the evolution of biomolecular homochirality. *Helvetica Chimica Acta*, **83**(8), 1919–1950.
- Berger, R. and van Wüllen, C. (2005) Density functional calculations of molecular parity-violating effects within the zeroth-order regular approximation. *Journal of Chemical Physics*, **122**(13), 134316.
- Bernreuther, W. and Suzuki, M. (1991) The electric-dipole moment of the electron. *Reviews of Modern Physics*, **63**(2), 313–340.
- Beyer, T. and Swinehart, D.F. (1973) Number of multiply-restricted partitions. *Communications of the ACM*, **16**(6), 379.
- Bogoljubov, N.N. and Shirkov, D.V. (1980) *Introduction to the theory of quantized fields*, Wiley, New York.
- Bogoljubov, N.N. and Shirkov, D.V. (1983) *Quantum Fields*, Benjamin/Cummings, Reading, Massachusetts.
- Bolli, M., Micura, R., and Eschenmoser, A. (1997) Pyranosyl-RNA: chiroselective self-assembly of base sequences by ligative oligomerization of tetranucleotide-2',3'-cyclophosphates (with a commentary concerning the origin of biomolecular homochirality). *Chemistry and Biology*, **4**(4), 309–320.
- Boltzmann, L. (1896a) Entgegnung auf die wärmetheoretischen Betrachtungen des Hrn. E. Zermelo. *Annalen der Physik und Chemie*, **57**, 773–784.
- Boltzmann, L. (1896b) Vorlesungen über Gastheorie, Barth, Leipzig.
- Boltzmann, L. (1897) Zu Herrn Zermelo's Abhandlung: "Über die mechanische Erklärung irreversibler Vorgänge". *Annalen der Physik und Chemie*, **60**, 392–398.
- Bonhoeffer, K.F. and Harteck, P. (1929) Para- und ortho Wasserstoff. Zeitschrift für Physikalische Chemie B, 4(1/2), 113–141.

- Bonner, W. (1988) Origins of chiral homogeneity in nature, in *Topics in Stereochemistry*, Eliel, E.L. and Wilen, S.H. (eds), Wiley, New York, pp. 1–96, Vol. 18.
- Bonner, W.A. (1995) Chirality and life. *Origins of Life and Evolution of the Biosphere*, **25**(1–3), 175–190.
- Bordé, J., Bordé, C.J., Salomon, C., Van Lerberghe, A., Ouhayoun, M., and Cantrell, C.D. (1980) Breakdown of the point-group symmetry of vibration-rotation states and optical observation of ground-state octahedral splittings of <sup>32</sup>SF<sub>6</sub> using saturation spectroscopy. *Physical Review Letters*, **45**(1), 14–17.
- Bouchiat, M.A. and Bouchiat, C. (1974) Parity violation induced by weak neutral currents in atomic physics. 1. *Journal De Physique*, **35**(12), 899–927.
- Bouchiat, M.A. and Bouchiat, C. (1975) Parity violation induced by weak neutral currents in atomic physics. 2. *Journal De Physique*, **36**(6), 493–509.
- Boudon, V., Champion, J.-P., Gabard, T., Loëte, M., Rotger, M., and Wenger, C. (2011) Spherical top theory and molecular spectra, in *Handbook of High-resolution Spectroscopy*, Quack, M. and Merkt, F. (eds), John Wiley & Sons, Ltd., Chichester, UK.
- Bowman, J.D., Garvey, G.T., Johnson, M.B., and Mitchell, G.E. (1993) Recent advances in the study of parity violation in the compound nucleus. *Annual Review of Nuclear and Particle Science*, **43**, 829–881.
- Bunker, P.R. and Jensen, P. (1998) *Molecular symmetry and spectroscopy*, NRC Research Press, Ottawa.
- Buschmann, H., Thede, R., and Heller, D. (2000) New developments in the origins of the homochirality of biologically relevant molecules. *Angewandte Chemie-International Edition*, **39**(22), 4033–4036.
- Cahn, R.S., Ingold, C.K., and Prelog, V. (1956) The specification of asymmetric configuration in organic chemistry. *Experientia*, **12**(3), 81–94.
- Cahn, R.S., Ingold, C., and Prelog, V. (1966) Specification of molecular chirality. *Angewandte Chemie-International Edition*, **5**(4), 385–415.
- Calvin, M. (1969) Chemical Evolution, Oxford University Press, Oxford.
- Chapovsky, P.L. and Hermans, L.J.F. (1999) Nuclear spin conversion in polyatomic molecules. *Annual Review of Physical Chemistry*, **50**, 315–345.
- Charlton, M., Eades, J., Horvath, D., Hughes, R.J., and Zimmermann, C. (1994) Antihydrogen physics. *Physics Reports-Review Section of Physics Letters*, **241**(2), 65–117.
- Chela-Flores, J. (1991) Comments on a novel-approach to the role of chirality in the origin of life. *Chirality*, **3**(5), 389–392.
- Christenson, J.H., Fitch, V.L., Cronin, J.W., and Turlay, R. (1964) Evidence for  $2\pi$  decay of  $K_2^0$  meson. *Physical Review Letters*, **13**(4), 138–140.
- Clausius, R. (1865) Über verschiedene für die Anwendung bequeme Formen der Hauptgleichungen der mechanischen Wärmetheorie. *Poggendorfs Annalen der Physik und Chemie*, **125**, 353–400.
- Cohen, E.R., Cvitas, T., Frey, J.G., Holmström, B., Kuchitsu, K., Marquardt, R., Mills, I., Pavese, F., Quack, M., Stohner, J., Strauss, H., Takami, M., and Thor, A. (2007)

- Quantities, Units and Symbols in Physical Chemistry, 3rd edition, IUPAC and Royal Society of Chemistry, RSC Publishing, Cambridge.
- Coleman, A.J. (1968) The symmetric group made easy. Advances in Quantum Chemistry, 4, 83-108.
- Cordonnier, M., Uy, D., Dickson, R.M., Kerr, K.E., Zhang, Y., and Oka, T. (2000) Selection rules for nuclear spin modifications in ion-neutral reactions involving H<sub>3</sub><sup>+</sup>. Journal of Chemical Physics, 113(8), 3181-3193.
- Crassous, J. and Collet, A. (2000) The bromochlorofluoromethane saga. Enantiomer, 5(5), 429-438.
- Crassous, J., Monier, F., Dutasta, J.P., Ziskind, M., Daussy, C., Grain, C., and Chardonnet, C. (2003) Search for resolution of chiral fluorohalogenomethanes and parity-violation effects at the molecular level. ChemPhysChem, 4(6), 541-548.
- Curl, R.F., Kasper, J.V.V., and Pitzer, K.S. (1967) Nuclear spin state equilibration through nonmagnetic collisions. Journal of Chemical Physics, 46(8), 3220-3228.
- Czarnecki, A. and Marciano, W.J. (2000) Polarized Møller scattering asymmetries. International Journal of Modern Physics A, **15**(16), 2365–2375.
- Daussy, C. (1999) Premier Test de Très Haute Précision de Violation de la Parité Dans le Spectre de la Molécule Chirale CHFClBr, Thèse, Université Paris 13, Villetaneuse (Paris Nord).
- Daussy, C., Marrel, T., Amy-Klein, A., Nguyen, C.T., Bordé, C.J., and Chardonnet, C. (1999) Limit on the parity nonconserving energy difference between the enantiomers of a chiral molecule by laser spectroscopy. Physical Review Letters, 83(8), 1554-1557.
- Dehmelt, H., Mittleman, R., Van Dyck, R.S., and Schwinberg, P. (1999) Past electron-positron g-2 experiments yielded sharpest bound on CPT violation for point particles. Physical Review Letters, 83(23), 4694-4696.
- Du Sautoy, M. (2003) The Music of the Primes Searching to Solve the Greatest Mystery in Mathematics, Harper Collins Publishers, New York.
- Ehrenfest, P. and Ehrenfest, T. (1907) Über zwei bekannte Einwände gegen das Boltzmannsche H-Theorem. Physikalische Zeitschrift, 8, 311.
- Ehrenfest, P. and Ehrenfest, T. (1911) Begriffliche Grundlagen der statistischen Auffassung in der Mechanik, in Encyklopädie der Mathematischen Wissenschaften, Klein, F. and Müller, C. (eds), Cornell university Press, New York, Vol. 4(32), pp. 8–87.
- Eigen, M. (1971) Self-organization of matter and the evolution of biological macromolecules. *Naturwissenschaften*, **58**, 465–523.
- Eigen, M. (1982) Das Urgen. Nova Acta Leopoldina, 52(243), 3 - 37.
- Eigen, M. (1987) Stufen zum Leben, Piper, München.
- Eigen, M. and Winkler, R. (1975) Das Spiel, Piper, München.
- Einstein, A. (1922) Grundzüge der Relativitätstheorie, Vieweg, Wiesbaden.
- Ernst, R.R. (1992) Nuclear magnetic resonance Fourier transform spectroscopy (Nobel Lecture). Angewandte Chemie-International Edition in English, 31(7), 805–823.
- Fehrensen, B., Luckhaus, D., and Quack, M. (1999a) Inversion tunneling in aniline from high resolution infrared spectroscopy

- and an adiabatic reaction path Hamiltonian approach. Zeitschrift für Physikalische Chemie, 209, 1-19.
- Fehrensen, B., Luckhaus, D., and Quack, M. (1999b) Mode selective stereomutation tunnelling in hydrogen peroxide isotopomers. Chemical Physics Letters, 300(3-4), 312-320.
- Fehrensen, B., Luckhaus, D., and Quack, M. (2007) Stereomutation dynamics in hydrogen peroxide. Chemical Physics, **338**(2-3), 90-105.
- Frank, F.C. (1953) On spontaneous asymmetric synthesis. Biochimica Biophysica Acta, 11, 459-463.
- Frank, P., Bonner, W., and Zare, R.N. (2001) On the one hand but not on the other: the challenge of the origin and survival of homochirality in prebiotic chemistry, Chapt. 11, in Chemistry for the 21st century, Keinan, E. and Schechter, I. (eds), Wiley-VCH, Weinheim, pp. 175-208.
- Friedman, J.I. and Telegdi, V.L. (1957) Nuclear emulsion evidence for parity nonconservation in the decay chain  $\pi^+ - \mu^+$  $\varepsilon^{+}$ . Physical Review, **105**(5), 1681–1682.
- Frobenius, G. (1898) Über Relationen zwischen den Charakteren einer Gruppe und denen ihrer Untergruppen, in Sitzungsberichte der Preussischen Akademie der Wissenschaften, Berlin, Berlin, p. 501.
- Gabrielse, G., Larochelle, P., Le Sage, D., Levitt, B., Kolthammer, W.S., Kuljanishvili, I., McConnell, R., Wrubel, J., Esser, F.M., Glückler, H. et al. (2007) Antiproton confinement in a Penning-Ioffe trap for antihydrogen (ATRAP Collaboration). Physical Review Letters, 98(11), 113002.
- Gabrielse, G., Larochelle, P., Le Sage, D., Levitt, B., Koltham-W.S., McConnell, R., Richerme, P., Wrubel, J., Speck, A., George, M.C. et al. (2008) Antihydrogen production within a Penning-Ioffe trap (LeATRAP Collaboration). Physical Review Letters, 100(11), 113001.
- Gabrielse, G., Phillips, D., Quint, W., Kalinowsky, H., Rouleau, G., and Jhe, W. (1995) Special relativity and the single antiproton: fortyfold improved comparison of  $\overline{p}$  and p charge-to-mass ratios. Physical Review Letters, 74(18), 3544-3547.
- Gallmann, L. and Keller, U. (2011) Femtosecond and attosecond light sources and techniques for spectroscopy, in Handbook of High-resolution Spectroscopy, Quack, M. and Merkt, F. (eds), John Wiley & Sons, Ltd., Chichester, UK.
- Garay, A.S. and Hrasko, P. (1975) Neutral currents in weak interactions and molecular asymmetry. Journal of Molecular Evolution, 6(2), 77-89.
- Gardner, M. and Mackey, J. (1964) The Ambidextrous Universe: Mirror Asymmetry and Time-Reversed Worlds, Basic Books Publisher, New York.
- Garwin, R.L., Lederman, L.M., and Weinrich, M. (1957) Observations of the failure of conservation of parity and charge conjugation in meson decays—magnetic moment of the free muon. Physical Review, 105(4), 1415-1417.
- Gerlich, D. (1990) Ortho-para transitions in reactive H<sup>+</sup> + H<sub>2</sub> collisions. Journal of Chemical Physics, 92(4), 2377-2388.
- Gerlich, D. (1993) Experimental investigations of ion-molecule reactions relevant to interstellar chemistry. Journal of the Chemical Society-Faraday Transactions, 89(13), 2199–2208.
- Ginges, J.S.M. and Flambaum, V.V. (2004) Violations of fundamental symmetries in atoms and tests of unification theories of

- elementary particles. *Physics Reports-Review Section of Physics Letters*, **397**(2), 63–154.
- Glashow, S.L. (1961) Partial-symmetries of weak interactions. *Nuclear Physics*, **22**(4), 579–588.
- Gomez, E., Aubin, S., Orozco, L.A., Sprouse, G.D., Iskrenova-Tchoukova, E., and Safronova, M.S. (2008) Nuclear magnetic moment of <sup>210</sup>Fr: a combined theoretical and experimental approach. *Physical Review Letters*, **100**(17), 172502.
- Gottselig, M., Luckhaus, D., Quack, M., Stohner, J., and Willeke, M. (2001) Mode selective stereomutation and parity violation in disulfane isotopomers H<sub>2</sub>S<sub>2</sub>, D<sub>2</sub>S<sub>2</sub>, T<sub>2</sub>S<sub>2</sub>. *Helvetica Chimica Acta*, **84**(6), 1846–1861.
- Gottselig, M. and Quack, M. (2005) Steps towards molecular parity violation in axially chiral molecules. I. Theory for allene and 1,3-difluoroallene. *Journal of Chemical Physics*, **123**(8), 84305–1–84305–11.
- Gottselig, M., Quack, M., Stohner, J., and Willeke, M. (2004) Mode-selective stereomutation tunneling and parity violation in HOClH<sup>+</sup> and H<sub>2</sub>Te<sub>2</sub> isotopomers. *International Journal of Mass Spectrometry*, 233(1–3), 373–384.
- Gottselig, M., Quack, M., and Willeke, M. (2003) Mode-selective stereomutation tunneling as compared to parity violation in hydrogen diselenide isotopomers <sup>1,2,3</sup>H<sub>2</sub> <sup>80</sup>Se<sub>2</sub>. *Israel Journal of Chemistry*, **43**(3–4), 353–362.
- Grigolini, P. (1993) *Quantum Mechanical Irreversibility and Measurement*, World Scientific Publishing, Singapore.
- Groom, D.E., Aguilar-Benitez, M., Amsler, C., Barnett, R.M., Burchat, P.R., Carone, C.D., Caso, C., Conforto, G., Dahl, O., Doser, M. *et al.* (2000) Review of particle physics. *European Physical Journal C*, **15**(1–4), 1–878.
- Gross, H., Grassi, G., and Quack, M. (1998) The synthesis of [2-<sup>2</sup>H<sub>1</sub>]thiirane-1-oxide and [2,2-<sup>2</sup>H<sub>2</sub>]thiirane-1-oxide and the diastereoselective infrared laser chemistry of [2-<sup>2</sup>H<sub>1</sub>]thiirane-1-oxide. *Chemistry-a European Journal*, **4**(3), 441–448.
- Gross, H., He, Y., Jeitziner, C., Quack, M., and Seyfang, G. (1995) Vibrational IR-multiphoton excitation of thiirane-1-oxide (C<sub>2</sub>H<sub>4</sub>SO) and d-thiirane-1-oxide (C<sub>2</sub>H<sub>3</sub>DSO). *Berichte der Bunsen-Gesellschaft für Physikalische Chemie*, **99**(3), 358–365.
- Hamermesh, M. (1962) *Group Theory and its Application to Physical Problems*, Addison-Wesley, Reading, Massachusetts.
- Hardy, G.H. and Wright, E.M. (1979) An Introduction to the Theory of Numbers, Clarendon Press, Oxford.
- Harris, R.A. and Stodolsky, L. (1978) Quantum beats in optical-activity and weak interactions. *Physics Letters B*, **78**(2–3), 313–317.
- Harris, R.A. and Stodolsky, L. (1981) On the time-dependence of optical-activity. *Journal of Chemical Physics*, 74(4),2145–2155.
- Harter, W.G. (1993) *Principles of Symmetry, Dynamics, and Spectroscopy*, Wiley, New York.
- Hawking, S. and Penrose, R. (1996) *The Nature of Space and Time*, University Press, Princeton.
- He, Y.B., Hollenstein, H., Quack, M., Richard, E., Snels, M., and Bürger, H. (2002) High resolution analysis of the complex symmetric CF<sub>3</sub> stretching chromophore absorption in CF<sub>3</sub>I. *Journal of Chemical Physics*, **116**(3), 974–983.
- Hecht, K.T. (1960a) The vibration-rotation energies of tetrahedral XY<sub>4</sub> molecules. 1. Theory of spherical top molecules. *Journal of Molecular Spectroscopy*, **5**(5), 355–389.

- Hecht, K.T. (1960b) Vibration-rotation energies of tetrahedral XY<sub>4</sub> molecules. 2. The fundamental ν<sub>3</sub> of CH<sub>4</sub>. *Journal of Molecular Spectroscopy*, 5(5), 390–404.
- Hegström, R.A., Rein, D.W., and Sandars, P.G.H. (1980) Calculation of the parity non-conserving energy difference between mirror-image molecules. *Journal of Chemical Physics*, **73**(5), 2329–2341.
- Hennum, A.C., Helgaker, T., and Klopper, W. (2002) Parity-violating interaction in H<sub>2</sub>O<sub>2</sub> calculated from density-functional theory. *Chemical Physics Letters*, **354**(3–4), 274–282.
- Herman, M., Georges, R., Hepp, M., and Hurtmans, D. (2000) High resolution Fourier transform spectroscopy of jet-cooled molecules. *International Reviews in Physical Chemistry*, 19(2), 277–325.
- Herzberg, G. (1945) Molecular Spectra and Molecular Structure, Vol. II, Infrared and Raman Spectra of Polyatomic Molecules, van Nostrand Reinhold, New York.
- Herzberg, G. (1950) Molecular Spectra and Molecular Structure, Vol. I, Spectra of Diatomic Molecules, van Nostrand Reinhold, New York.
- Herzberg, G. (1966) Molecular Spectra and Molecular Structure Vol. III; Electronic Spectra and Electronic Structure of Polyatomic Molecules, van Nostrand, New York.
- Hippler, M., Miloglyadov, E., Quack, M., and Seyfang, G. (2011) Mass and isotope-selective infrared spectroscopy, in *Handbook of High-resolution Spectroscopy*, Quack, M. and Merkt, F. (eds), John Wiley & Sons, Ltd., Chichester, UK.
- Hippler, M. and Quack, M. (2005) Isotope selective infrared spectroscopy and intramolecular dynamics, Chapt. 11, in *Isotope Effects in Chemistry and Biology, Part III, Isotope Effects in Chemical Dynamics*, Kohen, A. and Limbach, H.-H. (eds), Marcel Dekker Inc., New York, pp. 305–359.
- van't Hoff, J.H. (1887) La chimie dans l'espace, Rotterdam.
- Hollenstein, H., Luckhaus, D., Pochert, J., Quack, M., and Seyfang, G. (1997) Synthesis, structure, high-resolution spectroscopy, and laser chemistry of fluorooxirane and <sup>2</sup>H<sub>2</sub>-fluorooxirane. *Angewandte Chemie-International Edition in English*, **36**(1–2), 140–143.
- 't Hooft, G. (2000) Nobel lecture: a confrontation with infinity. *Reviews of Modern Physics*, **72**(2), 333–339.
- Hougen, J.T. (1962) Classification of rotational energy levels for symmetric-top molecules. *Journal of Chemical Physics*, 37(7), 1433–1441.
- Hougen, J.T. (1963) Classification of rotational energy levels. 2. Journal of Chemical Physics, 39(2), 358–365.
- Hougen, J.T. (1971) Interpretation of molecular-beam radiofrequency ortho-para transitions in methane. *Journal of Chemical Physics*, 55(3), 1122–1127.
- Hougen, J.T. (1976) Methane symmetry operations, Chapt. 3, in *International Review of Science, Physical Chemistry, Vol. 3: Spectroscopy, Series 2.*, Buckingham, A.D. and Ramsay, D.A., pages 75–125, Butterworths, London.
- Howard, B.J., Dyke, T.R., and Klemperer, W. (1984) The molecular beam spectrum and the structure of the hydrogen fluoride dimer. *The Journal of Chemical Physics*, 81(12), 5417–5425.
- Hudson, J.J., Sauer, B.E., Tarbutt, M.R., and Hinds, E.A. (2002) Measurement of the electron electric dipole moment using

- YbF molecules. Physical Review Letters, **89**(2), 023003-01-023003-
- Hund, F. (1926) Zur Deutung der Molekelspektren. I. Zeitschrift für Physik, **40**, 742–764.
- Hund, F. (1927a) Symmetriecharaktere von Termen bei Systemen mit gleichen Partikeln in der Quantenmechanik. Zeitschrift für Physik, 43, 788-804.
- Hund, F. (1927b) Zur Deutung der Molekelspektren III. Bemerkungen über das Schwingungs- und Rotationsspektrum bei Molekeln mit mehr als zwei Kernen. Zeitschrift für Physik, 43, 805 - 826.
- Hund, F. (1929) Molekelbau, Chapt. 7, in Ergebnisse der exakten Naturwissenschaften, Springer, Berlin, Heidelberg, pp. 148-184, Vol. 8.
- Jacobi, C.G.J. (1866) Vorlesungen über Dynamik, Reimer, Berlin.
- Jahn, H.A. (1938a) A new Coriolis perturbation in the methane spectrum I. Vibrational-rotational Hamiltonian and wave functions. Proceedings of the Royal Society of London Series A: Mathematical and Physical Sciences, 168(A935), 469-495.
- Jahn, H.A. (1938b) A new Coriolis perturbation in the methane spectrum II. Energy levels. Proceedings of the Royal Society of London, Series A: Mathematical and Physical Sciences, **168**(A935), 495–518.
- Janoschek, R. (1991) Theories of the origin of biomolecular homochirality, in *Chirality*, Janoschek, R. (ed), Springer-Verlag, Berlin, p. 18.
- Jortner, J., Rice, S.A., and Hochstrasser, R.M. (1969) Radiationless transitions and photochemistry, in Advances in Photochemistry, Pitts, B.O. and Hammond, G. (eds), Wiley, New York.
- Jost, R. (1957) Eine Bemerkung zum CTP-Theorem. Helvetica Physica Acta, 30, 409-416.
- Jungwirth, P., Skala, L., and Zahradnik, R. (1989) The parity non-conserving energy difference between enantiomers and a consequence of the CPT theorem for molecule antimolecule pairs. Chemical Physics Letters, 161(6), 502-506.
- Kant, I. (1783) Prolegomena zu einer jeden künftgen Metaphysik die als Wissenschaft wird auftreten können, Riga.
- Kavasmaneck, P.R. and Bonner, W.A. (1977) Adsorption of amino-acid derivatives by D-quartz and L-quartz. Journal of the American Chemical Society, 99(1), 44-50.
- Keszthelyi, L. (1977a) Contribution of parity-violating effects to intra-molecular interactions. Physics Letters A, 64(3), 287–288.
- Keszthelyi, L. (1977b) Origin of asymmetry of biomolecules and weak interaction. Origins of Life and Evolution of the Biosphere, **8**(4), 299–340.
- Kikuchi, O. and Kiyonaga, H. (1994) Parity-violating energy shift of helical N-alkanes. Theochem-Journal of Molecular Structure, **118**(3), 271–274.
- Kikuchi, O. and Wang, H. (1990) Parity-violating energy shift of Glycine, Alanine, and Serine in the Zwitterionic forms—calculation using Hfo-Ng basis-sets. Bulletin of the Chemical Society of Japan, 63(10), 2751-2754.
- Kikuchi, O., Wang, H., Nakano, T., and Morihashi, K. (1990) Expansion of Hartree-Fock atomic orbitals by a small number of Gaussian functions. Theochem-Journal of Molecular Structure, 64, 301-315.

- Kleindienst, P. and Wagnière, G.H. (1998) Interferometric detection of magnetochiral birefringence. Chemical Physics Letters, **288**(1), 89-97.
- Klopper, W., Quack, M., and Suhm, M.A. (1998a) Explicitly correlated coupled cluster calculations of the dissociation energies and barriers to concerted hydrogen exchange of (HF)<sub>n</sub> oligomers (n = 2, 3, 4, 5). *Molecular Physics*, **94**(1), 105-119.
- Klopper, W., Quack, M., and Suhm, M.A. (1998b) HF dimer: Empirically refined analytical potential energy and dipole hypersurfaces from ab initio calculations. Journal of Chemical *Physics*, **108**(24), 10096–10115.
- Kobayashi, M. and Maskawa, T. (1973) CP-Violation in renormalizable theory of weak interaction. Progress of Theoretical Physics, 49(2), 652-657.
- Kohlrausch, K.W.F. and Schrödinger, E. (1926) Das Ehrenfestsche Modell der H-Kurve. Physikalische Zeitschrift, 27, 306 - 313.
- Kompanets, O.N., Kukudzhanov, A.R., Letokhov, V.S., and Gervits, L.L. (1976) Narrow resonances of saturated absorption of asymmetrical molecule CHFClBr and possibility of weak current detection in molecular physics. Optics Communications, **19**(3), 414-416.
- Kondepudi, D.K. (1987) Selection of molecular chirality by extremely weak chiral interactions under far-from-equilibrium conditions. *Biosystems*, **20**(1), 75–83.
- Kondepudi, D.K. and Nelson, G.W. (1984a) Chiral symmetrybreaking in nonequilibrium chemical-systems—time scales for chiral selection. Physics Letters A, 106(4), 203-206.
- Kondepudi, D.K. and Nelson, G.W. (1984b) Chiral-symmetrybreaking states and their sensitivity in nonequilibrium chemicalsystems. Physica A, 125(2-3), 465-496.
- Kondepudi, D.K. and Nelson, G.W. (1985) Weak neutral currents and the origin of biomolecular chirality. Nature, 314(6010), 438 - 441.
- Kuhn, H. (1972) Self-organization of molecular systems and evolution of genetic apparatus. Angewandte Chemie-International Edition, 11(9), 798-820.
- Kuhn, B., Rizzo, T.R., Luckhaus, D., Quack, M., and Suhm, M.A. (1999) A new six-dimensional analytical potential up to chemically significant energies for the electronic ground state of hydrogen peroxide. Journal of Chemical Physics, 111(6), 2565-2587.
- Kuhn, H. and Waser, J. (1983) Self organization of matter and the early evolution of life, in Biophysics, Hoppe, W., Lohmann, W., Markl, H., and Ziegler, H. (eds), Springer,
- Laerdahl, J.K. and Schwerdtfeger, P. (1999) Fully relativistic ab initio calculations of the energies of chiral molecules including parity-violating weak interactions. Physical Review A, 60(6), 4439-4453.
- Laerdahl, J.K., Schwerdtfeger, P., and Quiney, H.M. (2000a) Theoretical analysis of parity-violating energy differences between the enantiomers of chiral molecules. Physical Review Letters, **84**(17), 3811–3814.
- Laerdahl, J.K., Wesendrup, R., and Schwerdtfeger, P. (2000b) Dor L-alanine: that is the question. Chemphyschem, 1(1), 60-62.
- Lahamer, A.S., Mahurin, S.M., Compton, R.N., House, D., Laerdahl, J.K., Lein, M., and Schwerdtfeger, P. (2000) Search for a

- parity-violating energy difference between enantiomers of a chiral iron complex. *Physical Review Letters*, **85**(21), 4470–4473.
- Lazzeretti, P. and Zanasi, R. (1997) On the calculation of parity-violating energies in hydrogen peroxide and hydrogen disulphide molecules within the random-phase approximation. *Chemical Physics Letters*, **279**(5–6), 349–354.
- Lebowitz, J.L. (1999) Statistical mechanics. A selective review of two central issues. Reviews of Modern Physics, 71, 346–357.
- see also *Physics Today* (1993) **46**, 32, (and subsequent letters from readers of Physics Today).
- Lederman, S.M., Runnels, J.H., and Marcus, R.A. (1983) Densities of vibrational-states of given symmetry species and their use in statistical estimates involving Coriolis and anharmonic effects. *Journal of Physical Chemistry*, **87**(22), 4364–4367.
- Lee, T.D. (1988) Symmetries, Asymmetries and the World of Particles, University of Washington Press, Seattle.
- Lee, T.D. and Yang, C.N. (1956) Question of parity conservation in weak interactions. *Physical Review*, **104**, 254–258.
- Lehmann, K.K., Scoles, G., and Pate, B.H. (1994) Intramolecular dynamics from eigenstate-resolved infrared-spectra. *Annual Review of Physical Chemistry*, **45**, 241–274.
- Leopold, P. (1997) An Hollands Küste mehr linke Schuhe, wissenschaftlicher Befund. Frankfurter Allgemeine Zeitung, Zürichsee Zeitung, Leipziger Volkszeitung.
- Letokhov, V.S. (1975) Difference of energy-levels of left and right molecules due to weak interactions. *Physics Letters A*, **53**(4), 275–276.
- Lie, S. (1894) Influence de Galois sur le développement des mathématiques, reprinted in "Evariste Galois, Oeuvres mathématiques", Editions Jacques Gabay, Sceaux, 1989.
- Linderberg, J. and Öhrn, Y. (1973) *Propagators in Quantum Chemistry*, Academic Press, London.
- Longuet-Higgins, H.C. (1963) The symmetry groups of non-rigid molecules. *Molecular Physics*, **6**(5), 445–460.
- Löwdin, P.-O. and Goscinski, O. (1969) The exchange phenomenon, the symmetric group, and the spin degeneracy problem. *International Journal of Quantum Chemistry*, **4**(S3B), 533–591.
- Luckhaus, D. and Quack, M. (1993) The role of potential anisotropy in the dynamics of the CH-chromophore in CHX<sub>3</sub> (C<sub>3v</sub>) symmetrical tops. *Chemical Physics Letters*, **205**(2–3), 277–284.
- Luckhaus, D. and Quack, M. (2001) Gas phase kinetics studies, Chapt. B. 2.5, in *Encyclopedia of Chemical Physics and Physical Chemistry*, Moore, J.H. and Spencer, N. (eds), IOP Publishing, Bristol, pp. 1871–1903, Vol. 2 (Methods).
- Luckhaus, D., Quack, M., and Stohner, J. (1993) Femtosecond quantum structure, equilibration and time-reversal for the CH-chromophore dynamics in CHD<sub>2</sub>F. *Chemical Physics Letters*, **212**(5), 434–443.
- Lüders, G. (1954) On the equivalence of invariance under time reversal and under particle-antiparticle conjugation for relativistic field theories. *Matematisk-Fysiske Meddelelser Kongelige Danske Videnskabernes Selskab*, **28**(5), 1–17.
- Lüders, G. (1957) Proof of the TCP theorem. *Annals of Physics*, **2**(1), 1–15.
- MacDermott, A.J. and Hegström, R.A. (2004) A proposed experiment to measure the parity-violating energy difference between

- enantiomers from the optical rotation of chiral ammonia-like "cat" molecules. *Chemical Physics*, **305**(1–3), 55–68.
- MacDermott, A.J. and Tranter, G.E. (1989a) Electroweak bioenantioselection. *Croatica Chemica Acta*, **62**(2A), 165–187.
- MacDermott, A.J. and Tranter, G.E. (1989b) The search for large parity-violating energy differences between enantiomers. *Chemical Physics Letters*, **163**(1), 1–4.
- MacDermott, A.J., Tranter, G.E., and Indoe, S.B. (1987) Exceptionally large enantio-selective energy differences from parity violation in sugar precursors. *Chemical Physics Letters*, 135(1–2), 159–162.
- Maddaloni, P., Rocco, A., CancioPastor, P., and DeNatale, P. (eds) *Istituto Nazionale di Ottica Applicata*, Consiglio Nazionale delle Ricerche (INOA-CNR), Pozzuoli, p. 261.
- Mainzer, K. (1988) Symmetrien der Natur. Ein Handbuch zur Natur- und Wissenschaftsphilosophie, de Gruyter, Berlin.
- Mainzer, K. (2005) Symmetry and Complexity, The Spirit and Beauty of Nonlinear Science, World Scientific, Singapore.
- Marquardt, R. and Quack, M. (2004) Global analytical potential hypersurface for large amplitude nuclear motion and reactions in methane II. Characteristic properties of the potential and comparison to other potentials and experimental information. *Journal of Physical Chemistry A*, **108**(15), 3166–3181.
- Marquardt, R. and Quack, M. (2011) Global analytical potential energy surfaces for high-resolution molecular spectroscopy and reaction dynamics, in *Handbook of High-resolution Spectroscopy*, Quack, M. and Merkt, F. (eds), John Wiley & Sons, Ltd., Chichester, UK.
- Mason, S. (1984) Origins of life—bounds to the amplification of biomolecular handedness. *Nature*, **310**(5978), 546–547.
- Mason, S.F. (1991a) Chemical Evolution: Origin of the Elements, Molecules, and Living Systems, Clarendon Press, Oxford.
- Mason, S.F. (1991b) Prebiotic sources of biomolecular handedness. *Chirality*, **3**(4), 223–226.
- Mason, S.F., and Tranter, G.E. (1983a) Energy inequivalence of peptide enantiomers from parity non-conservation. *Journal of the Chemical Society-Chemical Communications*, (3) 117–119.
- Mason, S.F. and Tranter, G.E. (1983b) The parity-violating energy difference between enantiomeric molecules. *Chemical Physics Letters*, **94**(1), 34–37.
- Mason, S.F. and Tranter, G.E. (1984) The parity-violating energy difference between enantiomeric molecules. *Molecular Physics*, **53**(5), 1091–1111.
- Mastalerz, R. and Reiher, M. (2011) Relativistic electronic structure theory for molecular spectroscopy, in *Handbook of Highresolution Spectroscopy*, Quack, M. and Merkt, F. (eds), John Wiley & Sons, Ltd., Chichester, UK.
- Mauersberger, K., Krankowsky, D., Janssen, C., and Schinke, R. (2005) Assessment of the ozone isotope effect. *Advances in Atomic, Molecular, and Optical Physics*, **50**, 1–54.
- Mazzotti, D., Cancio, P., Giusfredi, G., Inguscio, M., and De Natale, P. (2001) Search for exchange-antisymmetric states for spin-0 particles at the 10<sup>-11</sup> level. *Physical Review Letters*, **86**(10), 1919–1922.
- Mehta, M.L. (1967) Random Matrices and the Statistical Theory of Energy Levels, Academic Press, New York.
- Merkt, F. and Quack, M. (2011) Molecular quantum mechanics and molecular spectra, molecular symmetry, and interaction

- of matter with radiation, in *Handbook of High-resolution Spectroscopy*, Quack, M. and Merkt, F. (eds), John Wiley & Sons, Ltd., Chichester, UK.
- Merkt, F., Willitsch, S., and Hollenstein, U. (2011) High resolution photoelectron spectroscopy, in *Handbook of High-resolution Spectroscopy*, Quack, M. and Merkt, F. (eds), John Wiley & Sons, Ltd, Chichester, UK.
- Miller, W.H. (1975) The classical S-matrix in molecular collisions. Advances in Chemical Physics, 30, 77–136.
- Mills, I. and Quack, M. (2002) The symmetry groups of non-rigid molecules—introductory comment. *Molecular Physics*, **100**(1), 9–10.
- Mislow, K. (1965) Introduction to Stereochemistry, Benjamin, New York.
- Moret-Bailly, J. (1965) Calculation of frequencies of lines in a threefold degenerate fundamental band of a spherical top molecule. *Journal of Molecular Spectroscopy*, **15**(3), 344–354.
- Mulliken, R.S. (1941) Species classification and rotational energy level patterns of non-linear triatomic molecules. *Physical Review*, **59**(11), 873–889.
- Nicolaou, K.C., Boddy, C.N.C., and Siegel, J.S. (2001) Does CIP nomenclature adequately handle molecules with multiple stereoelements? A case study of vancomycin and cognates. *Angewandte Chemie-International Edition*, **40**(4), 701–704.
- Nicolis, G. and Prigogine, I. (1981) Symmetry-breaking and pattern selection in far-from-equilibrium systems. *Proceedings of the National Academy of Sciences of the United States of America*, 78(2), 659–663.
- Niederer, H.M., Albert, S., Bauerecker, S., Quack, M., and Seyfang, G. (2009) Nuclear spin symmetry conservation of methane in the gas phase at 16 K, paper L1, in *Proceedings 21st Colloquium on High Resolution Molecular Spectroscopy*, Maddaloni, P., Rocco, A., Cancio Pastor, P. and de Natale, P. (eds), Castellamare di Stabia, Italy, 31.8.2009–4.9.2009, p. 261.
- Noether, E. (1918) Invariante Variationsprobleme. Nachrichten der Königlichen Gesellschaften der Wissenschaft zu Göttingen, Mathematisch-Physikalische Klasse, 235–257.
- Oka, T. (1973) Collision-induced transitions between rotational levels. *Advances in Atomic and Molecular Physics*, **9**, 127–206.
- Oka, T. (2011) Orders of magnitude and symmetry in molecular spectroscopy, in *Handbook of High-resolution Spectroscopy*, Quack, M. and Merkt, F. (eds), John Wiley & Sons, Ltd., Chichester, UK.
- Olson, W.B., Hunt, R.H., Young, B.W., Maki, A.G., and Brault, J.W. (1988) Rotational-constants of the lowest torsional component (0 g) of the ground-state and lowest torsional component (1 g) of the 1st excited torsional state of hydrogen-peroxide. *Journal of Molecular Spectroscopy*, **127**(1), 12–34.
- Orban, J. and Bellemans, A. (1967) Velocity-inversion and irreversibility in a dilute gas of hard disks. *Physics Letters A*, A **24**(11), 620–621.
- Oudejans, L. and Miller, R.E. (1997) Dissociation dynamics of oriented DF-HF and HF-DF complexes: evidence for direct and indirect dissociation. *Journal of Physical Chemistry A*, **101**(41), 7582–7592.
- Ozier, I., Yi, P.N., Khosla, A., and Ramsey, N.F. (1970) Direct observation of ortho-para transitions in methane. *Physical Review Letters*, **24**(12), 642–646.

- Pagels, H.R. (1985) Is the irreversibility we see a fundamental property of Nature (book review of "Order out of Chaos" by Prigogine and Stengers). *Physics Today*, **38**, 97–99.
- Pasteur, L. (1861) Leçons de chimie professées en 1860 par MM. Pasteur, Cahours, Wurtz, Berthelot, Sainte-Claire Devile, Barral et Dumas, Hachette, Paris.
- Pauli, W. (1925) Über den Zusammenhang des Abschlusses der Elektronengruppen im Atom mit der Komplexstruktur der Spektren. Zeitschrift für Physik, 31, 765–783.
- Pauli, W. (1955) Exclusion principle, Lorentz group and reflexion of space-time and charge, in *Niels Bohr and the development of physics, essays dedicated to Niels Bohr on the occasion of his seventieth birthday*, Pauli, W., Rosenfeld, L., and Weisskopf, V. (eds), Pergamon Press, London, pp. 30–51.
- Pechukas, P. (1984) Comment on "densities of vibrational states of given symmetry species". *The Journal of Physical Chemistry*, **88**(4), 828.
- Peierls, R. (1979) Surprises in Theoretical Physics, University Press, Princeton.
- Pepper, M.J.M., Shavitt, I., v. Ragué Schleyer, P., Glukhovtsev, M.N., Janoschek, R., and Quack, M. (1995) Is the stereomutation of methane possible? *Journal of Computational Chemistry*, **16**(2), 207–225.
- Perkins, D.H. (2000) *Introduction to high energy physics*, Cambridge University Press, Cambridge.
- Pfeifer, P. (1983) Molecular structure derived from first-principles quantum mechanics: two examples, in *Energy Storage and Redistribution in Molecules, Proc. of Two Workshops, Bielefeld, June 1980*, Hinze, J. (ed), Plenum Press, New York, pp. 315–326.
- Pique, J.P., Hartmann, F., Bacis, R., Churassy, S., and Koffend, J.B. (1984) Hyperfine-induced *Ungerade-Gerade* symmetry-breaking in a homonuclear diatomic molecule near a dissociation limit: <sup>127</sup>I<sub>2</sub> at the <sup>2</sup>P<sub>3/2</sub>-<sup>2</sup>P<sub>1/2</sub> limit. *Physical Review Letters*, **52**(4), 267–270.
- Pitzer, K.S. (1987) Of physical-chemistry and other activities. *Annual Review of Physical Chemistry*, **38**, 1–25.
- Planck, M. (1910) Reversibilität und Irreversibilität. Vorlesung 1., in *Acht Vorlesungen über Theoretische Physik*, Hirzel, Leipzig.
- Pochert, J., Quack, M., Stohner, J., and Willeke, M. (2000) Ab initio calculation and spectroscopic analysis of the intramolecular vibrational redistribution in 1,1,1,2-tetrafluoroiodoethane CF<sub>3</sub>CHFI. *Journal of Chemical Physics*, **113**(7), 2719–2735.
- Pospelov, M. and Ritz, A. (2005) Electric dipole moments as probes of new physics. *Annals of Physics*, **318**(1), 119–169.
- Prelog, V. (1975) Chirality in Chemistry, in Les prix Nobel 1975, Nobel Lectures.
- Prigogine, I. (1980) From Being to Becoming, Freeman, San Francisco.
- Prigogine, I. and Stengers, I. (1981) *Dialog Mit der Natur*, Piper, München.
- Prigogine, I. and Stengers, I. (1984) *Order out of Chaos*, Bantam Press, New York.
- Primas, H. (1981) Chemistry, Quantum Mechanics and Reductionism, Springer, Berlin.
- von Puttkamer, K., Dübal, H.R., and Quack, M. (1983) Temperature-dependent infrared band-structure and dynamics of the

- CH chromophore in C<sub>4</sub>F<sub>9</sub>C=C-H. *Chemical Physics Letters*, **95**(4–5), 358–362.
- von Puttkamer, K. and Quack, M. (1989) Vibrational-spectra of (HF)<sub>2</sub>, (HF)<sub>n</sub> and their D-isotopomers mode selective rearrangements and nonstatistical unimolecular decay. *Chemical Physics*, **139**(1), 31–53.
- Quack, M. (1975) Statistische Theorie chemischer Elementarreaktionen, Département de Chimie, EPF, Lausanne, (published in extenso as thèse No 203 by EPFL 1975).
- Quack, M. (1977) Detailed symmetry selection rules for reactive collisions. *Molecular Physics*, **34**(2), 477–504.
- Quack, M. (1978) Theory of unimolecular reactions induced by monochromatic infrared radiation. *Journal of Chemical Physics*, **69**(3), 1282–1307.
- Quack, M. (1980) Statistical models for product energy distributions in bimolecular reactions with metastable intermediates. *Chemical Physics*, **51**, 353–367.
- Quack, M. (1981) Statistical-mechanics and dynamics of molecular fragmentation. *Nuovo Cimento Della Societa Italiana Di Fisica B*, **63B**(1), 358–377.
- Quack, M. (1982) Reaction dynamics and statistical mechanics of the preparation of highly excited states by intense infrared radiation, in *Advances in Chemical Physics*, Lawley, K., Prigogine, I., and Rice, S.A. (ed), Wiley, Chichester, pp. 395–473, Vol. 50.
- Quack, M. (1983a) Detailed symmetry selection rules for chemical reactions, in *Symmetries and Properties of Non-rigid Molecules: A Comprehensive Survey*, Maruani, J. and Serre, J. (eds), Elsevier Publishing Co., Amsterdam, pp. 355–378, Vol. 23.
- Quack, M. (1983b) Some kinetic and spectroscopic evidence on intramolecular relaxation processes in polyatomic molecules, in Energy Storage and Redistribution in Molecules (Proceedings of Two Workshops on Molecular Structure, Rigidity, and Energy Surface, and on Energy Scrambling in a Molecule; How Stationary are Internal States? Bielefeld University 1980), Hinze, J. (ed), Plenum Press, New York, pp. 493–511.
- Quack, M. (1985) On the densities and numbers of rovibronic states of a given symmetry species: rigid and nonrigid molecules, transition states, and scattering channels. *Journal of Chemical Physics*, **82**(7), 3277–3283.
- Quack, M. (1986) On the measurement of the parity violating energy difference between enantiomers. *Chemical Physics Letters*, **132**(2), 147–153.
- Quack, M. (1989a) Infrared-laser chemistry and the dynamics of molecular multiphoton excitation. *Infrared Physics*, 29(2–4), 441–466.
- Quack, M. (1989b) Structure and dynamics of chiral molecules. *Angewandte Chemie, International Edition in English*, **28**(5), 571–586.
- Quack, M. (1990) Spectra and dynamics of coupled vibrations in polyatomic molecules. *Annual Review of Physical Chemistry*, 41, 839–874.
- Quack, M. (1991) Mode selective vibrational redistribution and unimolecular reactions during and after IR-laser excitation, in Mode Selective Chemistry, Jerusalem Symposium, Jortner, J., Levine, R.D., and Pullmann B. (eds), D. Reidel Publishers, Dordrecht, pp. 47–65, Vol. 24.

- Quack, M. (1993a) Die Symmetrie von Zeit und Raum und ihre Verletzung in molekularen Prozessen, in *Jahrbuch 1990–1992 der Akademie der Wissenschaften zu Berlin*, W. de Gruyter Verlag, Berlin, pp. 467–507 edited by the academy.
- Quack, M. (1993b) Molecular quantum dynamics from highresolution spectroscopy and laser chemistry. *Journal of Molecular Structure*, **292**, 171–195.
- Quack, M. (1994a) Discussion contributions on molecular chirality and anharmonic vibrational dynamics of chiral molecules. On fundamental aspects of molecular chirality. *Faraday Discussions*, **99**, 389–395, 397–398.
- Quack, M. (1994b) On the measurement of CP-violating energy differences in matter-antimatter enantiomers. *Chemical Physics Letters*, 231(4-6), 421-428.
- Quack, M. (1995a) Discussion contributions on IVR, symmetry and dynamics. Faraday Discussions, 102, 90–93.
- Quack, M. (1995b) Molecular femtosecond quantum dynamics between less than yoctoseconds and more than days: Experiment and theory, Chapt. 27, in Femtosecond Chemistry, Proceedings of Berlin Conference Femtosecond Chemistry, Berlin (March 1993), Manz, J. and Woeste, L. (eds), Verlag Chemie, Weinheim, pp. 781–818.
- Quack, M. (1995c) Molecular infrared-spectra and molecularmotion. *Journal of Molecular Structure*, 347, 245–266.
- Quack, M. (1995d) The symmetries of time and space and their violation in chiral molecules and molecular processes, in *Conceptual Tools for Understanding Nature. Proceedings of 2nd International Symposium of Science and Epistemology Seminar, Trieste April 1993*, Costa, G., Calucci, G., and Giorgi, M. (eds), World Scientific Publishing, Singapore, pp. 172–208.
- Quack, M. (1997) Comments on intramolecular dynamics and femtosecond kinetics, Proc. 20th Solvay Conference "Chemical reactions and their control on the femtosecond time scale". *Advances in Chemical Physics*, **101**, 377–381.
- Quack, M. (1999) Intramolekulare Dynamik: Irreversibilität, Zeitumkehrsymmetrie und eine absolute Moleküluhr. *Nova Acta Leopoldina*, **81**(Neue Folge (No). 314), 137–173.
- Quack, M. (2000) The Questions of Absolute Space and Time Directions as Emerging in Biomolecular Homochirality and Molecular Irreversibility. New Results and Possible Answers in the 21st Century, Abstract Brijuni (Brioni) Conference "Important Problems for the XXI Century", 28.8.2000–1.9.2000. http://www.brijuni-conference.irb.hr/quack00.htm.
- Quack, M. (2001) Molecules in motion. Chimia, 55, 753-758.
- Quack, M. (2002) How important is parity violation for molecular and biomolecular chirality? Angewandte Chemie, International Edition in English, 114, 4618–4630.
- Quack, M. (2003) Molecular spectra, reaction dynamics, symmetries and life. *Chimia*, **57**(4), 147–160.
- Quack, M. (2004a) Time and time reversal symmetry in quantum chemical kinetics, in *Fundamental World of Quantum Chemistry*. A *Tribute to the Memory of Per-Olov Löwdin*, Brändas, E.J. and Kryachko, E.S. (eds), Kluwer Adacemic Publishers, Dordrecht, pp. 423–474, Vol. 3.
- Quack, M. (2004b) Zeit und Zeitumkehrsymmetrie in der molekularen Kinetik. Schriftliche Fassung des Vortrages am 7. Symposium der deutschen Akademien der Wissenschaften, in Berlin-Brandenburgische Akademie den Wissenschaften Berlin,

- Zeithorizonte in den Wissenschaften 31.10. und 1.11.2002, Simon, D. (ed), De Gruyter, Berlin, pp. 125–180.
- Quack, M. (2006) Electroweak quantum chemistry and the dynamics of parity violation in chiral molecules, in Modelling Molecular Structure and Reactivity in Biological Systems, Proc. 7th WATOC Congress, Cape Town January 2005, Naidoo, K.J., Brady, J., Field, M.J., Gao, J., and Hann, M. (eds), Royal Society of Chemistry, Cambridge, pp. 3-38.
- Quack, M. (2007) Recent results in quantum chemical kinetics from high resolution spectroscopy, in Computation in Modern Science and Engineering: Proceedings of the International Conference on Computational Methods in Science and Engineering 2007 (ICCMSE 2007), Corfu, Greece, 25-30 September 2007, AIP Conference Proceedings 963, Simos, T.E. and Maroulis, G. (eds), American Institute of Physics, pp. 245-248, Vol. 2, Part A.
- Quack, M. (2008) Tunneling dynamics and symmetry in simple hydrogen compounds, Abstract Brijuni (Brioni) Conference on "Hydrogen, a Universal Saga", Brijuni (Croatia), 25.8.2008-29.8.2008. http://www.brijuni-conference.irb. hr/quack08.pdf.
- Quack, T. (2010) Large Scale Data Mining and Retrieval of Visual Data in a Multimodal Context, Hartung Gorre Publishers,
- Quack, M. and Stohner, J. (1993) Femtosecond quantum dynamics of functional-groups under coherent infrared multiphoton excitation as derived from the analysis of high-resolution spectra. Journal of Physical Chemistry, 97(48), 12574-12590.
- Quack, M. and Stohner, J. (2000a) How do parity violating weak nuclear interactions influence rovibrational frequencies in chiral molecules? Zeitschrift für Physikalische Chemie, 214, 675–703.
- Quack, M. and Stohner, J. (2000b) Influence of parity violating weak nuclear potentials on vibrational and rotational frequencies in chiral molecules. Physical Review Letters, 84(17), 3807 - 3810.
- Quack, M. and Stohner, J. (2001) Molecular chirality and the fundamental symmetries of physics: Influence of parity violation on rovibrational frequencies and thermodynamic properties. Chirality, 13(10), 745-753.
- Quack, M. and Stohner, J. (2003) Combined multidimensional anharmonic and parity violating effects in CDBrClF. Journal of Chemical Physics, 119(21), 11228-11240.
- Quack, M. and Stohner, J. (2005) Parity violation in chiral molecules. Chimia, 59(7-8), 530-538.
- Quack, M., Stohner, J., and Willeke, M. (2008) High-resolution spectroscopic studies and theory of parity violation in chiral molecules. Annual Review of Physical Chemistry, 59, 741–769.
- Quack, M. and Suhm, M.A. (1991a) Potential energy surfaces, quasi-adiabatic channels, rovibrational spectra, and intramolecular dynamics of (HF)<sub>2</sub> and its isotopomers from quantum Monte Carlo calculations. Journal of Chemical Physics, 95(1),
- Quack, M. and Suhm, M.A. (1991b) Quasi-adiabatic channels and effective transition-state barriers for the disrotatory in-plane hydrogen-bond exchange motion in (HF)<sub>2</sub>. Chemical Physics *Letters*, **183**(3–4), 187–194.
- Quack, M. and Suhm, M.A. (1995) Accurate quantum Monte-Carlo calculations of the tunneling splitting in (HF)2 on a

- 6-dimensional potential hypersurface. Chemical Physics Letters, **234**(1-3), 71-76.
- Quack, M. and Suhm, M.A. (1998) Spectroscopy and quantum dynamics of hydrogen fluoride clusters, in Advances in Molecular Vibrations and Collision Dynamics, Vol. 3, Molecular Clusters, Bacic, Z. and Bowman, J. (eds), JAI Press Inc., Stamford, Conn. and London, England, pp. 205–248.
- Quack, M. and Troe, J. (1974) Specific rate constants of unimolecular processes. Berichte der Bunsen-Gesellschaft für Physikalische Chemie, 78, 240-252.
- Quack, M. and Troe, J. (1981) Statistical methods in scattering, in Theoretical Chemistry: Advances and Perspectives (Theory of Scattering, Papers in Honor of Henry Eyring), Henderson, D. (ed), Academic Press, New York, pp. 199-276, Vol. 6B.
- Quack, M., and Troe, J. (1998) Statistical adiabatic channel model, in Encyclopedia of Computational Chemistry, von Ragué Schleyer, P., Allinger, N., Clark, T., Gasteiger, J., and Kollman, P.A., et al. (eds), John Wiley & Sons, pp. 2708–2726, Vol. 4.
- Quack, M. and Willeke, M. (2003) Theory of stereomutation dynamics and parity violation in hydrogen thioperoxide isotopomers <sup>1,2,3</sup>HSO<sup>1,2,3</sup>H. Helvetica Chimica Acta, **86**(5), 1641-1652.
- Quack, M. and Willeke, M. (2006) Stereomutation tunneling switching dynamics and parity violation in chlorineperoxide Cl-O-O-Cl. *Journal of Physical Chemistry A*, **110**(9), 3338–3348.
- Reiher, M. and Wolf, A. (2009) Relativistic Quantum Chemistry, Wiley, VCH, Weinheim.
- Rein, D.W. (1974) Some remarks on parity violating effects of intramolecular interactions. Journal of Molecular Evolution, **4**(1), 15-22.
- Rein, D.W., Hegström, R.A., and Sandars, P.G.H. (1979) Parity non-conserving energy difference between mirror-image molecules. Physics Letters A, 71(5-6), 499-502.
- Salam, A. (1968) Weak and electromagnetic interactions, in *Ele*mentary Particle Theory: Relativistic Groups and Analyticity. Proceedings of the 8th Nobel Symposium held May 19-25, 1968 at Aspenäsgården, Lerum, in the county of Älvsborg, Sweden, Svartholm, N. (ed), Almkvist & Wiksell, Stockholm, pp. 367 - 377.
- Salam, A. (1991) The role of chirality in the origin of life. *Journal* of Molecular Evolution, **33**(2), 105–113.
- Salam, A. (1992) Chirality, phase-transitions and their induction in amino-acids. *Physics Letters B*, **288**(1-2), 153-160.
- Salam, A. (1995) Biological macromolecules and the phase transitions they bring about, in Conceptual Tools for Understanding Nature. Proceedings of 2nd International Symposium of Science and Epistemology Seminar, Trieste 1993, Costa, G., Calucci, G., and Giorgi, M. (eds), World Scientific Publishing, Singapore, pp. 209–220.
- Sandars, P.G.H. (1968) Electric-dipole moments of an atom. 2. Contribution from an electric-dipole moment on electron with particular reference to hydrogen atom. Journal of Physics B, Atomic, Molecular and Optical Physics, 1(3), 511-520.
- Schnell, M. (2011) Group theory for high-resolution spectroscopy of nonrigid molecules, in Handbook of High-resolution Spectroscopy, Quack, M. and Merkt, F. (eds), John Wiley & Sons, Ltd., Chichester, UK.

- Schopper, H. (1999) Lebenszeiten im mikrokosmos—von ultrakurzen bis zu unendlichen und oszillierenden. *Nova Acta Leopoldina*, **81**, Neue Folge (Nr. 314), 109–134.
- Schrödinger, E. (1926) Annalen der Physik IV. Folge, 81, 109–139.
- Schrödinger, E. (1926) Der stetige Übergang von der Mikro-zur Makromechanik, Naturwissenschaften, 14, 664–666.
- Schwarzschild, B. (2005) Tiny mirror asymmetry in electron scattering confirms the inconstancy of the weak coupling constant. *Physics Today*, **58**(9), 23–25.
- Schwerdtfeger, P., Saue, T., van Stralen, J.N.P., and Visscher, L. (2005) Relativistic second-order many-body and density-functional theory for the parity-violation contribution to the C-F stretching mode in CHFCIBr. *Physical Review A*, **71**(1), 012103-1–012103-7.
- Schwinger, J. (1953) The theory of quantized fields. II. *Physical Review*, **91**(3), 713–728.
- Shabaev, V.M., Pachucki, K., Tupitsyn, I.I., and Yerokhin, V.A. (2005) QED corrections to the parity-nonconserving 6*s*-7*s* amplitude in <sup>133</sup>Cs. *Physical Review Letters*, **94**(21), Art. No. 213002.
- Shuler, K.E. (1953) Adiabatic correlation rules for reactions involving polyatomic intermediate complexes and their application to the formation of  $OH(^2\Sigma^+)$  in the  $H_2$ - $O_2$  flame. *Journal of Chemical Physics*, **21**(4), 624–632.
- Sieben, A., Berger, R., Quack, M., and Willeke, M. (2003) Surprisingly large parity violating energy differences in enantiomers which are chiral by isotopic substitution: theory and initial spectroscopic studies., in *Proceedings of the Eighteenth Colloquium on High Resolution Spectroscopy* (2003), ed. by Berger H., and Boudon V. *et al.*, Dijon, France, p. 161.
- Siegel, J.S. (1998) Homochiral imperative of molecular evolution. *Chirality*, **10**(1–2), 24–27.
- Signorell, R. and Merkt, F. (1997) General symmetry selection rules for the photoionization of polyatomic molecules. *Molecular Physics*, **92**(5), 793–804.
- Simonius, M. (1978) Spontaneous symmetry breaking and blocking of metastable states. *Physical Review Letters*, **40**(15), 980–983.
- Snels, M., Horká-Zelenková, V., Hollenstein, H., and Quack, M. (2011) High-resolution FTIR and diode laser spectroscopy of supersonic jets, in *Handbook of High-resolution Spectroscopy*, Quack, M. and Merkt, F. (eds), John Wiley & Sons, Ltd., Chichester, UK.
- Snels, M. and Quack, M. (1991) High-resolution Fourier-transform infrared-spectroscopy of CHCl<sub>2</sub>F in supersonic jets analysis of  $\nu_3$ ,  $\nu_7$ , and  $\nu_8$ . *Journal of Chemical Physics*, **95**(9), 6355–6361.
- Snels, M., Sassi, M.P., and Quack, M. (1991) High-resolution Fourier-transform infrared-spectroscopy of the  $\nu_3$  (F<sub>2</sub>) fundamental of RuO<sub>4</sub>. *Molecular Physics*, **72**(1), 145–158.
- Soulard, P., Asselin, P., Cuisset, A., Moreno, J.R.A., Huet, T.R., Petitprez, D., Demaison, J., Freedman, T.B., Cao, X.L., Nafie, L.A. *et al.* (2006) Chlorofluoroiodomethane as a potential candidate for parity violation measurements. *Physical Chemistry Chemical Physics*, **8**(1), 79–92.
- Stein, S.E. and Rabinovitch, B.S. (1973) Accurate evaluation of internal energy level sums and densities including anharmonic

- oscillators and hindered rotors. *Journal of Chemical Physics*, **58**(6), 2438–2445.
- Stohner, J. and Quack, M. (2011) Conventions, symbols, quantities, units and constants for high-resolution molecular spectroscopy, in *Handbook of High-resolution Spectroscopy*, Quack, M. and Merkt, F. (eds), John Wiley & Sons, Ltd., Chichester, UK.
- Szabo-Nagy, A. and Keszthelyi, L. (1999) Demonstration of the parity-violating energy difference between enantiomers. Proceedings of the National Academy of Sciences of the United States of America, 96(8), 4252–4255.
- Tanaka, K. (2009) High-resolution spectroscopy of transient species with supersonic jet technique and UV photolysis, paper J2, in *Proceedings 21st Colloquium on High Resolution Molecular Spectroscopy, Castellamare di Stabia, Italy, 31.8.2009–4.9.2009*, Maddaloni, P., Rocco, A., CancioPastor, P., and DeNatale, P. (eds), Istituto Nazionale di Ottica Applicata, Consiglio Nazionale delle Ricerche (INOA-CNR), Pozzuoli, pp. 220–221.
- Tanaka, K., Toshimitsu, M., Harada, K., and Tanaka, T. (2004) Determination of the proton tunneling splitting of the vinyl radical in the ground state by millimeter-wave spectroscopy combined with supersonic jet expansion and ultraviolet photolysis. *Journal of Chemical Physics*, **120**(8), 3604–3618.
- Tikhonov, V.I. and Volkov, A.A. (2002) Separation of water into its ortho and para isomers. *Science*, **296**(5577), 2363.
- Tranter, G.E. (1985a) The effects of parity violation on molecular-structure. *Chemical Physics Letters*, **121**(4–5), 339–342.
- Tranter, G.E. (1985b) The parity violating energy differences between the enantiomers of alpha-amino-acids. *Molecular Physics*, **56**(4), 825–838.
- Tranter, G.E. (1985c) The parity-violating energy difference between enantiomeric reactions. *Chemical Physics Letters*, **115**(3), 286–290.
- Tranter, G.E. (1985d) Parity-Violating Energy Differences of Chiral Minerals and the origin of biomolecular homochirality. *Nature*, **318**(6042), 172–173.
- Tsigutkin, K., Dounas-Frazer, D., Family, A., Stalnaker, J.E., Yashchuk, V.V., and Budker, D. (2009) Observation of a large atomic parity violation effect in ytterbium. *Physical Review Letters*, 103(7), 071601-1-4.
- Ulenikov, O.N., Bekhtereva, E.S., Albert, S., Bauerecker, S., Hollenstein, H., and Quack, M. (2010) High resolution infrared spectroscopy and global vibrational analysis for the CH<sub>3</sub>D and CHD<sub>3</sub> isotopomers of methane. *Molecular Physics*, **108**, 1209–1240.
- Uy, D., Cordonnier, M., and Oka, T. (1997) Observation of orthopara H<sub>3</sub><sup>+</sup> selection rules in plasma chemistry. *Physical Review Letters*, **78**(20), 3844–3847.
- Vahtras, O., Agren, H., Jorgensen, P., Jensen, H.J.A., Helgaker, T., and Olsen, J. (1992) Spin-orbit-coupling constants in a multiconfiguration linear response approach. *Journal* of Chemical Physics, 96(3), 2118–2126.
- Veltman, M.J.G. (2000) Nobel lecture: from weak interactions to gravitation. *Reviews of Modern Physics*, **72**(2), 341–349.
- Veltman, M.J.G. (2003) Reconsideration of a question posed by Frank Yang at the 1973 Bonn conference, in *Symmetry*

- and Modern Physics: Yang Retirement Symposium, State University of New York, Stony Brook, 21–22 May 1999, Goldhaber, A., Shrock, R., Smith, J., Sterman, G., vanNieuwenhuizen, P., et al. (eds), World Scientific, Singapore, p. 95.
- Vester, F., Ulbricht, T.L.V., and Krauch, H. (1959) Optische Aktivität und die Paritätsverletzung im Beta-Zerfall. *Naturwissenschaften*, **46**(2), 68.
- Watson, J.K.G. (1965) Correlation of symmetry classifications of states of nonrigid molecules. *Canadian Journal of Physics*, **43**(11), 1996–2007.
- Watson, J.K.G. (2011) Indeterminacies of fitting parameters in molecular spectroscopy, in *Handbook of High-resolution Spectroscopy*, Quack, M. and Merkt, F. (eds), John Wiley & Sons, Ltd., Chichester, UK.
- Weber, A. (2011) High-resolution Raman spectroscopy of gases, in *Handbook of High-resolution Spectroscopy*, Quack, M. and Merkt, F. (eds), John Wiley & Sons, Ltd., Chichester, UK.
- Weinberg, S. (1967) A model of leptons. *Physical Review Letters*, **19**(21), 1264–1266.
- Wiesenfeld, L. (1988) Effect of atomic-number on parity-violating energy differences between enantiomers. *Molecular Physics*, **64**(4), 739–745.
- Wigner, E.P. (1932) Nachrichten der Akademie der Wissenschaften zu Göttingen, Mathematisch-Physikalische Klasse, 546.
- Wigner, E.P. (1959) Group Theory and its Application to the Quantum Mechanics of Atomic Spectra, Academic Press, New York.
- Wigner, E. and Witmer, E.E. (1928) Über die Struktur der zweiatomigen Molekelspektren nach der Quantenmechanik. *Zeitschrift für Physik A*, **51**(11), 859–886.
- Wilson, E.B. (1935) The statistical weights of the rotational levels of polyatomic molecules, including methane, ammonia, benzene, cyclopropane and ethylene. *Journal of Chemical Physics*, **3**(5), 276–285.
- Wilson, E.B., Decius, J.C., and Cross, P.C. (1955) Molecular Vibrations. The Theory of Infrared and Raman Vibrational Spectra, McGraw-Hill, New York.
- Woodward, R.B. and Hoffmann, R. (1970) *The Conservation of Orbital Symmetry*, Verlag Chemie GmbH Weinheim; Academic Press, New York.
- Wörner, H.J. and Corkum, P.B. (2011) Attosecond spectroscopy, in *Handbook of High-resolution Spectroscopy*, Quack, M. and Merkt, F. (eds), John Wiley & Sons, Ltd., Chichester, UK.
- Wörner, H.J. and Merkt, F. (2009) Jahn-Teller effects in molecular cations studied by photoelectron spectroscopy and group theory. Angewandte Chemie-International Edition, 48(35), 6404–6424.
- Wörner, H.J. and Merkt, F. (2011) Fundamentals of electronic spectroscopy, in *Handbook of High-resolution Spectroscopy*, Quack, M. and Merkt, F. (eds), John Wiley & Sons, Ltd., Chichester, UK.
- Wu, C.S., Ambler, E., Hayward, R.W., Hoppes, D.D., and Hudson, R.P. (1957) Experimental test of parity conservation in beta decay. *Physical Review*, **105**, 1413–1415.
- Yamagata, Y. (1966) A hypothesis for the asymmetric appearance of biomolecules on earth. *Journal of Theoretical Biology*, 11, 495–498.

- Zanasi, R. and Lazzeretti, P. (1998) On the stabilization of natural L-enantiomers of alpha-amino acids via parity-violating effects. *Chemical Physics Letters*, **286**(3–4), 240–242.
- Zare, R.N. (1988) Angular Momentum: Understanding Spatial Aspects in Chemistry and Physics, Wiley, New York.
- Zeldovich, B.Y., Saakyan, D.B., and Sobelman, I.I. (1977) Energy difference between right-hand and left-hand molecules, due to parity nonconservation in weak interactions of electrons with nuclei. *JETP Letters*, **25**(2), 94–97.
- Zimmermann, C. and Hänsch, T.W. (1993) Antiwasserstoff. *Physica Blatter*, **49**, 193–196.

#### **RELATED ARTICLES**

Albert, Albert, and Quack 2011: **High-resolution Fourier Transform Infrared Spectroscopy** 

Albert *et al.* 2011: **Fundamentals of Rotation–Vibration Spectra** 

Bauder 2011: Fundamentals of Rotational Spectroscopy Boudon *et al.* 2011: Spherical Top Theory and Molecular Spectra

Gallmann and Keller 2011: Femtosecond and Attosecond Light Sources and Techniques for Spectroscopy

Hippler *et al.* 2011: Mass and Isotope-selective Infrared Spectroscopy

Marquardt and Quack 2011: Global Analytical Potential Energy Surfaces for High-resolution Molecular Spectroscopy and Reaction Dynamics

Mastalerz and Reiher 2011: **Relativistic Electronic Structure Theory for Molecular Spectroscopy** 

Merkt and Quack 2011: Molecular Quantum Mechanics and Molecular Spectra, Molecular Symmetry, and Interaction of Matter with Radiation

Merkt et al. 2011: **High-resolution Photoelectron Spectroscopy** 

Oka 2011: Orders of Magnitude and Symmetry in Molecular Spectroscopy

Schnell 2011: **Group Theory for High-resolution Spectroscopy of Nonrigid Molecules** 

Snels *et al.* 2011: **High-resolution FTIR and Diode Laser Spectroscopy of Supersonic Jets** 

Stohner and Quack 2011: Conventions, Symbols, Quantities, Units and Constants for High-resolution Molecular Spectroscopy

Watson 2011: **Indeterminacies of Fitting Parameters in Molecular Spectroscopy** 

Weber 2011: **High-resolution Raman Spectroscopy of Gases** 

Wörner and Corkum 2011: Attosecond Spectroscopy

Wörner and Merkt 2011: **Fundamentals of Electronic Spectroscopy**